

Agreement No. CE 30/2018 (EP) Environmental Team for Kai Tak Sports Park – Design and Construction

Monthly EM&A Report for January 2024

February 2024

Culture, Sports and Tourism Bureau 1/F, Block A, Kai Tak Sports Park Site Office, Muk Tai Street, Kai Tak, Kowloon

Agreement No. CE 30/2018 (EP) Environmental Team for Kai Tak Sports Park – Design and Construction

Monthly EM&A Report for January 2024

February 2024





Environmental Permit No. EP-544/2017

Kai Tak Sports Park - Investigation

Independent Environmental Checker Verification

Reference Document/PlanDocument/Plan to be-Certified/ Verified:Monthly EM&A Report No. 58 (January 2024)Date of Report:9 February 2024Date received by IEC:9 February 2024

Reference EP Condition

Environmental Permit Condition:

3.4

Three hard copies and one electronic copy of the monthly EM&A Report shall be submitted to the Director within 10 working days after the end of each reporting month. The monthly EM&A Reports shall include a summary of all non-compliance with the recommendations in the approved EIA Report (Register No. AEIAR-204/2017) or this Permit. The submissions shall be certified by the ET Leader and verified by the IEC as complying with the requirements as set out in the EM&A Manual before submission to the Director. Additional copies of submission shall be provided upon request by the Director.

IEC Verification

I hereby verify that the above referenced document/plan complies with the above referenced condition of EP-544/2017.

Mondy 20.

Ms Mandy To Independent Environmental Checker

Date:

14 February 2024

Our ref: 0500384_IEC Verification Cert_KTSP_Monthly EM&A Rpt No.58.docx





Environmental Permit No. EP- 544/2017

Kai Tak Sports Park – Investigation

Environmental Team Leader Certification

Reference Document / Plan

Document/ Plan to be Certified:	Monthly EM&A Report for January 2024
Date of Report:	9 February 2024
Date received by ETL:	9 February 2024

Reference EP Condition

Environmental Permit Condition:

3.4

Three hard copies and one electronic copy of the monthly EM&A Report shall be submitted to the Director within 10 working days after the end of each reporting month. The monthly EM&A Reports shall include a summary of all non-compliance with the recommendations in the approved EIA Report (Register No. AEIAR–204/2017) or this Permit. The submissions shall be certified by the ET Leader and verified by the IEC as complying with the requirements as set out in the EM&A Manual before submission to the Director. Additional copies of submission shall be provided upon request by the Director.

ETL Certification

I hereby certify that the above reference document complies with the above referenced condition of EP-544/2017.

Sung Chan

Mr Sunny Chan Environmental Team Leader

Date: 14 February 2024

Contents

Exe	cutive	e summary	1
1	Intro	oduction	5
	1.1	Background	5
	1.2	Project Organisation	6
	1.3	Works Area and Construction Programme	6
	1.4	Construction Works undertaken during the Reporting Period	7
2	Air (Quality Monitoring	8
	2.1	Introduction	8
	2.2	Monitoring Parameters, Frequency and Duration	8
	2.3	Monitoring Locations	8
	2.4	Monitoring Action and Limit Levels	9
	2.5	Monitoring Schedule for the Reporting Period	9
	2.6	Monitoring Equipment	9
	2.7	Monitoring Methodology	10
	2.8	Monitoring Results	10
	2.9	Wind Data	11
3	Nois	se Monitoring	12
	3.1	Introduction	12
	3.2	Monitoring Parameters, Frequency and Duration	12
	3.3	Monitoring Locations	12
	3.4	Action and Limit Levels	13
	3.5	Monitoring Schedule for the Reporting Period	13
	3.6	Monitoring Equipment	13
	3.7	Monitoring Methodology	14
	3.8	Monitoring Results	15
4	Env	ironmental Site and Audit	16
	4.1	Site Inspection	16
	4.2	Advice on the Solid and Liquid Waste Management Status	18
	4.3	Environmental Licenses and Permits	18
	4.4	Implementation Status of Environmental Mitigation Measures	18
	4.5	Summary of Exceedance of the Environmental Quality Performance Limit	19
	4.6	Summary of Complaints, Notification of Summons and Successful Prosecution	19
5	Futu	ire Key Issues	21
	5.1	Construction Programme for the Coming Months	21

<u>^</u>		le construction de la construction
6	Lonc	lusions
<u> </u>	00110	

6.1 Conclusions

Figures

Figure 2.1: Location of Air Quality Monitoring Stations

Figure 3.1: Location of Noise Monitoring Stations

Appendices

Appendix A.	Project Organization for Environmental Works
Appendix B.	Location of Works Areas
Appendix C.	Construction Programme
Appendix D.	Event and Action Plan
Appendix E.	Environmental Site Inspection and Monitoring Schedule
Appendix F.	Calibration Certificates
Appendix G.	Monitoring Data and Graphical Plots (Air Quality and Noise)
Appendix H.	Wind Data
Appendix I.	Waste Flow Table
Appendix J.	Environmental Licences and Permits
Appendix K.	Environmental Mitigation Measures Implementation Status
Appendix L.	Statistics on Environmental Complaints, Notification of Summons and
	Successful Prosecutions
Appendix M.	Complaint Investigation Report

Tables

Table 1.1: Contact Information of Key Personnel	6
Table 2.1: Air Quality Monitoring Parameters, Frequency and Duration	8
Table 2.2: Construction Dust Monitoring Locations	8
Table 2.3: Temporary Construction Dust Monitoring Location	9
Table 2.4: Action and Limit Levels for 1-hour TSP	9
Table 2.5: 1-hour TSP Monitoring Equipment	9
Table 2.6: Summary of 1-hour TSP Monitoring Results During the Reporting Period	10
Table 3.1: Noise Monitoring Parameters, Frequency and Duration	12
Table 3.2: Construction Noise Monitoring Locations	12
Table 3.3: Temporary Construction Noise Monitoring Location	13
Table 3.4: Action and Limit Level for Construction Noise	13
Table 3.5: Noise Monitoring Equipment	14
Table 3.6: Summary of Construction Noise Monitoring Results During the Reporting Period	15
Table 4.1: Summary of Site Inspections and Recommendations	17

Table 4.2: Summary of Complaints in the Reporting Month	19
Table 5.1: Construction Activities for the Next Reporting Period	21
Table D.1: Event and Action Plan for Construction Air Quality (Action Level)	

 Table D.1: Event and Action Plan for Construction Air Quality (Action Level)

 Table D.2: Event and Action Plan for Construction Air Quality (Limit Level)

Table D.3: Event and Action Plan for Construction Noise

 Table E.1: Site Inspection and Monitoring Schedule for January 2024

Table E.2: Tentative Site Inspection and Monitoring Schedule for February 2024

Table J.1: Summary of Environmental Licences and Permits Status (KTSP)

Table J.2: Summary of Environmental Licences and Permits Status (H/O Development)

Table L.1: Statistics on Environmental Complaints, Notifications of Summons and Successful Prosecutions

Executive summary

The Project – hereby meaning the Designated Project (Items O.6 and O.7 Part I, Schedule 2 of the Environmental Impact Assessment Ordinance (EIAO)), comprising the "Kai Tak Sports Park" (KTSP) project and the Hotel and Office (H/O) Development of NKIL 6607 adjoining the KTSP – is located in the Kai Tak Development (KTD) area in Kowloon.

An EIA Report for the Project (Register No. AEIAR-204/2017) was approved by the Environmental Protection Department (EPD) on 6 January 2017. The current Environmental Permit (EP) for the Project, namely No. EP-544/2017, was issued on 8 September 2017. These documents are available through the EIA Ordinance Register. The Project construction works commenced on 8 April 2019.

In February 2019, Mott MacDonald Hong Kong Limited was appointed by the Home Affairs Bureau (HAB), as the Environmental Team (ET) to implement the Environmental Monitoring & Audit (EM&A) programme for the construction phase and first year of operation of the Project in accordance with the approved EM&A Manual.

In July 2022, Home Affairs Bureau (HAB) has been reorganized as Culture, Sports and Tourism Bureau (CSTB).

This is the 58th Monthly EM&A Report for the construction phase of the Project which summaries findings of the EM&A programme during the reporting period from 1 to 31 January 2024.

Key Construction Works in the Reporting Period

A summary of construction activities undertaken during the reporting period is presented below:

KTSP

- Mobilization and lifting;
- Concreting;
- Excavation; and

• Landscape work.

- **H/O Development**
- Excavation;
- Concreting; and
- Landscape work.

Environmental Monitoring and Audit Progress

The monthly EM&A programme was undertaken by ET in accordance with the approved EM&A Manual. A summary of the monitoring activities during the reporting period is presented below:

Activity	Monitoring Locations	Date
Air Quality Monitoring (1-hour TSP)	AMS1-T, AMS2, AMS4	3, 9, 15, 19, 25, 31 Jan 2024
Noise Monitoring (L _{eq (30 min)})	NMS1-T, NMS2, NMS4	3, 9, 15, 25, 31 Jan 2024
Weekly environmental site inspections	-	3, 10, 17, 23, 31 Jan 2024
Landscape and visual site inspections	-	10, 23 Jan 2024

*Note:

During the reporting period, monitoring station, Hong Kong Society for the Blind Workshop (AMS1 and NMS1), was no longer open for impact monitoring from 1 September 2022, due to relocation of the Hong Kong Society for the Blind Workshop.

Agriculture, Fisheries and Conservation Department Kowloon Animal Management Centre (AMS1-T and NMS1-T) were proposed to conduct dust and noise impact monitoring during the reporting period. Details of temporary alternative monitoring locations are presented in Temporary Alternative Proposal for Monitoring Station as proposed by ET and agreed by IEC dated 6 January 2021. The details of temporary monitoring station are described in Section 2 and Section 3 respectively.

Breaches of Action and Limit Levels

Air Quality

There was no breach of Action or Limit Levels for air quality (1-hr TSP) during the reporting month.

Noise

One noise-related complaint was received during the reporting month. One Action Level exceedance for noise was triggered during the reporting month.

No Limit Levels exceedance for noise levels was recorded during the reporting month.

Complaint Log

There was one complaint in relation to the environmental impact received during the reporting month.

Date of Date of **Description of** Recommendatio Close-Out Date / Notification Complaint Complaint ns / Actions Status from EPD 2 Jan 2024 29 Dec 2023 18 Jan 2024 - Complaint of 1. All noise nuisance subcontractors from the had been Construction site reminded to of The Kai Tak switch off all Sports Park at powered Kai Tak mechanical

Summary of Complaints in the Reporting Month

Date of Notification from EPD	Date of Complaint	Description of Complaint	Recommendatio ns / Actions	Close-Out Date / Status
		Development Area, Kowloon - Please ensure the work fulfill the relevant environmental legislations and their subsidiary regulations.	equipment every day after finish working during subcontractor meetings. 2. A memo to subcontractors has been issued with the latest Construction Noise Permit requirement. 3. Technician night shift team conduct patrol at the site area every day to ensure all unnecessary construction equipment are off. 4. Implementation of construction noise mitigation measures recommended in EIA's Environmental Mitigation Implementation Schedule.	

Notifications of Summons and Successful Prosecutions

There were no notifications of summons or prosecutions received during this reporting period.

Reporting Changes

There was no reporting change during the reporting period.

Future Key Issues

The future key issues to be undertaken in the upcoming month are:

KTSP

- Mobilization and lifting;
- Concreting;
- Excavation; and
- Landscape work.

H/O Development

- Excavation;
- · Concreting; and
- Landscape work.

1 Introduction

1.1 Background

The Project – hereby meaning the Designated Project (Items O.6 and O.7 Part I, Schedule 2 of the Environmental Impact Assessment Ordinance (EIAO)), comprising the "Kai Tak Sports Park" (KTSP) project and the Hotel and Office (H/O) Development of NKIL 6607 adjoining the KTSP – is located in the Kai Tak Development (KTD) area in Kowloon.

The key construction works of the Project include:

(i) KTSP project

- a. a multi-purpose Main Stadium with a spectator capacity of around 50,000;
- b. a Public Sports Ground, with a spectator capacity of around 5,000;
- c. an Indoor Sports Centre with a multi-purpose main arena with a seating capacity of up to 10,000 and an ancillary sports hall with a seating capacity of 500;
- retail and dining outlets with a gross floor area (GFA) of about 57,000 square metres (m²), a bowling centre with 40 lanes and a health and wellness centre with about 2,500 m² GFA;
- e. more than 8 hectares of public open space including landscaped deck structures across Shing Kai Road, passive amenities and park features, outdoor ball courts; and
- f. ancillary facilities such as car parks, toilets, changing rooms, etc.

(ii) H/O Development

- g. an office development;
- h. a 300-room hotel with a GFA of about 16,000 m²; and
- i. ancillary facilities such as retails, car parks, etc.

In February 2019, Mott MacDonald Hong Kong Limited (MMHK) was commissioned by the Home Affairs Bureau (HAB) under Agreement No. CE 30/2018 (EP) to undertake the Environmental Team (ET) services for carrying out the Environmental Monitoring & Audit (EM&A) programme during the construction phase and first year of operation of the Project in accordance with the approved Environmental Impact Assessment (EIA) Report (Register No.: AEIAR-204/2017), EM&A Manual (including any subsequent amendments) and EP (including any subsequent variations of it and/or any further environmental permit issued under the EIAO). The current EP (No. EP-544/2017) was issued by EPD on 8 September 2017.

In July 2022, Home Affairs Bureau (HAB) has been reorganized as Culture, Sports and Tourism Bureau (CSTB).

This is the 58th Monthly EM&A Report summarising the key findings of the construction phase EM&A programme from 1 to 31 January 2024 (the "reporting period") and is submitted to fulfil Condition 3.4 of the EP.

1.2 **Project Organisation**

The organisation chart and lines of communication with respect to the on-site environmental management structure of the key personnel are shown in <u>Appendix A</u>. The key personnel contact names and numbers are summarized in **Table 1.1**.

Table 1.1: 0	Contact	Information	of Key	/ Personnel
--------------	---------	-------------	--------	-------------

Party	Position	Name	Telephone	Fax
Project Proponent (Culture, Sports and Tourism Bureau)	Project Director (Sports Park)	Edwin Wong	3586 3403	3586 0591
Supervising Officer's Representative (Home Affairs Bureau)	Senior Engineer	Keith Man	3586 3149	3586 0591
Environmental Team	Environmental Team Leader	Sunny Chan	2828 5962	2827 1823
(Mott MacDonald Hong Kong Limited)	Deputy Environmental Team Leader	Ken Wong	2828 5757	2827 1823
Independent Environmental Checker (ERM Hong Kong Limited)	Independent Environmental Checker	Mandy To	2271 3000	3015 8052
Contracted Party (Kai Tak Sports Park Limited)	Assistant Contract Manager	Eric Chung	3552 5003	2845 9295
	Environmental Officer	Gary Yim	3552 5013	3552 5099
Hotel and Office De	velopment			
Project Manager (Sanon Limited)	Senior Group Project Director	David Lee	2910 8368	2815 9949
	Project Manager	William Chan	2910 8363	2815 9949
Project Architect (P&T Architects & Engineers Limited)	Project Architect	Patrick Chan	2832 7205	-
Contractor (Hip Hing Construction Co., Ltd.	Project Manager	Michael Wong	9671 9952	-
24-hour Community Liaison Hotline	-	-	5587 6112	-

1.3 Works Area and Construction Programme

The construction works commenced on 8 April 2019. The works area of the Project is shown in **Appendix B**. The Construction Works Programme of the Project is provided in **Appendix C**.

1.4 Construction Works undertaken during the Reporting Period

A summary of construction activities undertaken during this reporting period is presented below:

KTSP

- Mobilization and lifting;
- Concreting;
- Excavation; and
- Landscape work.

H/O Development

- Excavation;
- Concreting; and
- Landscape work.

2 Air Quality Monitoring

2.1 Introduction

In accordance with the EM&A Manual of the Project, baseline 1-hour Total Suspended Particulates (TSP) levels at air quality monitoring stations AMS1 and AMS2 were established. Impact 1-hour TSP monitoring was conducted for at least three times every 6 days.

2.2 Monitoring Parameters, Frequency and Duration

Table 2.1 summarises the monitoring parameters, frequency and duration of impact air quality monitoring.

Table 2.1: Air Quality Monitoring Parameters, Frequency and Duration

Parameter	Frequency and Duration
1-hour TSP	3 times every six-days

2.3 Monitoring Locations

According to the EM&A Manual, a total of five air quality monitoring stations are identified for impact monitoring. Of these, two air sensitive receivers (AMS3 and AMS5) are planned residential use and were not available for baseline monitoring; the same two are also currently not available for impact monitoring.

Table 2.2 describes the impact air quality monitoring stations and **Figure 2.1** shows their locations.

Table 2.2: Construction Dust Monitoring Locations

Monitoring Station	Location	Status
AMS1	Hong Kong Society for the Blind Workshop, Roof Floor	Existing Air Sensitive Receiver (not accessible from 1 September 2022)
AMS2	Sky Tower, Podium of Tower 7	Existing Air Sensitive Receiver
AMS4	Retail Building in front of The Henley, Rooftop	Existing Air Sensitive Receiver
AMS3	Kai Tak Area 2B Site 4 (2B4) (residential use)	Planned Air Sensitive Receiver
AMS5	Kai Tak Area 1L Site 3 (1L3) (residential use)	Planned Air Sensitive Receiver

During the reporting period, monitoring locations AMS2 and AMS4 were set up at the proposed locations for impact monitoring.

Permission on setting up and carrying out impact monitoring works at AMS3 and AMS5 will be sought once each respective development is completed and occupied.

During the reporting period, monitoring station AMS1 was no longer open for impact monitoring from 1 September 2022, due to relocation of the Hong Kong Society for the Blind Workshop.

Temporary air quality monitoring station, AMS1-T, was used to conduct dust monitoring during the reporting period. Details of temporary alternative monitoring location was presented in Temporary Alternative Proposal for Monitoring Station as proposed by ET and agreed by IEC

dated 6 January 2021. The details of temporary monitoring station are described in **Table 2.3** and the location of temporary monitoring station is shown in **Figure 2.1**.

Table 2.3: Temporary Construction Dust Monitoring Location

Monitoring Station	Location	Status
AMS1-T	Agriculture, Fisheries and Conservation Department Kowloon Animal Management Centre, 102 Sung Wong Toi Road	Existing Air Sensitive Receiver

2.4 Monitoring Action and Limit Levels

The Action and Limit Levels for 1-hr TSP are provided in Table 2.4.

Table 2.4: Action and Limit Levels for 1-hour TSP

Monitoring Station	Action Level, µg/m ³	Limit Level, µg/m ³
AMS1 – Hong Kong Society for the Blind Workshop, Roof Floor	283	500
AMS2 – Sky Tower, Podium of Tower 7	280	500
AMS3 - Kai Tak Area 2B Site 4 (2B4) (residential use)	287*	500
AMS4 - Kai Tak Area 1K Site 3 (1K3) (residential use)	287*	500
AMS5 - Kai Tak Area 1L Site 3 (1L3) (residential use)	287*	500

*Remarks: the Action Level for AMS3, AMS4 and AMS5 were derived from an alternative monitoring station AMS3-4-5 during the baseline monitoring.

The event and action plan is provided in Appendix D.

If exceedance(s) at these stations is/are recorded by the ET of the Project, it will carry out an investigation and findings will be reported in the monthly EM&A Report.

2.5 Monitoring Schedule for the Reporting Period

The schedule for air quality monitoring at AMS1-T, AMS2 and AMS4 in the reporting period is presented in **Appendix E**.

2.6 Monitoring Equipment

Portable direct reading dust meters were used to carry out the 1-hour TSP monitoring. The brand(s) and model(s) of the equipment used for air quality monitoring stations AMS1-T, AMS2 and AMS4 under this Project are given in **Table 2.5**.

Table 2.5: 1-hour TSP Monitoring Equipment

Equipment	Brand	Model No.
Portable direct reading dust meter	Sibata Digital Dust Monitor	LD-3B (S/N: 235786, 326285, 456668)

2.7 Monitoring Methodology

Field Monitoring

The measuring procedures of the 1-hour TSP dust meter are in accordance with the Manufacturer's Instruction Manual as follows:

- Turn the power on.
- Close the air collecting opening cover.
- Push the "TIME SETTING" switch to [BG].
- Push "START/STOP" switch to perform background measurement for 6 seconds.
- Turn the knob at SENSI ADJ position to insert the light scattering plate.
- Leave the equipment for 1 minute upon "SPAN CHECK" is indicated in the display.
- Push "START/STOP" switch to perform automatic sensitivity adjustment. This measurement takes 1 minute.
- Pull out the knob and return it to MEASURE position.
- Setting time period of 1 hour for the 1-hour TSP measurement.
- Push "START/STOP" to start the 1-hour TSP measurement.
- Regular checking of the time period setting to ensure monitoring time of 1 hour.

Maintenance and Calibration

- The 1-hour dust meter would be checked at 3-month intervals and calibrated at 1-year intervals throughout all stages of the air quality monitoring.
- Calibration records for direct dust meters are given in Appendix F.

2.8 Monitoring Results

The monitoring results for 1-hour TSP at AMS1-T, AMS2 and AMS4 are summarized in **Table 2.6**. Detailed impact air quality monitoring results are presented in <u>Appendix G</u>.

Table 2.6: Summary of 1-hour TSP Monitoring Results During the Reporting Period

Monitoring Station	Average, μg/m³	Min, µg/m³	Max, µg/m³	Action Level, μg/m³	Limit Level, µg/m³
AMS1-T	56	29	80	283	500
AMS2	50	24	75	280	500
AMS4	47	25	72	287	500

There was no Action and Limit Level exceedance of 1-hr TSP level recorded at station AMS1-T, AMS2 and AMS4 by the ET during the reporting period.

2.9 Wind Data

Wind data at Kai Tak automatic weather station collected from the Hong Kong Observatory (HKO) were used for the air quality monitoring and they are shown in <u>Appendix H</u>. It is considered that the wind data obtained at the existing Kai Tak wind station are representative of the Project area and could be used for undertaking the construction phase baseline and impact air quality monitoring programme for the Project.

The proposed use of the existing wind data from Kai Tak automatic weather station collected from HKO for wind data collection instead of setting up wind monitoring equipment near the monitoring stations was proposed by ET and agreed by IEC in accordance with the requirements as stated in Section 3.4.7 of the EM&A Manual of the Project.

3 Noise Monitoring

3.1 Introduction

In accordance with the EM&A Manual, impact noise monitoring was conducted at least once per week for each noise monitoring location during the construction phase of the Project.

3.2 Monitoring Parameters, Frequency and Duration

Table 3.1 summarises the monitoring parameters, frequency and duration of impact noise monitoring.

Table 3.1: Noise Monitoring Parameters, Frequency and Duration

Parameter	Frequency and Duration	
30-minutes measurement at each monitoring station between 0700 and 1900 on normal weekdays (Monday to Saturday). L_{eq} , L_{10} and L_{90} would be recorded.	At least once per week	

3.3 Monitoring Locations

According to the approved EM&A Manual, a total of seven noise monitoring stations were identified for the impact monitoring locations. Of these, four noise sensitive receivers are planned residential use (NMS1A, NMS2A, NMS3 and NMS5). **Table 3.2** describes the details of the monitoring stations and **Figure 3.1** shows the locations of noise monitoring stations.

Table 3.2: Construction Noise Monitoring Locations

Monitoring Station	Location Description	Status
NMS1	Hong Kong Society for the Blind	Existing Noise Sensitive
	Workshop, Roof Floor	Receiver
		(not accessible from 1 September 2022)
NMS2	Sky Tower, Podium of Tower 7	Existing Noise Sensitive
	•	Receiver
NMS4	Retail Building in front of The Henley, Rooftop	Existing Noise Sensitive Receiver
NMS1A	Sung Wong Toi Road Public	Planned Noise Sensitive
	Housing Site	Receiver
NMS2A	Sung Wong Toi Road CDA Site	Planned Noise Sensitive
	(mixed use)	Receiver
NMS3	Kai Tak Area 2B Site 4 (2B4)	Planned Noise Sensitive
	(residential use)	Receiver
NMS5	Kai Tak Area 1L Site 3 (1L3)	Planned Noise Sensitive
	(residential use)	Receiver

During the reporting period, monitoring locations NMS2 and NMS4 were set up at the proposed locations for impact monitoring.

Since NMS1A & NMS2A are planned (i.e. not existing) noise sensitive receivers, noise monitoring should be carried out initially at NMS1 and NMS2 respectively before the population intake of the planned developments. Once the planned developments are completed and occupied, NMS1A shall replace NMS1, while NMS2A shall replace NMS2. It is proposed that

the baseline noise level and Limit Level at NMS1A and NMS2A will be the same as those derived from the baseline monitoring data recorded at NMS1 and NMS2 respectively.

Permission on setting up and carrying out impact monitoring works at NMS3 and NMS5 will be sought once each respective development is completed and occupied.

During the reporting period, monitoring station NMS1 was no longer open for impact monitoring from 1 September 2022, due to relocation of the Hong Kong Society for the Blind Workshop. Temporary noise monitoring station, NMS1-T, was used to conduct noise monitoring during the reporting period. Details of temporary alternative monitoring locations are presented in Temporary Alternative Proposal for Monitoring Station as proposed by ET and agreed by IEC dated 6 January 2021. The details of temporary monitoring station are described in **Table 3.3** and the location of noise monitoring station is shown in **Figure 3.1**

Table 3.3: Temporary Construction Noise Monitoring Location

Monitoring Station	Location Description	Status	Type of Measurement
NMS1-T	Agriculture, Fisheries and Conservation Department Kowloon Animal Management Centre, 102 Sung Wong Toi Road	Exiting Noise Sensitive Receiver	Façade

3.4 Action and Limit Levels

The Action and Limit Levels for construction noise are defined in Table 3.4.

Monitoring Station	Time Period	Action Level	Limit Level
NMS1-T			
NMS2	0700 – 1900 hours on normal weekdays	When one documented complaint is received	75 dB(A)
NMS4	normal weekdays	complaint is received	

Table 3.4: Action and Limit Level for Construction Noise

The event and action plan is provided in Appendix D.

If exceedance(s) at these stations is/are recorded by the ET of the Project, it will carry out an investigation and findings will be reported in the monthly EM&A Report.

3.5 Monitoring Schedule for the Reporting Period

The schedule for noise monitoring in the reporting period is presented in Appendix E.

3.6 Monitoring Equipment

Noise monitoring was performed using sound level meters at each designed monitoring station. The sound level meters deployed comply with the International Electrotechnical Commission Publications (IEC) 651:1979 (Type 1) and 804:1985 (Type 1) specifications. Acoustic calibrator was deployed to check the sound level meters at a known sound pressure level. Brand and model of the equipment used for noise monitoring under this Project is given in **Table 3.5**

Table 3.5: Noise Monitoring Equipment

Equipment	Brand	Model No.
Integrated Sound Level Meter	Rion	NL-52 (S/N 00131627)
Acoustic Calibrator	LARSON DAVIS	CAL200 (S/N 10227, 11333)

3.7 Monitoring Methodology

- Façade and Free Field measurements were made at the monitoring locations.
- For Façade measurement, the microphone head of the sound level meter was positioned 1m exterior of the noise sensitive façade and lowered sufficiently so that the building's external wall acts as a reflecting surface.
- For free field, the microphone of the Sound Level Meter was set at least 1.2 m above the ground.
- A correction of +3dB(A) was made for free field measurement.
- The battery condition was checked to ensure the correct functioning of the meter.
- Parameters such as frequency weighting, the time weighting and the measurement time were set as follows:
 - frequency weighting: A
 - time weighting: Fast
 - time measurement: 30-minute intervals (between 0700-1900 on normal weekdays)
- Prior to and after each noise measurement, the meter was calibrated using a Calibrator for 94 dB at 1 kHz. If the difference in the calibration level before and after measurement was more than 1 dB, the measurement would be considered invalid and repeated after the recalibration or repair of the equipment.
- During the monitoring period, the L_{eq}, L₁₀ and L₉₀ were recorded. In addition, any site observations and noise sources were recorded on a standard record sheet.
- Noise measurements were not made in presence of fog, rain, wind with a steady speed exceeding 5m/s or wind with gusts exceeding 10m/s.

Maintenance and Calibration

- The microphone head of the sound level meter and calibrator is cleaned with soft cloth at quarterly intervals.
- The sound level meter and calibrator are sent to the supplier or HOKLAS laboratory to check and calibrate at yearly intervals.
- Calibration records are shown in Appendix F.

3.8 Monitoring Results

The monitoring results for construction noise are summarized in **Table 3.6**. Detailed impact noise monitoring results and relevant graphical plots are presented in <u>Appendix G</u>.

Table 3.6: Summary of Construction Noise Monitoring Results During the ReportingPeriod

	I	Measured Noise Le	vel L _{eq (30 mins)} , dB(A	4)
Monitoring Station	Average	Min	Max	Limit Level
NMS1-T	71	70	72	75
NMS2	70	69	70	75
NMS4	65	63	66	75

No noise exceedances were recorded at stations NMS1-T, NMS2 and NMS4 by ET during the reporting period.

4 Environmental Site and Audit

4.1 Site Inspection

Site inspections were carried out by ET on a weekly basis to monitor the implementation of proper environmental pollution control mitigation measures for the Project. Key observations were recorded in the site inspection checklist and passed to the Contracted Party together with the appropriate recommended mitigation measures where necessary. During the reporting period, site inspections were carried out on 3, 10, 17, 23 and 31 January 2024. Joint IEC site inspections were carried out on 10 and 23 January 2024.

Bi-weekly landscape and visual site audit was carried out on 10 and 23 January 2024. The landscape and visual audit have been audited by Registered Landscape Architect (RLA). No major observations of landscape and visual impact were identified. The result findings were summarised in **Appendix K**.

Key observations during the site inspections are described in Table 4.1.

Inspection Date	Key Observations	Recommendations / Actions	Close-Out Date / Status
Kai Tak Sports Park			
3 Jan 2024	Accumulation of general refuse was observed at northern site.	The contractor was reminded to clear the general refuse regularly.	10 Jan 2024
10 Jan 2024	Chemical container without drip tray was observed at southern site.	The contractor was reminded to provide drip tray for the chemical container.	17 Jan 2024
10 Jan 2024	Dust emission with breaking work was observed at southern site.	The contractor was reminded to provide water spraying during breaking work.	17 Jan 2024
10 Jan 2024	Accumulation of general refuse was observed at southern site.	The contractor was reminded to clear the general refuse regularly.	17 Jan 2024
17 Jan 2024	Accumulation of general refuse on floor was observed at northern site.	The contractor was reminded to dispose of the general refuse properly.	23 Jan 2024
17 Jan 2024	Dust emission on dry haul road was observed at northern site.	The contractor was reminded to provide regular water spraying on haul road to maintain wet surface.	23 Jan 2024
23 Jan 2024	A forklift without NRMM label was observed at northern site.	The contractor was reminded to display NRMM label on the forklift.	31 Jan 2024
23 Jan 2024	Chemical containers without drip tray were observed at southern site.	The contractor was reminded to provide drip tray for the chemical containers.	31 Jan 2024
31 Jan 2024	Accumulation of general refuse on ground at northern site was observed.	The contractor was reminded to dispose of the general refuse properly.	7 Feb 2024
31 Jan 2024	A lifting platform with faded colour NRMM label was observed at northern site.	The contractor was reminded to display new NRMM label for the lifting platform.	7 Feb 2024

Table 4.1: Summary of Site Inspections and Recommendations

Inspection Date	Key Observations	Recommendations / Actions	Close-Out Date / Status
Hotel and Office Development			
3 Jan 2024	Nil	N/A	N/A
10 Jan 2024	Nil	N/A	N/A
17 Jan 2024	Nil	N/A	N/A
23 Jan 2024	Accumulation of general refuse on floor was observed.	The contractor was reminded to dispose of the general refuse properly.	31 Jan 2024
31 Jan 2024	Nil	N/A	N/A

4.2 Advice on the Solid and Liquid Waste Management Status

KTSP

The Contracted Party was registered as a chemical waste producer for the Project. Construction and demolition (C&D) material sorting was carried out on site. Sufficient numbers of receptacles were provided for general refuse collection and sorting. Excavated inert C&D materials were reused to minimise the disposal of C&D waste to public fill.

The Contracted Party was reminded to maintain on site waste sorting and recording system and maximize reuse / recycling of C&D wastes, whenever these are generated.

H/O Development

Construction and demolition (C&D) material sorting was carried out on site. Sufficient numbers of receptacles were provided for general refuse collection and sorting. Excavated inert C&D materials were designated for on temporary site storage and collected for the disposal to public fill.

The Contractor was reminded to maintain on site waste sorting and maximize reuse / recycling of C&D wastes, whenever these are generated.

The monthly summary of waste flow table is detailed in Appendix I.

4.3 Environmental Licenses and Permits

The valid environmental licenses and permits for the Project during the reporting period are summarized in **Appendix J**.

4.4 Implementation Status of Environmental Mitigation Measures

In response to the site audit findings, the Contracted Party carried out corrective actions.

A summary of the environmental mitigation measures implementation status is presented in **Appendix K**. Most of the necessary mitigation measures were implemented properly.

4.5 Summary of Exceedance of the Environmental Quality Performance Limit

Air Quality

No Action and Limit Level exceedances of 1-hour TSP level was recorded at AMS1-T, AMS2 and AMS4 during the reporting period.

Noise

One noise-related complaint was received during the reporting month. One Action Level exceedance for noise was triggered during the reporting month.

No exceedance of Limit Level of noise at NMS1-T, NMS2 and NMS4 was recorded during the reporting month.

4.6 Summary of Complaints, Notification of Summons and Successful Prosecution

Complaints

There was one complaint received in relation to the environmental impact during the reporting month.

Date of Notification from EPD	Date of Complaint	Description of Complaint	Recommendatio ns / Actions	Close-Out Date / Status
2 Jan 2024	29 Dec 2023	- Complaint of noise nuisance from the Construction site of The Kai Tak Sports Park at Kai Tak Development Area, Kowloon - Please ensure the work fulfill the relevant environmental legislations and their subsidiary regulations.	 All subcontractors had been reminded to switch off all powered mechanical equipment every day after finish working during subcontractor meetings. A memo to subcontractors has been issued with the latest Construction Noise Permit requirement. Technician night shift team conduct patrol at the site area every day to ensure all unnecessary construction equipment are off. Implementation of construction 	18 Jan 2024

Table 4.2: Summary of Complaints in the Reporting Month

Date of Notification from EPD	Date of Complaint	Description of Complaint	Recommendatio ns / Actions	Close-Out Date / Status
			noise mitigation measures recommended in EIA's Environmental Mitigation	
			Implementation Schedule.	

Notification of Summons and Successful Prosecution

No notification of summons or prosecutions was received during the reporting period.

Statistics on notifications of summons and successful prosecutions are summarized in **Appendix L**.

5 Future Key Issues

5.1 Construction Programme for the Coming Months

As informed by the Contracted Party, the major construction activities for the next reporting period (February 2024) are summarized in **Table 5.1**.

Site Area	Description of Activities		
 Kai Tak Sports Park 	 Mobilization and lifting; Concreting; Excavation; Landscape work 		
Hotel and Office Development	 Excavation; Concreting; and Landscape Work. 		

The tentative schedule for weekly site inspection and monitoring for air quality and noise for the next reporting period is provided in **<u>Appendix E</u>**.

6 Conclusions

6.1 Conclusions

General

The construction works for the Project commenced on 8 April 2019.

The ET of the Project has implemented the air quality and noise environmental impact monitoring under the construction phase EM&A programme during the reporting period.

Breaches of Action and Limit Levels

Air Quality

No Action or Limit Level exceedances of 1-hour TSP level was recorded during the reporting period.

Noise

One noise-related complaint was recorded during the reporting month. One Action Level exceedance for noise was triggered during the reporting month.

No Limit Level exceedances of noise level was recorded during the reporting period.

Environmental Site Inspections

Environmental site inspections were carried out five times during the reporting period. Recommendations on remedial actions were given to the Contracted Party for the deficiencies identified during the site inspections.

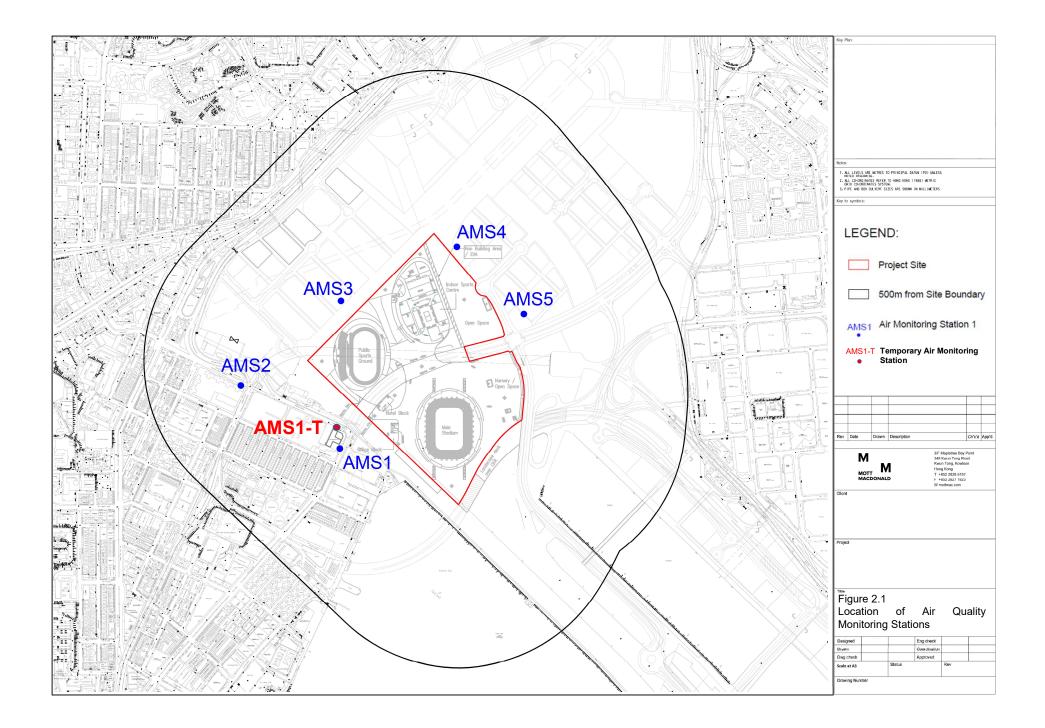
Complaints

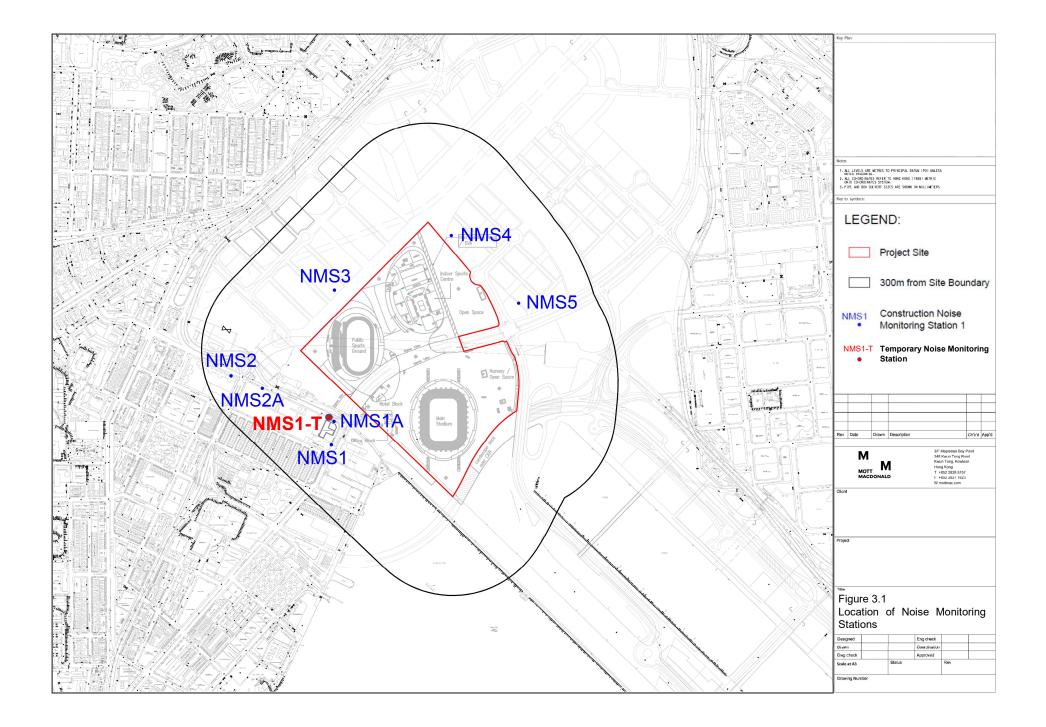
There was one complaint received in relation to the environmental impact during the reporting period. Complaint investigation was conducted and mitigation measures were implemented.

Notifications of Summons and Successful Prosecutions

There were no notifications of summons or prosecutions received during the reporting period.

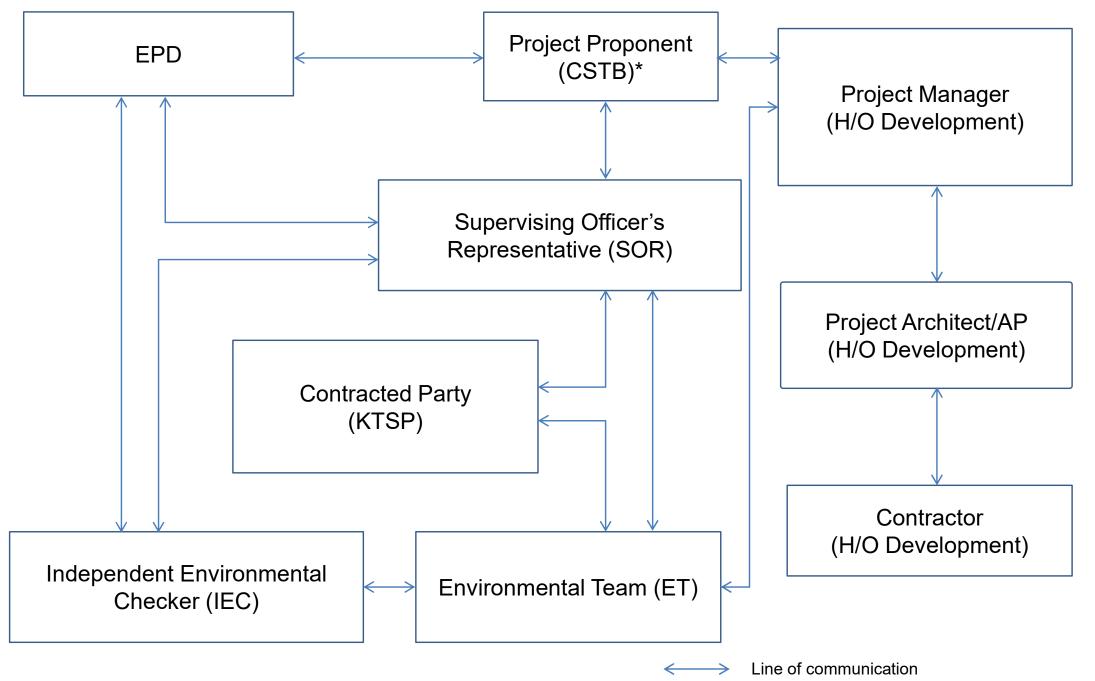
Figures



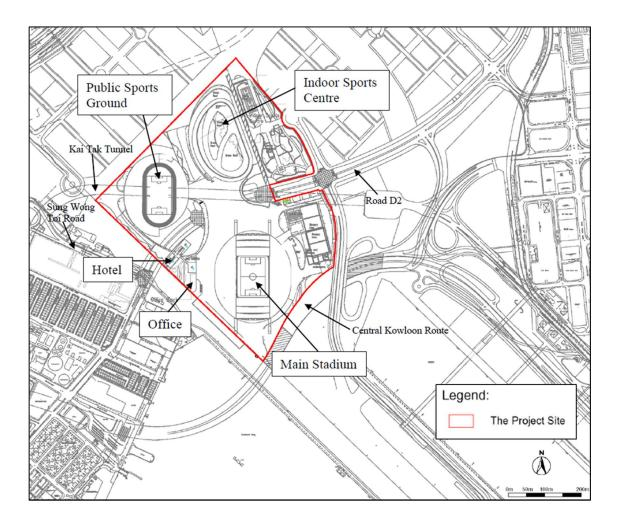


Appendix A. Project Organization for Environmental Works

Project Organisation for Environmental Works



* Home Affairs Bureau (HAB) reorganized as Culture, Sports and Tourism Bureau (CSTB) in July 2022



Appendix B. Location of Works Areas

Appendix C. Construction Programme

Construction Programme (Jan 2024 to Apr 2024)

Kai Tak Sports Park

		2024										
Construction Activities	Jan	Feb	Mar	Apr	May	Jun	Jul	Aug	Sep	Oct	Nov	Dec
Plants Mobilization												
Loading/ Unloading of Materials												
Excavation												
C&D Waste Disposal												
Concreting												
Lifting												
C&D Materials Internal Transportation												
Construction of drainage layer (PSG)												
Landscape Work												
Turf Laying (PSG)												
Impact Water Sampling (PSG)												

Hotel and Office Development

		2024										
Construction Activities	Jan	Feb	Mar	Apr	May	Jun	Jul	Aug	Sep	Oct	Nov	Dec
Loading/Unloading of Materials												
Excavation												
Concreting												
C&D Waste Disposal												

Appendix D. Event and Action Plan

Should non-compliance of the air quality criteria occur, actions in accordance with the Event and Action Plan in **Table D.1** and **Table D.2** shall be carried out.

Table D.1:	Event and Action Plan for Construction Air Quality	(Action Level)
------------	--	----------------

Event	Action							
	ET	IEC	SOR	Contracted Party				
Action Level								
Exceedance for one sample	 Inform IEC, SOR and Contracted Party; Identify source, investigate the causes of exceedance and propose remedial measures; Repeat measurement to confirm finding. 	 Check monitoring data submitted by ET; Check Contracted Party's working method. 	1. Notify Contracted Party.	 Rectify any unacceptable practice; Amend working methods if appropriate. 				
Exceedance for two or more consecutive samples	 Inform IEC, SOR and Contracted Party; Identify source; Advise the SOR on the effectiveness of the proposed remedial measures; Repeat measurements to confirm findings; Increase monitoring frequency to daily; Discuss with IEC, SOR and Contracted Party on remedial actions required; If exceedance continues, arrange meeting with IEC and SOR; If exceedance stops, cease additional monitoring. 	 Check monitoring data submitted by ET; Check Contracted Party's working method; Discuss with ET and Contracted Party on possible remedial measures; Advise the ET/SOR on the effectiveness of the proposed remedial measures; Supervise Implementation of remedial measures. 	 Confirm receipt of notification of failure in writing; Notify Contracted Party; Ensure remedial measures properly implemented. 	 Submit proposals for remedial to SOR and IEC within 3 working days of notification; Implement the agreed proposals; Amend proposal if appropriate. 				

Event	Action								
	ET	IEC	SOR	Contracted Party					
Limit Level									
Exceedance for one sample	 Inform IEC, SOR, Contracted Party and EPD; Identify source, investigate the causes of exceedance and propose remedial measures; Repeat measurement to confirm finding; Increase monitoring frequency to daily; Assess effectiveness of Contracted Party's remedial actions and keep IEC, EPD and SOR informed of the results. 	 Check monitoring data submitted by ET; Check Contracted Party's working method; Discuss with ET and Contracted Party on possible remedial measures; Advise the SOR on the effectiveness of the proposed remedial measures; Supervise implementation of remedial measures. 	 Confirm receipt of notification of failure in writing; Notify Contracted Party; Ensure remedial measures properly implemented. 	 Take immediate action to avoid further exceedance; Discuss with ET and IEC on remedial actions; Submit proposals for remedial actions to IEC within 3 working days of notification; Implement the agreed proposals; Amend proposal if appropriate. 					
Exceedance for two or more consecutive samples	 Notify IEC, SOR, Contracted Party and EPD; Identify source; Repeat measurement to confirm findings; Increase monitoring frequency to daily; Carry out analysis of Contracted Party's working procedures to determine possible mitigation to be implemented; Arrange meeting with IEC and SOR and Contracted Party to discuss the remedial actions to be taken; Assess effectiveness of Contracted Party's remedial actions and keep IEC, EPD and SOR informed of the results; If exceedance stops, cease additional monitoring. 	 Check monitoring data submitted by ET; Check Contracted Party's working method; Discuss amongst SOR, ET, and Contracted Party on the potential remedial actions; Review Contracted Party's remedial actions whenever necessary to assure their effectiveness and advise the SOR accordingly; Supervise the implementation of remedial measures. 	 Confirm receipt of notification of failure in writing; Notify Contracted Party; 3. In consultation with the IEC, agree with the Contracted Party on the remedial measures to be implemented; Ensure remedial measures properly implemented; If exceedance continues, consider what portion of the work is responsible and instruct the Contracted Party to terminate that portion of work until the exceedance ceases. 	 Take immediate action to avoid further exceedance; Discuss with ET and IEC on remedial actions; Submit proposals for remedial actions to SOR and IEC within 3 working days of notification; Implement the agreed proposals; Resubmit proposals if problem still not under control; Stop the relevant portion of works as determined by the SOR until the exceedance ceases. 					

Table D.2: Event and Action Plan for Construction Air Quality (Limit Level)

Should non-compliance of the noise criteria occur, actions in accordance with the Event and Action Plan in **Table D.3** shall be carried out.

Event	Action								
	ET	IEC	SOR	Contracted Party					
Action Level	 Notify IEC, SOR and Contracted Party of exceedance; Identify source; Investigate the causes of exceedance and propose remedial measures; Report the results of investigation to the IEC, SOR and Contracted Party; Discuss with the IEC, SOR and Contracted Party and formulate remedial measures; Increase monitoring frequency to check mitigation effectiveness. 	 Review the analysed results submitted by the ET; Review the proposed remedial measures by the Contracted Party and advise the SOR accordingly; Supervise the implementation of remedial measures. 	 Confirm receipt of notification of failure in writing; Notify Contracted Party; Require Contracted Party to propose remedial measures for the analysed noise problem; Ensure remedial measures are properly implemented 	 Submit noise mitigation proposals to SOR with copy to ET and IEC; Implement noise mitigation proposals. 					
Limit Level	 Inform IEC, SOR, EPD and Contracted Party; Identify source; Repeat measurements to confirm findings; Increase monitoring frequency; Carry out analysis of Contracted Party's working procedures to determine possible mitigation to be implemented; Inform IEC, SOR and EPD the causes and actions taken for the exceedances; Assess effectiveness of Contracted Party's remedial actions and keep IEC, EPD and SOR informed of the results; If exceedance stops, cease additional monitoring. 	 Discuss amongst SOR, ET, and Contracted Party on the potential remedial actions; Review Contracted Party's remedial actions whenever necessary to assure their effectiveness and advise the SOR accordingly; Supervise the implementation of remedial measures. 	 Confirm receipt of notification of failure in writing; Notify Contracted Party; Require Contracted Party to propose remedial measures for the analysed noise problem; Ensure remedial measures are properly implemented; If exceedance continues, investigate what portion of the work is responsible and instruct the Contracted Party to terminate that portion of work until the exceedance ceases. 	 Take immediate action to avoid further exceedance; Submit proposals for remedial actions to SOR with copy to ET and IEC within 3 working days of notification; Implement the agreed proposals; Resubmit proposals if problem still not under control; Terminate the relevant portion of works as determined by the SOR until the exceedance ceases. 					

Table D.3: Event and Action Plan for Construction Noise

Appendix E. Environmental Site Inspection and Monitoring Schedule

Impact Environmental Monitoring Schedule for January 2024 Sun Mon Tue Wed Thu Fri Sat 2 3 4 5 site inspection AMS1-T, AMS2, AMS4 The first day of January NMS1-T, NMS2, NMS4 8 9 10 11 12 13 AMS1-T, AMS2, AMS4 site inspection landscape and visual NMS1-T, NMS2, NMS4 20 16 15 17 18 19 14 AMS1-T, AMS2, AMS4 AMS1-T, AMS2, AMS4 site inspection NMS1-T, NMS2, NMS4 21 22 26 27 23 24 25 site inspection AMS1-T, AMS2, AMS4 andscape and visual NMS1-T, NMS2, NMS4 28 29 30 31 site inspection AMS1-T, AMS2, AMS4 NMS1-T, NMS2, NMS4

Table E.1: Site Inspection and Monitoring Schedule for January 2024

Air Quality/Noise Monitoring

Remark: Joint site walk with IEC on 10 and 23 January 2024.

31



Table E.2: Tentative Site Inspection and Monitoring Schedule for February 2024

Air Quality/Noise Monitoring

Remark: The schedule is subject to change due to unforeseeable circumstances (e.g. adverse weather, etc)

Appendix F. Calibration Certificates

ALS Technichem (HK) Pty Ltd

ALS Laboratory Group

ANALYTICAL CHEMISTRY & TESTING SERVICES



SUB-CONTRACTING REPORT

		WORK ORDER HK2319585	
CONTACT	: MR MAGNUM FAN	WORK ORDER : HIV2319505	
CLIENT	ENVIROTECH SERVICES CO.		
ADDRESS	RM 712, 7/F, MY LOFT 9 HOI WING ROAD,	SUB-BATCH : 1	
	TUEN MUN, N.T., HK	DATE RECEIVED : 18-MAY-2023	
		DATE OF ISSUE : 24-MAY-2023	
PROJECT		NO. OF SAMPLES : 1	
		CLIENT ORDER	

General Comments

No sample is received in this Work Order. The report presents non-laboratory testing data only.

- Sample information (Project name, Sample ID, Sampling date/time, etc.) is provided by client. •
- Result(s) of sample(s) is/are reported on as received basis, unless otherwise specified. .

Signatories

This document has been signed by those names that appear on this report and are the authorised signatories

Signatories	Position	
Redard Juny		
Richard Fung	Managing Director	
The second s		

This report supersedes any previous report(s) with the same work order number.

All pages of this report have been checked and approved for release. All pages of this report have been checked and approved for release. ALS Technichem (HK) Pty Ltd

Part of the ALS Laboratory Group

11/F. Chung Shun Knitting Centre 1 - 3 Wing Yip Street Kwai Chung N.T. Hong Kong Tel. +852 2610 1044 Fax. +852 2610 2021 www.alsglobal.com

: HK2319585

WORK ORDER SUB-BATCH CLIENT PROJECT

[:] 1 : ENVIROTECH SERVICES CO. : ____



ALS Lab	Client's Sample ID	Sample Type	Sample Date	External Lab Report No.	
HK2319585-001	Sibata (235786)	Equipments	04-May-2023	S/N: 235786	



Envirotech Services Co.

Rm. 712, 7/F Rm. 712, 77 My Loft, 9 Hoi Wing Road, 7uan Mun, H.K. Tel: 2560 8450 Fax: 2560 6553 E-mail: enviro

Equipment Verification Report (TSP)

Equipment Calibrated:

Туре:	Laser Dust Monitor
Manufacturer:	Sibata LD-3B
Serial No.:	235786
Equipment Ref.:	N/A
ALS Job Order:	HK2317739

Standard Equipment

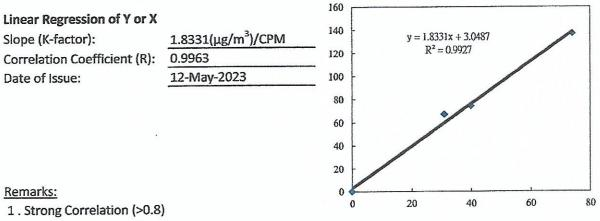
Standard Equipment:	High Volume Sampler (TSP)
Location & Location ID:	Envirotech Room (Calibration Room)
Equipment Ref.:	HVS 8162
Last Calibration Date:	26-Apr-2023

Equipment Verification Results:

Verification Date:

4, 5 & 6 May 2023

Hour	Time	Mean Temp ^o C	Mean Pressure (hpa)	Concentration in µg/m ³ (Standard Equipment)	Total Count (Calibrated Equipment)	Count /Minute (Total Count/min)
1hr 00mins	0930-1030	24.2	1015.2	137	4431	74
1hr 00mins	1640-1740	28.5	1008.5	67	1870	31
1hr 00mins	1300-1400	29.2	1006.5	74	2410	40



2. Factor 1.8331 (µg/m³)/CPM should be applied for TSP monitoring

*If R<0.5, repair or verification is required for the equipment

Operator:	P.F.Yeung	Signature	Fai	Date:	12 May 2023
QC Reviewer:	K.F.Ho	Signature	Fat	Date:	12 May 2023

ALS Technichem (HK) Pty Ltd

ALS Laboratory Group

ANALYTICAL CHEMISTRY & TESTING SERVICES



SUB-CONTRACTING REPORT

	WORK ORDER HK2312358
: MR MAGNUM FAN	WORK ORDER
ENVIROTECH SERVICES CO.	
RM 712, 7/F, MY LOFT 9 HOI WING ROAD,	SUB-BATCH : 1
	DATE RECEIVED : 31-MAR-2023
I DEN MON, N. L., HK	DATE OF ISSUE : 11-APR-2023
	NO. OF SAMPLES : 1
	CLIENT ORDER
	TUEN MUN, N.T., HK

General Comments

 Sample(s) was/ were submitted by client. Sample(s) arrived laboratory in ambient condition. The result(s) related only to the item(s) tested.

- Sample information (Project name, Sample ID, Sampling date/time, etc.) is provided by client.
- Result(s) of sample(s) is/are reported on as received basis, unless otherwise specified. •
- Calibration was subcontracted to and analysed by Envirotech Services Company

Signatories

This document has been signed by those names that appear on this report and are the authorised signatories

Signatories	Position	
K. lard Juny		
Richard Fung	Managing Director	

This report supersedes any previous report(s) with the same work order number.

All pages of this report have been checked and approved for release. ALS Technichem (HK) Pty Ltd

Part of the ALS Laboratory Group

11/F. Chung Shun Knitting Centre 1 - 3 Wing Yip Street Kwai Chung N.T. Hong Kong Tel. +852 2610 1044 Fax. +852 2610 2021 www.alsglobal.com

WORK ORDER SUB-BATCH

CLIENT

PROJECT

: HK2312358



÷ 1 ÷ ENVIROTECH SERVICES CO. : ----

ALS Lab	Client's Sample ID	Sample Type	Sample Date	External Lab Report No.	
HK2312358-001	Sibata (326285)	Equipments	18-Mar-2023	S/N: 326285	



Envirotech Services Co.

Rm. 712, 7/F My Loft, 9 Hoi Wing Roed, Tuan Mun, H.K. Tel : 2560 8450 Fax : 2560 8553

Equipment Verification Report (TSP)

Equipment Calibrated:

Туре:	Laser Dust Monitor
Manufacturer:	Sibata LD-3B
Serial No.:	326285
Equipment Ref.:	N/A
Job Order:	HK2311344

Standard Equipment

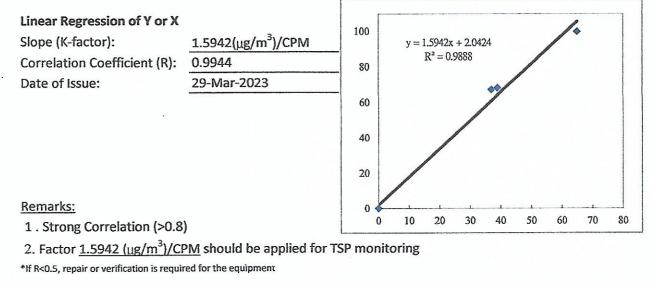
Standard Equipment:	High Volume Sampler (TSP)
Location & Location ID:	Envirotech Room (Calibration Room)
Equipment Ref.:	HVS 8162
Last Calibration Date:	28-Feb-2023

Equipment Verification Results:

Verification Date:

17 & 18 March 2023

Hour	Time	Mean Temp ^o C	Mean Pressure (hpa)	Concentration in µg/m ³ (Standard Equipment)	Total Count (Calibrated Equipment)	Count /Minute (Total Count/min)
1hr 00mins	1410-1510	24.2	1018.2	100	3910	65
1hr 00mins	0810-0910	22.2	1021.5	67	2218	37
1hr 00mins	1510-1610	25.0	1022.4	68	2350	39



Operator:	P.F.Yeung	Signature	Fai	Date:	29 March 2023
QC Reviewer:	K.F.Ho	Signature	Fat	Date:	29 March 2023

ALS Technichem (HK) Pty Ltd

ALS Laboratory Group

ANALYTICAL CHEMISTRY & TESTING SERVICES



SUB-CONTRACTING REPORT HK2321489 WORK ORDER : MR MAGNUM FAN CONTACT ENVIROTECH SERVICES CO. CLIENT SUB-BATCH : 1 ADDRESS : RM 712, 7/F, MY LOFT 9 HOI WING ROAD, DATE RECEIVED : 2-JUN-2023 TUEN MUN, N.T., HK DATE OF ISSUE : 8-JUN-2023 NO. OF SAMPLES : 1 PROJECT : ----CLIENT ORDER

General Comments

- No sample is received in this Work Order. The report presents non-laboratory testing data only.
- Sample information (Project name, Sample ID, Sampling date/time, etc.) is provided by client.
- Result(s) of sample(s) is/are reported on as received basis, unless otherwise specified. The result(s) is/are related only to the item(s) tested.
- Calibration was subcontracted to Envirotech Services Company.

Signatories

This document has been signed by those names that appear on this report and are the authorised signatories

Signatories	Position	
R. Last Forg.		
Richard Fung	Managing Director	

This report supersedes any previous report(s) with the same work order number.

All pages of this report have been checked and approved for release. ALS Technichem (HK) Pty Ltd

Part of the ALS Laboratory Group

11/F. Chung Shun Knitting Centre 1 - 3 Wing Yip Street Kwai Chung N.T. Hong Kong Tel. +852 2610 1044 Fax, +852 2610 2021 www.alsglobal.com

WORK ORDER SUB-BATCH

: HK2321489 ¹ ENVIROTECH SERVICES CO.

CLIENT PROJECT

PROJECT	:				
ALS Lab	Client's Sample ID	Sample Type	Sample Date	External Lab Report No.	
HK2321489-001	SIBATA (456668)	Equipments	25-May-2023	S/N: 456668	



Envirotech Services Co.

Rm. 712, 7/7 My Loft. 9 Hoi Wing Road, Tuen Mun, H.K. Tet : 2560 8450 Fax : 2560 6553 E-mail: envirotech@netvigator.com

Equipment Verification Report (TSP)

Equipment Calibrated:

Туре:	Laser Dust Monitor
Manufacturer:	Sibata LD-3B
Serial No.:	456668
Equipment Ref.:	N/A
ALS Job Order:	HK2320686

Standard Equipment

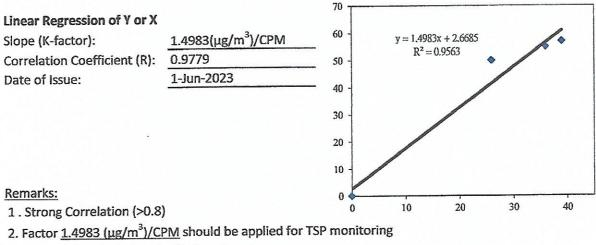
Standard Equipment:	High Volume Sampler (TSP)
Location & Location ID:	Envirotech Room (Calibration Room)
Equipment Ref.:	HVS 8162
Last Calibration Date:	26-Apr-2023

Equipment Verification Results:

Verification Date:

25, 26 & 27 May 2023

Hour	Time	Mean Temp ^o C	Mean Pressure (hpa)	Concentration in µg/m ³ (Standard Equipment)	Total Count (Calibrated Equipment)	Count /Minute (Total Count/min)
1hr 00mins	1620-1720	27.5	1011.2	57	2334	39
1hr 00mins	1030-1130	28.5	1013.6	55	2165	36
1hr 00mins	0915-1015	28.8	1011.1	50	1537	26



*If R<0.5, repair or verification is required for the equipment

Operator:	P.F.Yeung	Signature	Fai	Date:	01 June 2023
QC Reviewer:	K.F.Ho	Signature	Fat	Date:	01 June 2023



Sun Creation Engineering Limited

Calibration & Testing Laboratory

Certificate of Calibration 校正證書

Certificate No. : C230386 證書編號

ITEM TESTED / 送檢項	[目 (Job No. / 序引編號: IC23-0164)	Date of Receipt / 收件日期: 27 January 2023
Description / 儀器名稱	: Precision Acoustic Calibrator	
Manufacturer / 製造商	: LARSON DAVIS	
Model No. / 型號	: CAL200	
Serial No. / 編號	: 10227	
. Supplied By / 委託者	: Envirotech Services Co.	
	Room 712, 7/F, My Loft, 9 Hoi Win	g Road, Tuen Mun,
	New Territories, Hong Kong	
TEST CONDITIONS /	111 <u>~~</u> <i>hbr 111</i> -	
TEST CONDITIONS / 🕽		
Temperature / 溫度 :	$(23 \pm 2)^{\circ}C$	Relative Humidity / 相對濕度 : (50±25)%
Line Voltage / 電壓 :		

TEST SPECIFICATIONS / 測試規範

Calibration check

核證

DATE OF TEST / 測試日期 : 28 January 2023

TEST RESULTS / 測試結果

The results apply to the particular unit-under-test only. The results are detailed in the subsequent page(s).

The test equipment used for calibration are traceable to National Standards via :

- The Government of The Hong Kong Special Administrative Region Standard & Calibration Laboratory
- Agilent Technologies / Keysight Technologies
- Fluke Everett Service Center, USA

Tested By 測試	: _	H T Wong Assistant Engineer	
Certified By	:	Ð	

K C Lee Engineer Date of Issue 簽發日期 :

30 January 2023

The test equipment used for calibration is traceable to the National Standards as specified in this certificate. This certificate shall not be reproduced except in full, without the prior written approval of this laboratory.



Sun Creation Engineering Limited

Calibration & Testing Laboratory

Certificate of Calibration 校正證書

Certificate No. : C230386 證書編號

- 1. The unit-under-test (UUT) was allowed to stabilize in the laboratory for over 12 hours before the commencement of the test.
- 2. The results presented are the mean of 3 measurements at each calibration point.
- 3. Test equipment :

Equipment ID	Description	Certificate No.
CL130	Universal Counter	C223647
CL281	Multifunction Acoustic Calibrator	AV210017
TST150A	Measuring Amplifier	C221750

- 4. Test procedure : MA100N.
- 5. Results :
- 5.1 Sound Level Accuracy

UUT Nominal Value	Measured Value (dB)	Uncertainty of Measured Value (dB)
94 dB, 1 kHz	93.9	± 0.2
114 dB, 1 kHz	113.9	

5.2 Frequency Accuracy

UUT Nominal Value	Measured Value	Uncertainty of Measured Value
(kHz)	(kHz)	(Hz)
1	1.000	± 1

Remark : The uncertainties are for a confidence probability of not less than 95 %.

Note :

Only the original copy or the laboratory's certified true copy is valid.

The values given in this Certificate only relate to the values measured at the time of the test and any uncertainties quoted will not include allowance for the equipment long term drift, variations with environment changes, vibration and shock during transportation, overloading, mis-handling, or the capability of any other laboratory to repeat the measurement. Sun Creation Engineering Limited shall not be liable for any loss or damage resulting from the use of the equipment.

The test equipment used for calibration is traceable to the National Standards as specified in this certificate. This certificate shall not be reproduced except in full, without the prior written approval of this laboratory.



Sun Creation Engineering Limited

Calibration & Testing Laboratory

Certificate of Calibration 校正證書

Certificate No.: C234377 證書編號

ITEM TESTED / 送檢項目 Description / 儀器名稱 : Manufacturer / 製造商 : Model No. / 型號 : Serial No. / 編號 : Supplied By / 委託者 :	(Job No. / 序引編號: IC23-1403) Precision Acoustic Calibrator LARSON DAVIS CAL200 11333 Envirotech Services Co. Room 712, 7/F, My Loft, 9 Hoi Wing New Territories, Hong Kong	Date of Receipt / 收件日期:11 July 2023
TEST CONDITIONS / 測論 Temperature / 溫度 : (2 Line Voltage / 電壓 :		Relative Humidity / 相對濕度 : (50±25)%
TEST SPECIFICATIONS Calibration check	/ 測試規範	
DATE OF TEST / 測試日其	月 : 30 July 2023	
The results are detailed in the surface of the test equipment used for cal	ar unit-under-test only. fied limits. fer's published tolerances as requested by the absequent page(s). (bration are traceable to National Standards g Kong Special Administrative Region Star oration Laboratory, Denmark ght Technologies	via :
Tested By :	H T Wong Assistant Engineer	
Certified By : 核證		Date of Issue : 31 July 2023 簽發日期

The test equipment used for calibration is traceable to the National Standards as specified in this certificate. This certificate shall not be reproduced except in full, without the prior written approval of this laboratory.



Sun Creation Engineering Limited

Calibration & Testing Laboratory

Certificate of Calibration 校正證書

Certificate No. : C234377 證書編號

- 1. The unit-under-test (UUT) was allowed to stabilize in the laboratory for over 12 hours before the commencement of the test.
- 2. The results presented are the mean of 3 measurements at each calibration point.
- 3. Test equipment :

Description	Certificate No.
Universal Counter	C233799
Multifunction Acoustic Calibrator	CDK2302738
Measuring Amplifier	C221750
	Universal Counter Multifunction Acoustic Calibrator

- 4. Test procedure : MA100N.
- 5. Results :
- 5.1 Sound Level Accuracy

UUT Naminal Value	Measured Value (dB)	Mfr's Limit (dB)	Uncertainty of Measured Value (dB)
Nominal Value 94 dB, 1 kHz	93.80	± 0.2	± 0.20
114 dB, 1 kHz	113.80		

5.2 Frequency Accuracy

UUT Nominal Value	Measured Value	Mfr's	Uncertainty of Measured Value
(kHz)	(kHz)	Limit	(Hz)
1	1.000	1 kHz ± 1 %	± 1

Remark : The uncertainties are for a confidence probability of not less than 95 %.

Note :

Only the original copy or the laboratory's certified true copy is valid.

The values given in this Certificate only relate to the values measured at the time of the test and any uncertainties quoted will not include allowance for the equipment long term drift, variations with environment changes, vibration and shock during transportation, overloading, mis-handling, or the capability of any other laboratory to repeat the measurement. Sun Creation Engineering Limited shall not be liable for any loss or damage resulting from the use of the equipment.

The test equipment used for calibration is traceable to the National Standards as specified in this certificate. This certificate shall not be reproduced except in full, without the prior written approval of this laboratory.

Certificate of Calibration

for

Description:	Sound Level Meter
Manufacturer:	RION
Type No.:	NL-52 (Serial No.: 00131627)
Microphone:	UC-59 (Serial No.: 04870)
Preamplifier:	NH-25 (Serial No.: 10403)

Submitted by:

Customer: Envirotech Services Co. Address: Rm.113, 1/F., My Loft, 9 Hoi Wing Road, Tuen Mun, Hong Kong

Upon receipt for calibration, the instrument was found to be:

✓ Within (31.5Hz – 8kHz)□ Outside

the allowable tolerance.

The test equipment used for calibration are traceable to National Standards via:

- The Government of The Hong Kong Special Administrative Region Standard & Calibration Laboratory

Date of receipt: 07 June 2023

Date of calibration: 08 June 2023

Date of NEXT calibration: 07 June 2024

Calibrated by:

Calibration Technician

Date of issue: 08 June 2023

Certificate No.: APJ23-029-CC001

Certified by:

Mr. Ng Yan Wa Laboratory Manager



Room 422,Leader Industrial Centre,57-59 Au Pui Wan Street ,Fo Tan, Shatin,N.T.,Hong Kong Tel: (852) 2668 3423 Fax:(852) 2668 6946 Homepage: http://www.aa-lab.com E-mail : inquiry@aa-lab.com

1. Calibration Precaution:

- The unit-under-test (UUT) was allowed to stabilize in the laboratory for over 24 hours, and switched on to warm up for over 10 minutes before the commencement of the test.
- The results presented are the mean of 3 measurements at each calibration point.

2. Calibration Conditions:

Air Temperature:	22.5 °C
Air Pressure:	1006 hPa
Relative Humidity:	<u>64.5</u> %

3. Calibration Equipment:

	Туре	Serial No.	Calibration Report Number	Traceable to
Multifunction Calibrator	B&K 4226	2288467	AV220061	HOKLAS

4. Calibration Results

Sound Pressure Level

Reference Sound Pressure Level

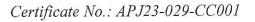
Setting of Unit-under-test (UUT)				Applied value		UUT Reading,	IEC 61672 Class 1	
Range, dB	Freq. W	eighting	Time Weighting	Level, dB	Frequency, Hz	dB	Specification, dB	
30-130	dBA	SPL	Fast	94	1000	94.0	±0.4	

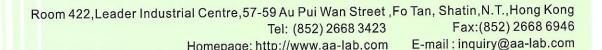
Linearity

Setti	Setting of Unit-under-test (UUT)				Applied value		IEC 61672 Class 1
Range, dB	Range, dB Freq. Weighting		Time Weighting	Level, dB Frequency, Hz		dB	Specification, dB
				94		94.0	Ref
30-130	dBA S	SPL	Fast	104	1000	104.0	±0.3
				114		114.0	±0.3

Time Weighting

Setting of Unit-under-test (UUT)				Applied value		UUT Reading,	IEC 61672 Class 1
Range, dB	Freq. W	eighting	Time Weighting	Level, dB Frequency, Hz		dB	Specification, dB
			Fast	0.4	1000	94.0	Ref
30-130	dBA SPL	Slow	94	1000	94.0	±0.3	





Page 2 of 4

(A+A)



Frequency Response

Linear Response

Setti	ing of Unit	-under-t	est (UUT)	Applied value		UUT Reading,	IEC 61672 Class 1
Range, dB'	Freq. We	eighting	Time Weighting	Level, dB	Frequency, Hz	dB	Specification, dB
					31.5	93.9	±2.0
					63	93.9	±1.5
				с.	125	94.0	±1.5
					250	94.0	±1.4
30-130	dB	SPL	Fast	94	500	94.0	±1.4
					1000	94.0	Ref -
					2000	93.9	±1.6
8					4000	94.0	±1.6
					8000	92.2	+2.1; -3.1

A-weighting

Sett	ing of Uni	it-under-t	est (UUT)	Applied value		UUT Reading,	IEC 61672 Class 1
Range, dB	, dB Freq. Weighting		Time Weighting	Level, dB Frequency, Hz		dB	Specification, dB
					31.5	54.4	-39.4 ±2.0
					63	67.7	-26.2±1.5
		A SPL	Fast	94	125	77.9	-16.1±1.5
					250	85.3	-8.6±1.4
30-130	dBA				500	90.7	-3.2 ± 1.4
					1000	94.0	Ref
					2000	95.1	$+1.2 \pm 1.6$
					4000	95.0	$+1.0 \pm 1.6$
					8000	91.2	-1.1+2.1; -3.1

C-weighting

Setti	ing of Uni	it-under-to	est (UUT)	Applied value		UUT Reading,	IEC 61672 Class 1
Range, dB	3 Freq. Weighting		Time Weighting	Level, dB	Frequency, Hz	dB	Specification, dB
					31.5	90.8	-3.0 ±2.0
					63	93.1	-0.8±1.5
			Fast	94	125	93.8	-0.2±1.5
		C SPL			250	93.9	-0.0 ± 1.4
30-130	dBC				500	94.0	-0.0 ± 1.4
					1000	94.0	Ref
					2000	93.7	-0.2 ±1.6
					4000	93.2	-0.8±1.6
					8000	89.3	-3.0 +2.1: -3.1

Certificate No.: APJ23-029-CC001



Page 3 of 4

Room 422,Leader Industrial Centre,57-59 Au Pui Wan Street ,Fo Tan, Shatin,N.T.,Hong Kong Tel: (852) 2668 3423 Fax:(852) 2668 6946 Homepage: http://www.aa-lab.com E-mail : inquiry@aa-lab.com

5. Calibration Results Applied

The results apply to the particular unit-under-test only. All calibration points are within manufacture's specification as IEC 61672 Class 1.

Uncertainties of Applied Value:

94 dB	31.5 Hz	± 0.05
	63 Hz	± 0.05
	125 Hz	± 0.05
	250 Hz	± 0.05
	500 Hz	± 0.05
	1000 Hz	± 0.05
	2000 Hz	± 0.05
	4000 Hz	± 0.05
	8000 Hz	± 0.10
104 dB	1000 Hz	± 0.05
114 dB	1000 Hz	± 0.05

The uncertainties are evaluated for a 95% confidence level.

Note:

The values given in this certification only related to the values measured at the time of the calibration and any uncertainties quoted will not allow for the equipment long-term drift, variations with environmental changes, vibration and shock during transportation, overloading, mis-handling, or the capability of any other laboratory to repeat the calibration. (A+A)*L shall not be liable for any loss or damage resulting from the use of the equipment.

Certificate No.: APJ23-029-CC001



Page 4 of 4

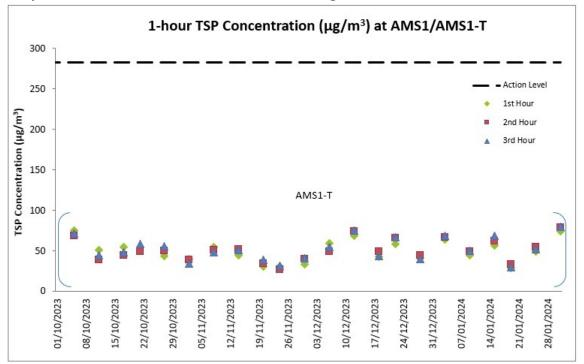
Room 422,Leader Industrial Centre,57-59 Au Pui Wan Street ,Fo Tan, Shatin,N.T.,Hong Kong Tel: (852) 2668 3423 Fax:(852) 2668 6946 Homepage: http://www.aa-lab.com E-mail : inguiry@aa-lab.com

Appendix G. Monitoring Data and Graphical Plots (Air Quality and Noise)

	Date	Start Time	Finish Time	Weather	Wind Speed (m/s)	Wind Direction (deg)	1-hour TSP (μg/m³)
*	03-Jan-24	9:35	10:35	Cloudy	3.3	72	64
*	03-Jan-24	10:35	11:35	Cloudy	2.5	319	67
*	03-Jan-24	11:35	12:35	Cloudy	2.2	57	69
*	09-Jan-24	9:36	10:36	Fine	3.1	151	45
*	09-Jan-24	10:36	11:36	Fine	3.3	158	49
*	09-Jan-24	11:36	12:36	Fine	3.9	161	50
*	15-Jan-24	9:35	10:35	Sunny	2.5	147	57
*	15-Jan-24	10:35	11:35	Sunny	1.7	46	62
*	15-Jan-24	11:35	12:35	Sunny	4.7	156	69
*	19-Jan-24	9:05	10:05	Sunny	1.4	133	29
*	19-Jan-24	10:05	11:05	Sunny	3.3	119	34
*	19-Jan-24	11:05	12:05	Sunny	5.8	127	30
*	25-Jan-24	9:51	10:51	Cloudy	3.3	60	49
*	25-Jan-24	10:51	11:51	Cloudy	2.2	49	55
*	25-Jan-24	11:51	12:51	Cloudy	1.4	155	52
*	31-Jan-24	9:30	10:30	Cloudy	2.5	144	74
*	31-Jan-24	10:30	11:30	Cloudy	2.2	142	79
*	31-Jan-24	11:30	12:30	Cloudy	2.2	141	80

Data for 1-hour TSP Monitoring at Station AMS1/AMS1-T during the Reporting Month

* During the reporting period, monitoring station AMS1 was no longer open for impact monitoring from 1 September 2022, due to the relocation of the Hong Kong Society for the Blind Workshop. Temporary air quality monitoring station, AMS1-T was used to conduct dust monitoring in September 2022. Details of temporary alternative monitoring locations are presented in Temporary Alternative Proposal for Monitoring Station as proposed by ET and agreed by IEC dated 6 January 2021.

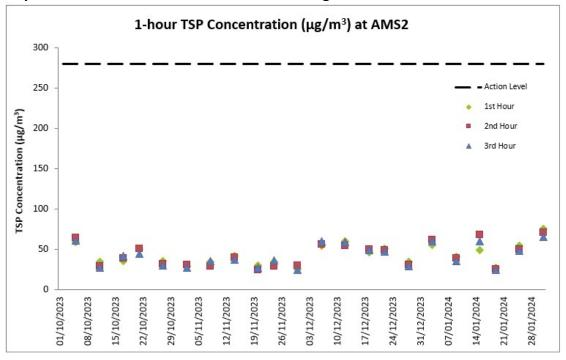


Graphical Presentation for 1-hour TSP Monitoring at AMS1/AMS1-T

Date	Start Time	Finish Time	Weather	Wind Speed (m/s)	Wind Direction (deg)	1-hour TSP (μg/m³)
03-Jan-24	8:52	9:52	Cloudy	3.3	47	55
03-Jan-24	9:52	10:52	Cloudy	3.3	104	62
03-Jan-24	10:52	11:52	Cloudy	3.1	360	60
09-Jan-24	8:52	9:52	Fine	2.2	149	41
09-Jan-24	9:52	10:52	Fine	3.3	152	39
09-Jan-24	10:52	11:52	Fine	2.8	157	35
15-Jan-24	8:52	9:52	Sunny	1.4	176	49
15-Jan-24	9:52	10:52	Sunny	3.1	143	68
15-Jan-24	10:52	11:52	Sunny	2.5	132	60
19-Jan-24	8:55	9:55	Sunny	1.7	135	27
19-Jan-24	9:55	10:55	Sunny	3.3	116	25
19-Jan-24	10:55	11:55	Sunny	5.3	125	24
25-Jan-24	9:06	10:06	Cloudy	0.3	variable	54
25-Jan-24	10:06	11:06	Cloudy	1.4	45	50
25-Jan-24	11:06	12:06	Cloudy	1.7	303	48
31-Jan-24	8:47	9:47	Cloudy	1.7	145	75
31-Jan-24	9:47	10:47	Cloudy	2.2	141	71
31-Jan-24	10:47	11:47	Cloudy	2.5	138	65

Data for 1-hour TSP Monitoring at Station AMS2 during the Reporting Month

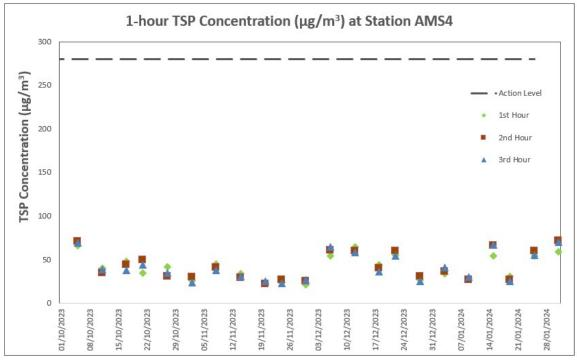
Graphical Presentation for 1-hour TSP Monitoring at AMS2



Date	Start Time	Finish Time	Weather	Wind Speed (m/s)	Wind Direction (deg)	1-hour TSP (μg/m³)
03-Jan-24	10:29	11:29	Cloudy	1.7	53	34
03-Jan-24	11:29	12:29	Cloudy	3.3	3	36
03-Jan-24	12:29	13:29	Cloudy	2.2	356	41
09-Jan-24	10:29	11:29	Fine	3.6	159	29
09-Jan-24	11:29	12:29	Fine	4.2	158	27
09-Jan-24	12:29	13:29	Fine	4.4	153	30
15-Jan-24	10:28	11:28	Sunny	1.7	variable	54
15-Jan-24	11:28	12:28	Sunny	4.7	156	66
15-Jan-24	12:28	13:28	Sunny	4.2	152	67
19-Jan-24	9:26	10:26	Sunny	2.8	variable	31
19-Jan-24	10:26	11:26	Sunny	3.1	130	27
19-Jan-24	11:26	12:26	Sunny	5.3	115	25
25-Jan-24	10:47	11:47	Cloudy	2.2	322	54
25-Jan-24	11:47	12:47	Cloudy	1.4	64	60
25-Jan-24	12:47	13:47	Cloudy	1.9	151	55
31-Jan-24	10:25	11:25	Cloudy	2.2	142	59
31-Jan-24	11:25	12:25	Cloudy	2.5	132	72
31-Jan-24	12:25	13:25	Cloudy	3.3	133	70

Data for 1-hour TSP Monitoring at Station AMS4 during the Reporting Month

Graphical Presentation for 1-hour TSP Monitoring at AMS4

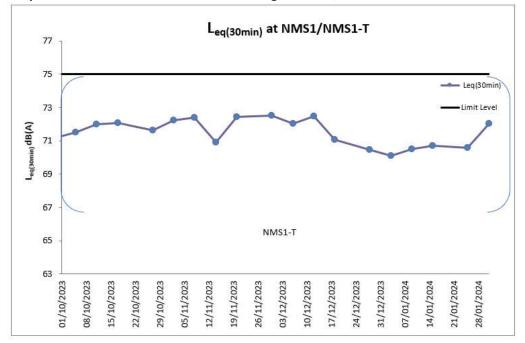


	Date	Time	Weather	L _{eq(5min)}	L ₁₀	L90	Measured Leg(30min
_	03-Jan-24	09:38	Cloudy	69.9	72.6	64.5	70.1
	03-Jan-24	09:43	Cloudy	71.7	74.4	65.9	
	03-Jan-24	09:48	Cloudy	70.3	73.8	65.4	
	03-Jan-24	09:53	Cloudy	70.6	73.2	65.7	
	03-Jan-24	09:58	Cloudy	69.1	72.0	64.6	
	03-Jan-24	10:03	Cloudy	68.0	71.7	63.0	
	09-Jan-24	09:39	Fine	69.7	72.7	63.5	70.5
	09-Jan-24	09:44	Fine	70.8	73.4	64.6	
	09-Jan-24	09:49	Fine	71.3	74.2	64.9	
	09-Jan-24	09:54	Fine	71.6	74.9	63.1	
	09-Jan-24	09:59	Fine	69.1	72.0	62.4	
	09-Jan-24	10:04	Fine	70.0	73.4	63.7	
	15-Jan-24	09:38	Sunny	71.9	74.5	65.8	
	15-Jan-24	09:43	Sunny	72.6	75.7	66.4	
	15-Jan-24	09:48	Sunny	70.8	73.3	64.7	70.7
	15-Jan-24	09:53	Sunny	69.2	72.9	64.6	70.7
	15-Jan-24	09:58	Sunny	68.1	71.0	63.4	
	15-Jan-24	10:03	Sunny	70.0	73.4	64.1	
	25-Jan-24	09:54	Cloudy	70.9	74.2	63.7	
	25-Jan-24	09:59	Cloudy	71.2	74.5	63.5	
	25-Jan-24	10:04	Cloudy	69.4	72.0	64.1	
	25-Jan-24	10:09	Cloudy	69.9	73.0	62.4	70.6
	25-Jan-24	10:14	Cloudy	70.6	74.3	63.5	
	25-Jan-24	10:19	Cloudy	71.1	73.6	62.7	
-	31-Jan-24	09:33	Cloudy	71.9	75.0	62.7	72.0
	31-Jan-24	09:38	Cloudy	73.1	76.7	63.6	
	31-Jan-24	09:43	Cloudy	72.7	75.2	63.5	
	31-Jan-24	09:48	Cloudy	70.3	74.4	62.9	
	31-Jan-24	09:53	Cloudy	71.0	75.8	62.4	
	31-Jan-24	09:58	Cloudy	72.5	76.5	62.9	

Data for Noise Monitoring at Station NMS1/NMS1-T during the Reporting Month

* During the reporting period, monitoring station NMS1 was no longer open for impact monitoring from 1 September 2022, due to relocation of the Hong Kong Society for the Blind Workshop. Temporary noise monitoring station, NMS1-T was used to conduct noise monitoring in September 2022. Details of temporary alternative monitoring locations are presented in Temporary Alternative Proposal for Monitoring Station as proposed by ET and agreed by IEC dated 6 January 2021.

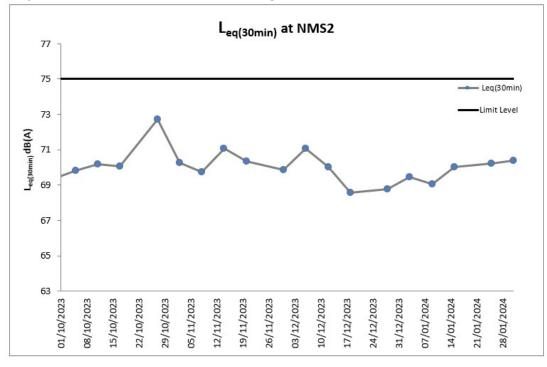
Graphical Presentation for Noise Monitoring at NMS1/NMS1-T



Date	Time	Weather	L _{eq(5min)}	L ₁₀	L ₉₀	Measured L _{eq(30min)}
03-Jan-24	08:55	Cloudy	68.1	71.6	65.0	
03-Jan-24	09:00	Cloudy	69.5	72.4	66.2	
03-Jan-24	09:05	Cloudy	70.9	73.3	67.6	69.5
03-Jan-24	09:10	Cloudy	69.7	72.7	66.4	69.5
03-Jan-24	09:15	Cloudy	68.4	71.8	65.2	
03-Jan-24	09:20	Cloudy	69.6	72.0	65.9	
09-Jan-24	08:55	Fine	68.7	70.8	64.9	69.1
09-Jan-24	09:00	Fine	69.6	71.5	65.4	
09-Jan-24	09:05	Fine	67.9	69.3	65.8	
09-Jan-24	09:10	Fine	68.4	71.2	64.4	
09-Jan-24	09:15	Fine	70.1	73.0	66.0	
09-Jan-24	09:20	Fine	69.3	72.7	65.2	
15-Jan-24	08:55	Sunny	68.6	70.9	65.8	
15-Jan-24	09:00	Sunny	69.7	71.6	66.1	70.0
15-Jan-24	09:05	Sunny	70.9	72.4	67.5	
15-Jan-24	09:10	Sunny	71.3	73.2	67.6	
15-Jan-24	09:15	Sunny	70.1	72.0	67.3	
15-Jan-24	09:20	Sunny	69.0	71.4	66.0	
25-Jan-24	09:09	Cloudy	70.4	72.8	67.1	
25-Jan-24	09:14	Cloudy	70.0	72.1	67.3	70.2
25-Jan-24	09:19	Cloudy	70.0	72.2	67.1	
25-Jan-24	09:24	Cloudy	70.2	72.2	67.5	
25-Jan-24	09:29	Cloudy	70.3	72.2	67.6	
25-Jan-24	09:34	Cloudy	70.4	72.1	67.8	
31-Jan-24	08:50	Cloudy	68.6	71.2	64.5	70.4
31-Jan-24	08:55	Cloudy	69.3	72.4	65.8	
31-Jan-24	09:00	Cloudy	70.7	73.7	65.7	
31-Jan-24	09:05	Cloudy	71.9	74.4	66.6	
31-Jan-24	09:10	Cloudy	70.1	73.0	65.4	
31-Jan-24	09:15	Cloudy	71.0	74.9	66.2	

Data for Noise Monitoring at Station NMS2 during the Reporting Month

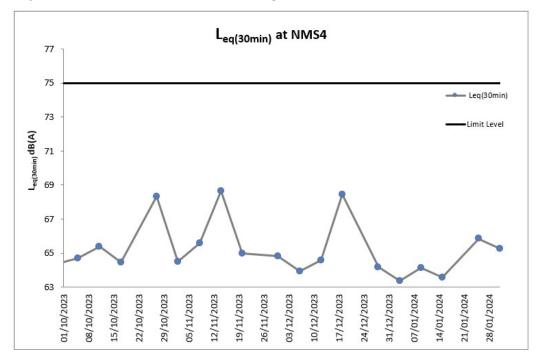
Graphical Presentation for Noise Monitoring at NMS2



Date	Time	Weather	L _{eq(5min)}	L ₁₀	L ₉₀	Measured L _{eq(30min)}
03-Jan-24	08:55	Cloudy	63.7	65.6	61.7	
03-Jan-24	09:00	Cloudy	64.5	66.8	62.9	63.4
03-Jan-24	09:05	Cloudy	62.9	64.4	60.3	
03-Jan-24	09:10	Cloudy	63.6	65.2	61.4	
03-Jan-24	09:15	Cloudy	62.1	64.0	60.6	
03-Jan-24	09:20	Cloudy	63.0	65.7	61.0	
09-Jan-24	08:55	Fine	64.9	66.6	62.5	
09-Jan-24	09:00	Fine	63.7	65.4	61.8	
09-Jan-24	09:05	Fine	64.3	66.9	62.7	
09-Jan-24	09:10	Fine	63.5	65.2	61.4	64.1
09-Jan-24	09:15	Fine	65.1	67.0	63.6	
09-Jan-24	09:20	Fine	63.0	65.7	61.0	
15-Jan-24	08:55	Sunny	63.9	65.8	61.5	63.6
15-Jan-24	09:00	Sunny	64.6	66.4	62.8	
15-Jan-24	09:05	Sunny	62.3	64.7	60.5	
15-Jan-24	09:10	Sunny	64.7	66.2	62.6	
15-Jan-24	09:15	Sunny	63.1	65.0	61.4	
15-Jan-24	09:20	Sunny	62.0	64.2	60.0	
25-Jan-24	09:09	Cloudy	64.0	65.9	61.0	65.9
25-Jan-24	09:14	Cloudy	66.9	69.4	61.9	
25-Jan-24	09:19	Cloudy	64.9	66.2	61.5	
25-Jan-24	09:24	Cloudy	67.7	71.6	63.2	
25-Jan-24	09:29	Cloudy	66.6	67.3	62.7	
25-Jan-24	09:34	Cloudy	63.3	65.3	60.2	
31-Jan-24	08:50	Cloudy	64.1	66.7	62.3	65.3
31-Jan-24	08:55	Cloudy	65.5	67.2	63.4	
31-Jan-24	09:00	Cloudy	66.6	68.5	64.8	
31-Jan-24	09:05	Cloudy	64.9	66.9	62.7	
31-Jan-24	09:10	Cloudy	65.1	67.0	63.2	
31-Jan-24	09:15	Cloudy	65.0	67.6	63.4	

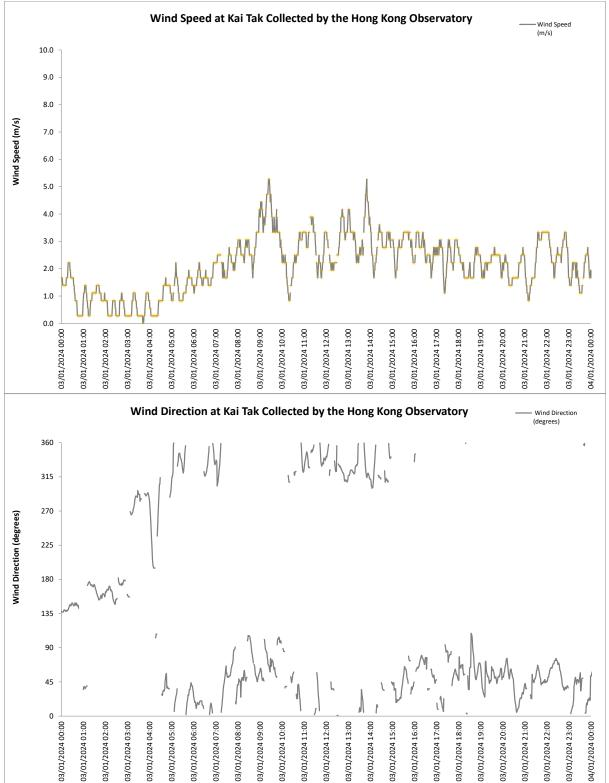
Data for Noise Monitoring at Station NMS4 during the Reporting Month

Graphical Presentation for Noise Monitoring at NMS4

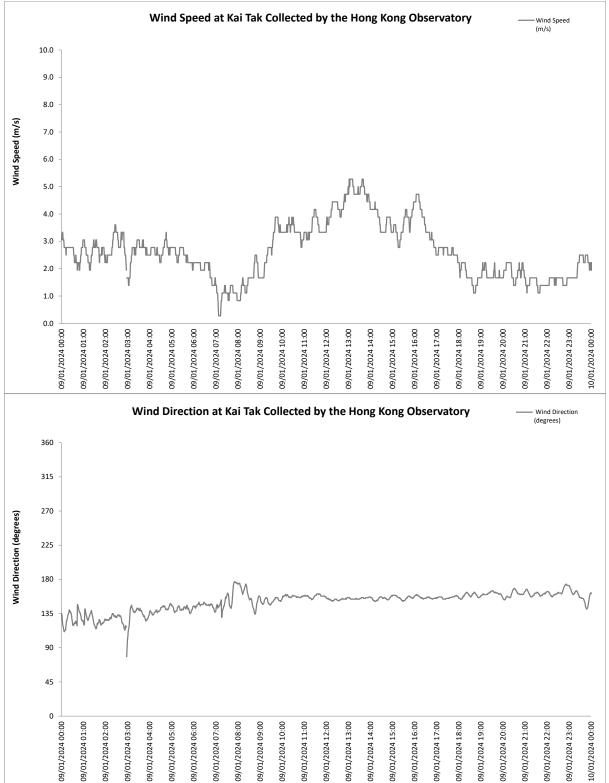


Appendix H. Wind Data

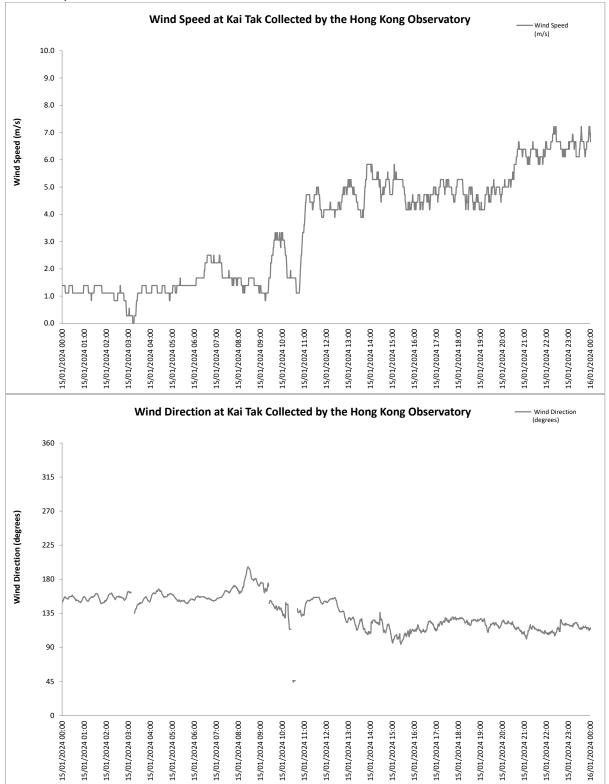


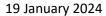


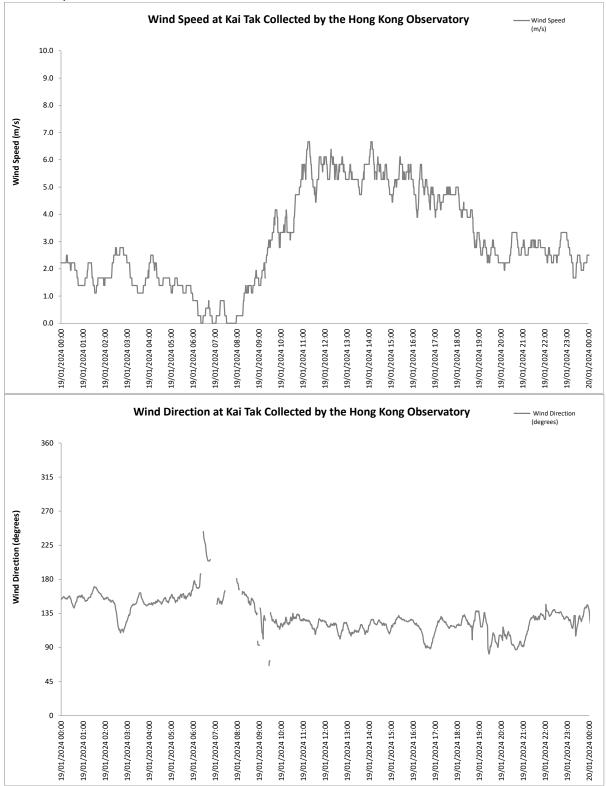


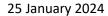


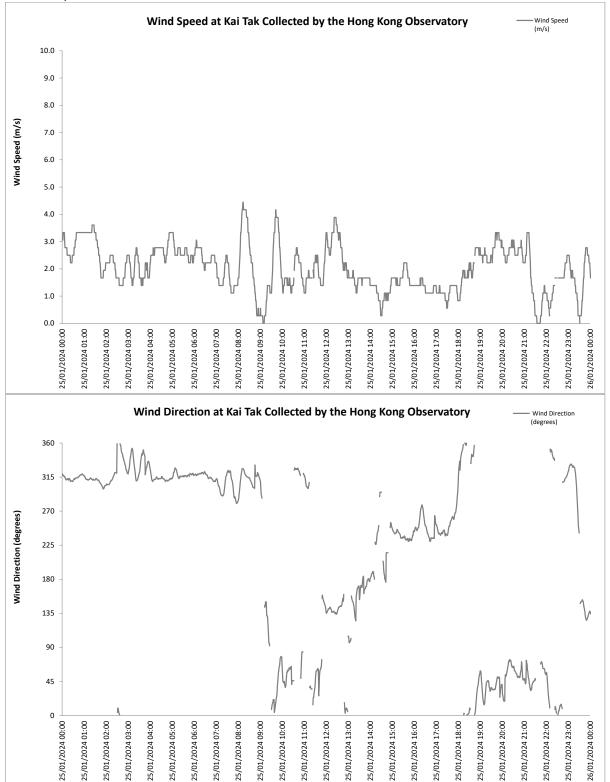




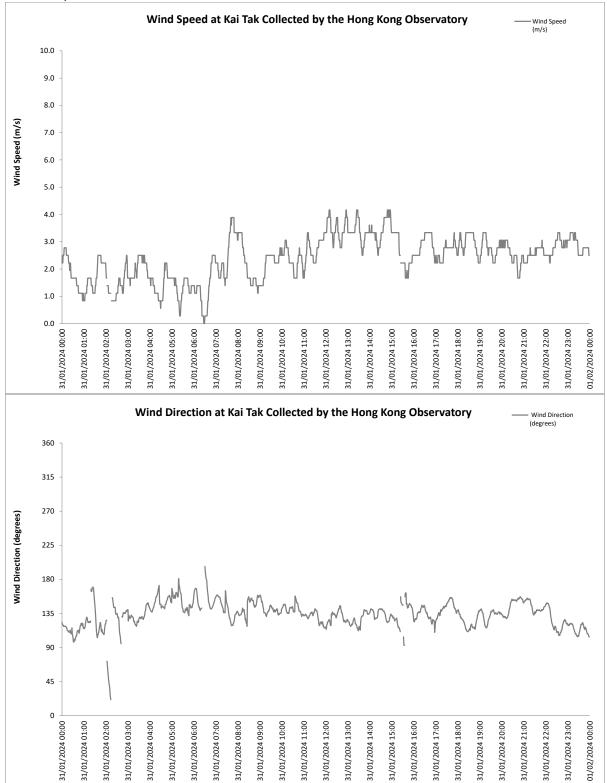












Appendix I. Waste Flow Table

Project: Kai Tak Sport Park Contract No .: HAB/ KTSP/ 01 Contract Title: Design, Construction and Operation of the Kai Tak Sports Park at Kai Tak, Kowloon City District, Hong Kong Year of Record: 2019-2024

協興 エ 程 有 隍 な 司 HIP HING ENGINEERING CO LTD 新創建集團成員 Member of NWS Hole

Monthly Waste Flow Table

Month	Total	Total		A	ctual Quantitie	s of Inert C&D	Materials Ge	nerated Month	nly		Act	ual Quantiti	es of C&D N	laterials Ge	nerated Mor	nthly	Remarks
	Quantity	Quantity	Exe	cavated Mater	rials		Non-e	excavated Mat	terials		Metals	Metals	Paper /	Plastics	Chemical	Other,	1
	Generated	Generated (Excluded Excavated Material)	Disposed in Public Fill	Disposed in Sorting Facilities	Others (e.g Reused in	Broken Concrete or Construction Waste Collected by Recycled Company	Reused in the Contract	Reused in other Projects	Disposed in Public Fill	Disposed in Sorting Facilities	(steel bar / metal strip) ⁽¹⁾	(aluminum can) ⁽¹⁾	cardboard packaging ⁽¹⁾	(1) & (4)	waste (wasted lubricant oil/ oil container)	e.g. general refuse	
	(in '000kg)	(in '000kg)	(in '000kg)	(in '000kg)	(in '000kg)	(in '000kg)	(in '000kg)	(in '000kg)	(in '000kg)	(in '000kg)	(in '000kg)	(in '000kg)	(in '000kg)	(in '000kg)	(in '000kg)	(in '000kg)	
	a1	a2	b	b	b	с	d	е	f	g	h	i	j	k	I	m	
2019	43517.88	8326.30	35191.58	0.00	0.00	0.00	0.00	0.00	0.00	0.00	166.07	0.00	2.05	7.92	2.00	8148.27	1
2020	811029.24	6341.58	49326.08	0.00	755361.58	0.00	0.00	0.00	0.00	0.00	3170.12	0.47	10.10	20.71	2.20	3137.98	1
Jan-21	78129.57	1315.84	4253.06	0.00	72560.67	0.00	0.00	0.00	0.00	0.00	393.38	0.05	2.68	1.96	0.00	917.77	1
Feb-21	70013.03	912.17	10767.60	0.00	58333.26	0.00	0.00	0.00	0.00	0.00	386.46	0.07	1.24	0.64	0.00	523.76	
Mar-21	51743.64	1314.81	18740.08	0.00	31688.75	0.00	0.00	0.00	0.00	0.00	320.13	0.12	2.08	2.45	0.00	990.03	
Apr-21	16431.34	1411.19	0.00	0.00	15020.15	0.00	0.00	0.00	0.00	0.00	467.54	0.02	1.84	1.70	0.00	940.09	1
May-21	39675.06	1610.42	0.00	0.00	38064.64	0.00	0.00	0.00	0.00	0.00	442.35	0.00	1.31	2.81	0.00	1163.95	
Jun-21	56589.31	1812.39	0.00	0.00	54776.92	0.00	0.00	0.00	0.00	0.00	353.07	0.02	1.10	1.37	0.00	1456.83	
Jul-21	18264.19	2544.22	0.00	0.00	15719.97	0.00	0.00	0.00	0.00	0.00	383.64	0.00	1.55	3.36	0.00	2155.67	1
Aug-21	7959.53	2028.39	4150.75	0.00	1780.39	0.00	0.00	0.00	0.00	0.00	326.91	0.00	1.28	1.40	0.00	1698.80	1
Sep-21	32389.58	2259.89	30129.69	0.00	0.00	0.00	0.00	0.00	0.00	0.00	269.75	0.00	1.99	2.68	0.00	1985.47	1
Oct-21	34559.10	2034.74	17144.35	0.00	15380.01	0.00	0.00	0.00	0.00	0.00	289.21	0.00	1.04	2.83	0.00	1741.66	1
Nov-21	34821.07	2353.58	6551.45	0.00	25916.04	0.00	0.00	0.00	0.00	0.00	164.09	0.00	1.27	3.80	0.60	2183.82	
Dec-21	10648.02	2282.17	8365.85	0.00	0.00	0.00	0.00	0.00	0.00	0.00	125.27	0.00	1.54	0.69	0.00	2154.67	
Jan-22	6238.85	2367.85	3871.00	0.00	0.00	0.00	0.00	0.00	0.00	0.00	130.89	0.00	1.43	1.76	0.00	2233.77	
Feb-22	6654.84	1294.33	5360.51	0.00	0.00	0.00	0.00	0.00	0.00	0.00	158.11	0.00	0.51	0.00	0.00	1135.71	1
Mar-22	27279.95	1820.78	25459.17	0.00	0.00	0.00	0.00	0.00	0.00	0.00	162.33	0.00	0.81	0.85	0.00	1656.79	1
Apr-22	15402.21	1792.21	13610.00	0.00	0.00	0.00	0.00	0.00	0.00	0.00	36.78	0.00	0.62	3.11	0.00	1751.70	1
May-22	8425.54	2151.70	6273.84	0.00	0.00	0.00	0.00	0.00	0.00	0.00	83.12	0.00	0.61	1.47	0.00	2066.50	1
Jun-22	8171.01	2700.44	5470.57	0.00	0.00	0.00	0.00	0.00	0.00	0.00	192.21	0.00	1.66	1.91	0.00	2504.66	1
Jul-22	5804.34	2575.55	3228.79	0.00	0.00	0.00	0.00	0.00	0.00	0.00	238.36	0.00	1.56	4.87	0.00	2330.75	l
Aug-22	11860.09	2557.97	9302.12	0.00	0.00	0.00	0.00	0.00	0.00	0.00	138.66	0.00	0.92	4.03	0.00	2414.36	
Sep-22	14721.29	2391.62	12329.67	0.00	0.00	0.00	0.00	0.00	0.00	0.00	155.67	0.00	0.52	5.72	0.00	2229.71	1
Oct-22	12307.08	2428.20	9878.88	0.00	0.00	0.00	0.00	0.00	0.00	0.00	15.57	0.00	0.50	0.73	0.00	2411.40	
Nov-22	16034.69	2332.38	13702.31	0.00	0.00	0.00	0.00	0.00	0.00	0.00	83.73	0.00	1.07	1.24	0.00	2246.34	
Dec-22	21702.52	1944.12	19758.40	0.00	0.00	0.00	0.00	0.00	0.00	0.00	14.41	0.00	0.81	1.96	0.00	1926.94	
Jan-23	14065.32	1261.42	12803.90	0.00	0.00	0.00	0.00	0.00	0.00	0.00	0.00	0.00	0.66	1.54	0.00	1259.22	1
Feb-23	17813.51	1729.85	16083.66	0.00	0.00	0.00	0.00	0.00	0.00	0.00	0.00	0.00	1.43	1.83	0.00	1726.59	
Mar-23	14767.87	2148.99	12618.88	0.00	0.00	0.00	0.00	0.00	0.00	0.00	0.00	0.00	0.96	3.68	0.00	2144.35	ļ
Apr-23	13579.71	1411.83	12167.88	0.00	0.00	0.00	0.00	0.00	0.00	0.00	0.00	0.00	0.80	3.06	0.00	1407.97	ļ
May-23	9704.79	1744.90	7959.89	0.00	0.00	0.00	0.00	0.00	0.00	0.00	7.05	0.00	0.32	4.02	0.00	1733.51	ļ
Jun-23	8426.09	1558.40	6867.69	0.00	0.00	0.00	0.00	0.00	0.00	0.00	10.74	0.00	1.17	2.17	0.00	1544.32	ŀ
Jul-23	7550.66	1632.72	5917.94	0.00	0.00	0.00	0.00	0.00	0.00	0.00	13.05	0.00	1.46	2.62	0.00	1615.59	ļ
Aug-23	9846.51	1561.03	8285.48	0.00	0.00	0.00	0.00	0.00	0.00	0.00	0.00	0.00	0.43	2.70	0.00	1557.90	L
Sep-23	12162.88	1393.05	10769.82	0.00	0.00	0.00	0.00	0.00	0.00	0.00	0.00	0.00	1.72	1.63	0.00	1389.71	L
Oct-23	13388.21	1474.11	11914.10	0.00	0.00	0.00	0.00	0.00	0.00	0.00	0.00	0.00	1.00	5.02	0.00	1468.09	L
Nov-23	19026.41	2051.04	16975.38	0.00	0.00	0.00	0.00	0.00	0.00	0.00	204.20	0.00	0.20	6.40	0.00	1840.23	ŀ
Dec-23	18201.46	1789.64	16411.82	0.00	0.00	0.00	0.00	0.00	0.00	0.00	15.31	0.00	0.00	4.38	0.00	1769.95	l
Jan-24	12172.20	1237.78	10934.42	0.00	0.00	0.00	0.00	0.00	0.00	0.00	0.00	0.00	0.29	1.91	0.00	1235.58	ļ
Total	1631078.57	83899.59	462576.61	0.00	1084602.38	0.00	0.00	0.00	0.00	0.00	8918.18	0.75	52.51	122.93	4.80	74800.41	1

Total C&D waste generated

Total C&D waste generated (excluding excavated materials) Total recycled C&D waste % of recycled C&D waste for BEAM Plus MA10 or MA11

1631078.57 tonne 83899.59 tonne 9094.38 tonne 10.84 %

a1=b+c+d+e+f+g+h+i+j+k+l+m a2=c+d+e+f+g+h+i+j+k+l+m a3=c+d+e+h+i+j+k a4=a3/a2 x 100%

(1) Metal, paper & plastic were collected by recycler. Notes:

(2) The performance target of waste recycling are specified in the Contract.

(3) The waste flow table shall also include C&D materials that are specified in the Contract to be imported for use at the Site.

(4) Plastics refer to plastic bottles/ containers, plastic/ foam from packaging material.

(5) Broken concrete for recycling into aggregates.

(6) Excavated materials/waste will NOT be considered as part of construction waste. It should be excluded in the calculation.

(7) Disposal of inert waste to public fill or sorting facilities will NOT be considered as recycled waste.

(8)Disposal record for November 2023 and December 2023 have been updated according to the latest information from contractor in January 2024.

(9)Recycling record for metals, papers and plastics have been updated according to the latest information from contractor in January 2024.

Company: Hip Hing Construction Co., Ltd.

Monthly Summary Waste Flow Table

			Accumu	lated Quantities	of Inert C&D	Materials Gen	erated		A	ccumulated Q	uantities of Nor	n-inert C&D W	astes Genera	ated Monthly
		Total	(a)	(b)	(c)	(d)	(e)	(f)	(g)	(h)	(i)	(j)	(k)	(I)
Month	Total Quantities Generated	Quantities Generated (excluded excavated material)	Broken Concrete Recycled	Broken Concrete Diverted to Public Fill	Excavated Materials Reused in this Project	Excavated Materials Reused in other Projects	Excavated Materials Disposed as Public Fill	Mixed Wastes Diverted to Sorting Facility	Metals Recycled	Paper/ Cardboard Packaging Recycled	Timber/Wood Pallet Recycled	Plastics Recycled	Chemical Waste Collected	Others, e.g. General Refuse Disposed at Landfill
			(in'000 kg)	(in'000 kg)	(in'000 kg)	(in'000 kg)	(in'000 kg)	(in'000 kg)	(in'000 kg)	(in'000 kg)	(in'000 kg)	(in'000 kg)	(in'000 kg)	(in'000 kg)
Aug-21	0	0	0	0	0	0	0	0	0	0	0	0	0	0.00
Sep-21	1550.68	0.00	0	0	0	1550.68	0.00	0.00	0.00	0.00	0	0	0	0.00
Oct-21	3691.90	28.13	0	0	0	3663.77	0.00	0.00	13.17	0.00	0	0	0	14.96
Nov-21	5447.65	68.57	0	0	0	5309.20	69.88	6.05	32.40	0.00	0	0	0	30.12
Dec-21	400.90	180.45	0	0	0	63.20	157.25	0.00	138.58	0.00	0	0	0	41.87
Jan-22	1454.58	288.36	0	0	0	493.40	672.82	27.52	245.57	0.00	0	0	0	15.27
Feb-22	241.23	207.42	0	0	0	0.00	33.81	4.65	177.65	0.05	0	0	0	25.07
Mar-22	1717.06	373.58	0	0	0	0.00	1343.48	89.56	265.79	0.00	0	0	0	18.23
Apr-22	1657.01	788.84	0	0	0	0.00	868.17	87.83	684.33	0.00	0	0	0	16.68
May-22	1260.80	124.46	0	0	0	0.00	1136.34	102.49	21.97	0.00	0	0	0	0.00
Jun-22	464.11	77.27	0	0	0	0.00	386.84	55.75	21.43	0.09	0	0	0	0.00
Jul-22	813.76	98.52	0	0	0	0.00	715.24	58.30	32.29	0.00	0	0	0	7.93
Aug-22	442.84	55.11	0	0	0	0.00	387.73	54.95	0.00	0.16	0	0	0	0.00
Sep-22	786.99	91.80	0	0	0	0.00	695.19	91.80	0.00	0.00	0	0	0	0.00
Oct-22	1428.67	157.88	0	0	0	0.00	1270.79	154.05	0.00	0.00	0	0	0	3.83
Nov-22	2134.86	174.01	0	0	0	0.00	1960.85	147.07	0.00	0.63	0	0	0	26.31
Dec-22	864.13	212.59	0	0	0	0.00	651.54	198.44	0.00	0.00	0	0	0	14.15
Jan-23	885.60	135.88	0	0	0	0.00	749.72	133.59	0.00	0.00	0	0	0	2.29
Feb-23	1286.59	225.50	0	0	0	0.00	1061.09	181.53	24.35	0.52	0	0	0	19.10
Mar-23	691.22	253.47	0	0	0	0.00	437.75	149.17	71.86	0.16	0	0	0	32.28
Apr-23	3744.20	56.11	0	0	0	0.00	3688.09	30.39	0.00	0.28	0	0	0	25.44
May-23	2344.73	127.50	0	0	0	0.00	2217.23	121.58	0.00	0.00	0	0	0	5.92
Jun-23	184.99	84.02	0	0	0	0.00	100.97	82.67	0.00	0.00	0	0	0	1.35
Jul-23	465.69	79.17	0	0	0	0.00	386.52	74.46	0.00	0.00	0	0	0	4.71
Aug-23	92.13	92.13	0	0	0	0.00	0.00	83.60	0.00	0.00	0	0	0	8.53
Sep-23	114.83	101.37	0	0	0	0.00	13.46	94.65	0.00	0.20	0	0	0	6.52
Oct-23	143.00	121.62	0	0	0	0.00	21.38	112.81	0.00	0.16	0	0	0	8.65
Nov-23	106.87	106.87	0	0	0	0.00	0.00	98.35	0.00	0.00	0	0	0	8.52
Dec-23	169.09	43.68	0	0	0	0.00	125.41	42.12	0.00	0.00	0	0	0	1.56
Jan-24	339.23	24.43	0	0	0	0.00	314.80	22.15	0.00	0.00	0	0	0	2.28
Total	34586.11	4354.31	0	0	0	11080.25	19026.14	2283.38	1729.39	2.24	0.00	0.00	0.00	337.73

Total C&D Waste generated				34586.11	Tons
Total C&D waste generated (Excl	uded excavated materials)			4354.31	Tons
Total C&D waste recycled				1731.64	Tons
Waste Recycling Rate =	(a) + (g) + (h) + (i) + (j)	X 100%	=	39.77%	
	(a) + (b) + (f) + (g) + (h) + (i) + (j) + (l)	X 100%	-	33.7770	

Note:

For BEAM Plus certification scheme, excavated materials are excluded from the calculation of the waste reduction rate Record with Underlined indicated updated content

Appendix J. Environmental Licences and Permits

Item No.	Type of Permit / Licence	Reference No.	Application Date	Valid from	Valid until	Remark
1	Environmental Permit under EIAO	EP-544/2017	21 Aug 2017	8 Sep 2017	N/A	Issued
2	Construction Dust Notification under APCO	441733	25 Jan 2019	29 Jan 2019	N/A	N/A
3	Construction Waste Disposal Account (Main)	7033182	12 Feb 2019	12 Feb 2019	N/A	N/A
4	Registration as a Chemical Waste Producer	WPN5213- 286-H3906-02	29 Jan 2019	12 Feb 2019	N/A	N/A
5	Discharge Licence under WPCO	WT00034082- 2019	12 Jun 2019	26 Jun 2019	30 Jun 2024	Issued
6	Construction Noise Permit (Construction Works, Northern Site)	GW-RE1253- 23	28 Sep 2023	30 Oct 2023	29 Jan 2024	Superseded by GW- RE1677-23 on 30 Jan 2024
7	Construction Noise Permit (Special Shing Kai Road)	GW-RE1255- 23	3 Oct 2023	1 Nov 2023	31 Jan 2024	Superseded by GW- RE1554-23 on 2 Jan 2024
8	Construction Noise Permit (Construction Works, Barging Point)	GW-RE1442- 23	3 Nov 2023	21 Nov 2023	20 May 2024	Issued
9	Construction Noise Permit (Construction Works, Southern Site)	GW-RE1507- 23	15 Nov 2023	6 Dec 2023	5 Apr 2024	Issued
10	Construction Noise Permit (Special Shing Kai Road)	GW-RE1554- 23	29 Nov 2023	2 Jan 2024	28 Mar 2024	Issued
11	Construction Noise Permit (Construction Works, Northern Site)	GW-RE1677- 23	19 Dec 2023	30 Jan 2024	29 Apr 2024	Issued

Table J.1: Summary of Environmental Licences and Permits Status (KTSP)

Item No.	Type of Permit / Licence	Reference No.	Application Date	Valid from	Valid until	Remark
1	Environmental Permit under EIAO	EP-544/2017	21 Aug 2017	8 Sep 2017	N/A	Issued
2	Construction Dust	458255	17 Jul 2020	17 Jul 2020	N/A	N/A
	Notification under APCO	470045	29 Jul 2021	29 Jul 2021	N/A	N/A
3	Construction Waste Disposal Account (Main)	7041267	29 Jul 2021	11 Aug 2021	N/A	Issued
4	Registration as a Chemical Waste Producer	WPN5211- 286-H1103- 23	29 Jul 2021	24 Aug 2021	N/A	Issued
5	Discharge Licence under WPCO	WT00039490 -2021	6 Aug 2021	9 Nov 2021	30 Nov 2026	Issued
6	Construction Noise Permit	GW-RE1181- 23	13 Sep 2023	2 Nov 2023	1 May 2024	Issued

Table J.2: Summary of Environmental Licences and Permits Status (H/O Development)

Appendix K. Environmental Mitigation Measures Implementation Status

Air Quality – Recommended Mitigation Measures

Air Quality Mitigation Measures during construction		entation Itus
	KTSP	H/O
Good housekeeping to minimize dust generation, e.g. by properly handling and storing dusty materials	\checkmark	\checkmark
• Store cement in shelter with 3 sides and the top covered by impervious materials if the stack exceeds 20 bags	\checkmark	\checkmark
 Cement delivered in bulk should be stored in a closed silo fitted with an audible high level alarm which is interlocked with the material filling line and no overfilling is allowed 	N/A	N/A
 Loading, unloading, transfer, handling or storage of bulk cement should be carried out in a totally enclosed system or facility, and any vent or exhaust should be fitted with an effective fabric filter or equivalent air pollution control system 	~	✓
 Dusty materials (e.g. debris) should be wetted by misting / water-spraying before any loading, unloading, transfer or transport operation 	√	✓
 Any skip hoist for material transport should be fully enclosed by impervious sheeting 	✓	\checkmark
 Surfaces where any pneumatic or power-driven drilling, cutting, polishing or other mechanical breaking operation takes place should be sprayed with water or a dust suppression chemical continuously 	Ρ	✓
 Any area that involves demolition activities should be sprayed with water or a dust suppression chemical immediately prior to, during and immediately after the activities to maintain the entire surface wet 	~	✓
 Excavation area should be minimized as far as possible 	✓	✓
 Stockpile of dusty materials should not be extended beyond the pedestrian barriers, fencing or traffic cones 	✓	~
• Excavated or stockpile of dusty material should be covered entirely by impervious sheeting or sprayed with water to maintain the entire surface wet, and then removed, backfilled or reinstated where practicable within 24 hours of the excavation or unloading	✓	~
 Dusty materials remaining after a stockpile is removed should be wetted with water and cleared from the surface of roads 	✓	~
 Properly fitted side and tail boards are necessary for any vehicle with open load area 	\checkmark	\checkmark
 While transporting materials that potentially create dust (e.g. debris), materials should not be loaded higher than side and tail boards, and should be fully covered by tarpaulin or similar materials which extent at least 300 mm over the edges of the side and tail boards to prevent leakage. 	✓	✓
 Limit the maximum vehicle speed within the site to 10km/hr 	\checkmark	\checkmark
 Haulage and delivery vehicles should be confined to designated roads 	√	✓
 Every main haul road should either be 1.) paved with concrete and kept clear of dusty materials, or 2.) sprayed or watered to maintain the entire road surface wet 	Р	✓
 All on-site unpaved roads should be compacted and kept free of lose materials as possible 	✓	✓
 Provide vehicle washing (e.g. wheel washing bay & high pressure water jet where practicable) at every vehicle exit point for cleaning vehicle body and wheels 	✓	~
 The vehicle washing area and the road between washing area and site exit should be paved with concrete, bituminous or other hardcores 	√	~
• The portion of any road leading only to construction site that is within 30m of a vehicle entrance or exit should be kept clear of dusty materials.	√	~
 Dusty materials on every vehicle's body and wheels should be removed in washing area before leaving the site 	✓	~

Air Quality Mitigation Measures during construction		entation atus
	KTSP	H/O
Regular maintenance of all plant equipment	\checkmark	\checkmark
 Throttle down or switch off unused machines or machine in intermittent use 	✓	\checkmark
 If the site is adjacent to area where accessible to the public (e.g. road and service lane etc.), hoarding of not less than 2.4 m high from ground level should be erected along the adjoining the entire length of that portion of the site boundary, except for a site entrance or exit. The hoarding should be well maintained throughout the construction period. 	~	~
 Where a scaffolding is erected around the perimeter of a building under construction, effective dust screens, sheeting or netting should be provided to enclose the scaffolding from the ground floor level of the building, or a canopy should be provided from the first floor level up to the highest level of the scaffolding 	~	N/A
 Exposed earth should be properly treated by compaction, turfing, hydroseeding, vegetation planting or sealing with latex, vinyl, bitumen, shortcrete or other suitable surface stabiliser within six months after the last construction activity on the construction site or part of the construction site where the exposed earth lies 	~	~
Carry out air quality monitoring throughout the construction period	✓	✓
 Carry out weekly site inspection to audit the implementation of mitigation measures 	✓	\checkmark
 Regular watering once per hour on exposed worksites and haul road with an equivalent intensity of not less than 1.3L/m3 to achieve 91.7% dust removal efficiency. 	✓	✓
 Provision of electrical vehicle (EV) charging facilities in at least one-third of the car parking spaces for private cars. Provision of EV charging enabling facilities in all car parking spaces provided for private cars. 	√	N/A
Non-Road Mobile Machinery (NRMMs)		
 All NRMMs operated on-site are approved or exempted (as the case may be) and affixed with the requisite approval/exemption labels under the Air Pollution Control (Non-road Mobile Machinery) (Emission) Regulation or are in the process of application for such approval/exemption during the relevant grace period. 	Ρ	~

Noise – Recommended Mitigation Measures

Noise Mitigation Measures during construction	Impleme State	
	KTSP	H/O
 Adopt good site practice, such as throttle down or switch off equipment unused or intermittently used between works 	\checkmark	✓
 Regular maintenance of equipment to prevent noise emission due to impair 	√	√
 Position mobile noisy equipment in locations away from NSRs and point the noise sources to directions away from NSRs 	✓	✓
Use silencer or muffler for equipment	✓	\checkmark
Make good use structures for noise screening	✓	✓
 Use Quality Powered Mechanical Equipment (QPME) and quiet equipment which produces lower noise level. 	✓	✓
• Erect movable noise barrier of 3m height to shed large plant equipment (e.g. breaker, backhoe & mobile crane) or hand-held items (e.g. poker, wood saw, power rammer & compactor) near low-rise NSR. Where necessary, special design (e.g. with noise absorbing material or bend top) should be adopted. The barrier's length should be at least five times greater than its height, and the minimum surface density is 10 kg/m2. Alternatively, acoustic shed, enclosure or silencer (for generator, air compressor and concrete pump) or acoustic mat (for piling) can be adopted.	4	N/A
 Carry out regular site inspection to audit the implementation of mitigation measures 	\checkmark	✓
 Carry out noise monitoring throughout the construction period 	\checkmark	✓

Water Quality – Recommended Mitigation Measures

Water Quality Mitigation Measures during construct	tion	Impleme State	
		KTSP	H/O
Practices outlined in ProPECC PN 1/94 Construction Site I	Drainage should be adopted.	\checkmark	\checkmark
 Install perimeter channels in the works areas to intercept ru commencement of any earthwork 	noff from boundary prior to the	√	√
 To prevent storm runoff from washing across exposed soil provided. 	surfaces, intercepting channels should be	✓	√
 Drainage channels are required to convey site runoff to sar of regular cleaning and maintenance to ensure the normal construction period. 		√	~
 Any practical options for the diversion and realignment of d engineering and environmental requirements 	rainage should comply with both	\checkmark	~
 Minimum distances of 100 m should be maintained betwee runoff and the existing WSD saltwater intake and EMSD co 		✓	√
 The following good site measures should be adopted for the operated by the MTR SCL Project: - All vessels should be maintained between vessels and the seabed in all tide con generated by turbulence from vessel movement or propelle All hopper barges should be fitted with tight fitting seals to 	sized so that adequate clearance is ditions, to ensure that undue turbidity is not r wash.	N/A	N/A
of material. - Construction activities should not cause foam, oil, grease to be present on the water within the site.	scum, litter or other objectionable matter		
 Loading of barges and hoppers should be controlled to pr surrounding water. 	event splashing of material into the		
- Barges or hoppers should not be filled to a level that will o water during loading or transportation.	ause the overflow of materials or polluted		
• The runoff and wastewater generated from the works areas standards listed in the TM-DSS.	s should be treated so that it satisfies all the	\checkmark	✓
Reuse and recycling of the treated effluent from constructi	on site runoff.	✓	✓
 Weekly site audit should be carried out to check the imple water quality impact mitigation measures throughout const. 		√	√
• The construction programme should be properly planned t seasons.	o minimise soil excavation, if any, in rainy	\checkmark	✓
Any exposed soil surfaces should be properly protected to	minimise dust emission.	✓	\checkmark
 In areas where a large amount of exposed soils exist, earth 	bunds or sand bags should be provided.	\checkmark	√
 Exposed stockpiles should be covered with tarpaulin or implication 	pervious sheets at all times.	\checkmark	\checkmark
 The stockpiles of materials should be placed at locations a avoid releasing materials into the water bodies. 	way from any stream courses so as to	√	√
 Final surfaces of earthworks should be compacted and pro 	tected by permanent work.	✓	\checkmark
 Haul roads should be paved with concrete and the tempora stone or gravel, wherever practicable. 	ry access roads protected using crushed	\checkmark	✓
• Wheel washing facilities should be provided at all site exits would not be carried out of the works areas by vehicles.	to ensure that earth, mud and debris	✓	✓
 Good site practices should be adopted to keep the site dry litter on the construction sites. 	and tidy, such as clean the rubbish and	√	✓
Adequate temporary site drainage and pumping should be	provided, if necessary.	✓	✓
 Provide sufficient temporary toilets in the works areas. The from any watercourse. A licensed waste collector should be a regular basis. 		✓	√
 Notices should be posted at conspicuous locations to remissewage or wastewater into the nearby environment during 		✓	√

Water Quality Mitigation Measures during construction	Impleme Stat	
	KTSP	H/O
 Contractor must register as a chemical waste producer if chemical wastes would be produced from the construction activities. The Waste Disposal Ordinance (Cap 354) and its subsidiary regulations in particular the Waste Disposal (Chemical Waste) (General) Regulation should be observed and complied with for control of chemical wastes. 	✓	✓
 Any service shop and maintenance facilities should be located on hard standings within a bunded area, and sumps and oil interceptors should be provided. Maintenance of vehicles and equipment involving activities with potential for leakage and spillage should only be undertaken within the areas appropriately equipped to control these discharges. 	✓	~
Clean the construction sites on a regular basis.	✓	✓
 Oil interceptor in car parking area shall be designed and constructed according to Practice Note for Authorized Persons, Registered Structural Engineers and Registered Geotechnical Engineers, APP- 46 (PNAP 124) 	✓	N/A
 Provide two sequential storage tanks to contain surface water with residual fertilizers and pesticides and third holding tank for incidental rainstorm 	N/A	N/A
Sewerage and Sewage Treatment Implications		
 Implementation of Sewer No. 1 and Sewer No.2 as proposed in Sections 7.2.2 - 7.2.3 of the EIA Report 	\checkmark	\checkmark

Waste Management – Recommended Mitigation Measures

Waste Management Mitigation Measures during construction	Impleme State	
	KTSP	H/O
 Inert C&D materials (or public fills) will be used to form the ramps and other filling area as far as civil engineering design permits. 	✓	√
 The contractor should formulate waste management measures on waste minimization, storage, handling and disposal in a Waste Management Plan as part of Environmental Management Plan. 	√	~
 Adopt good site practice as follows: Provide training to workers on site cleanliness, waste management (waste reduction, reuse and recycle) and chemical handling procedures Provide sufficient waste collection points and regular removal Cover waste materials with tarpaulin or in enclosure during transportation Maintain drainage systems, sumps and oil interceptors 	Ρ	Ρ
 Sort out chemical waste for proper handling and treatment onsite or offsite Adopt waste reduction measures as follows: Allocate area/containers for sorting, recovering and storing waste for reuse, recycle or disposal (e.g. demolition debris and excavated materials, general refuse like aluminium cans.) Remove waste from the Site for sorting once generated if no suitable space can be identified. Allocate area for proper storage of construction materials to prevent contamination Minimize wastage through careful planning and avoiding over-purchase of construction materials 	~	~
 Store waste materials properly as follows: Avoid contamination by proper handling and storing waste Prevent erosion by covering waste Apply water spray on excavated materials Maintain and clean storage area regularly Sort and stockpile different materials at designated location to enhance reuse 	~	✓
 Apply for relevant waste disposal permits in accordance with the Waste Disposal Ordinance (Cap. 354), Waste Disposal (Charges for Disposal of Construction Waste) Regulation (Cap. 345) and the Land (Miscellaneous Provisions) Ordinance (Cap. 28), Dumping at Sea Ordinance (Cap. 466). 	~	✓
Hire licensed waste disposal contractors for waste collection and removal. Dispose waste at licensed waste disposal facilities.	√	✓
 Implement trip-ticket system for recording the amount of waste generated, recycled and disposed, including chemical wastes 	✓	√

Waste Management Mitigation Measures during construction	Implemer State	
	KTSP	H/O
 Reduce water content in wet spoil generated from piling work by mixing with dry materials. Only dispose treated spoil with less than 25% dry density to Public Fill Reception Facilities 	\checkmark	√
 Dispose dry waste or waste with less than 70% water content by weight to landfill 	\checkmark	\checkmark
 Follow the Code of Practice on the Packaging, Labelling and Storage of Chemical Waste as follows: Store chemical wastes with suitable containers. Seal and maintain the container to avoid leakage or spillage during storage, handling and transport Label chemical waste containers in both English and Chinese with instructions in accordance to Schedule 2 of the Waste Disposal (Chemical Waste) (General) Regulation The container capacity should be smaller than 450 litres unless agreed by the EPD 	~	V
 Comply with the requirement of the chemical storage area: Store only chemical waste and label clearly the chemical characters of the waste Have at least 3 sides enclosed and protected from rainfall with cover Provide sufficient ventilation Have impermeable floor and has bunds to contain 110% of the capacity of the largest container or 20% of the total volume of the stored waste in the area, whichever is larger 	Р	✓
 Adequately spaced incompatible materials Transfer used lubricants, waste oils and other chemicals to oil recycling companies, if possible, and 	✓	✓
 empty oil drums for reuse or refill. No direct or indirect discharge is permitted Hire licensed chemical waste disposal contractors for waste collection and removal. Dispose chemical waste at the approved Chemical Waste Treatment Centre at Tsing Yi or other licensed facility 	√	✓
• Hire reputable waste collector to separately collect and dispose general refuse from other wastes. Cover the waste to prevent being blown away	\checkmark	~
 The hauling of C&D materials shall follow established environmental mitigation measures as stated in Practice Note for Registered Contractors No. 17 "Control of Environmental Nuisance from Construction Sites" issued by the Buildings Department 	✓	~
 Provide recycling bins for sorting out recyclables for collection by recycling companies. Non- recyclables should be removed to designated landfills every day by licensed collectors to prevent environmental and health nuisance. 	~	~
• Organize training and reminders to site staff on waste minimization through avoidance and reduction, reusing and recycling	\checkmark	~
 Bentonite slurry which will not be reused shall be disposed of from the Site as soon as possible. Residual used dewatered bentonite slurry should be disposed to a public filling area and liquid bentonite slurry if mixed with inert fill material should be disposed to a public filling area. 	N/A	N/A
If chemical wastes were to be produced at the construction site, the Contractor would be required to register with the EPD as a Chemical Waste Producer, and to follow the guidelines stated in the Code of Practice on the Packaging, Labelling and Storage of Chemical Wastes. Good quality containers compatible with the chemical wastes should be used, and incompatible chemicals should be stored separately. Appropriate labels should be securely attached on each chemical waste container indicating the corresponding chemical characteristics of the waste such as explosive, flammable, oxidizing, irritant, toxic, harmful, corrosive, etc. The Contractor shall use a licensed collector to transport the chemical wastes.	V	✓
 The licensed collector shall deliver the waste to the Chemical Waste Treatment Centre at Tsing Yi, or other licensed facility, in accordance with the Waste Disposal (Chemical Waste) (General) Regulation 		
 Carry out weekly site inspection to check the implementation status of the recommended waste management measures. 	\checkmark	~
 The barging of C&DM for this Project shall use the existing Kai Tak Barging Facility (KTBF), or otherwise approved by the Director. 	N/A	N/A

Ecology – Recommended Mitigation Measures

Ecology Mitigation Measures during construction	Implementation Status	
	KTSP	H/O
 Erection of hoarding, fencing or provision of clear demarcation of work zone 	\checkmark	\checkmark
 Designate areas for placement of equipment, building materials and wastes away from drainage channels 	\checkmark	✓
 Carry out weekly site inspection to check the implementation status and the effectiveness of the proposed mitigation measures 	\checkmark	√

Landscape and Visual – Recommended Mitigation Measures

andscape and Visual Mitigation Measures during construction		ntation us
	KTSP	H/O
 Construction Lighting Control All security floodlights for construction sites should be equipped with adjustable shields, frosted diffusers and reflective covers, and be controlled to minimize light pollution and night-time glare to the visual sensitive receivers (VSRs). 	✓	~
 Temporary Landscape Treatments Including vertical greening, pot planting and application of green roofing to site offices, Hydroseeding of site formation areas and short term greening of site boundaries and land not immediately developed. 	V	N/A
 Decoration of Hoarding Erection of screen hoardings should be designed appropriately to be compatible with the existing urban context, either brightly and imaginatively or with visually unobtrusive design and colours where more appropriate. 	V	✓
 All security floodlights for construction sites shall be equipped with adjustable shield, frosted diffusers and reflective covers, and be carefully controlled to minimize light pollution and night-time glare to nearby receivers 	~	√
Site inspection should be undertaken once every two weeks.	✓	✓
 Compensatory Tree Planting A new parkland area is created in the project development to be used for the implementation of compensatory tree planting to offset the net loss of key landscape resources. It is recommended that 340 trees be planted in this regard and a compensatory tree planting proposal outlining the locations of tree compensation will be submitted separately in seeking relevant government department's approval in accordance with DEVB TC No.7/2015. 	V	N/A

Other – Recommended Mitigation Measures

 Relevant environmental permits/licences should be posted at all vehicle entrances/exits. 	\checkmark	\checkmark

Legend:

\checkmark	Implemented
×	Not implemented
Р	Partially implemented
N/A	Not applicable

Appendix L. Statistics on Environmental Complaints, Notification of Summons and Successful Prosecutions

 Table L.1: Statistics on Environmental Complaints, Notifications of Summons and

 Successful Prosecutions

Reporting Period	Complaints	Notifications of Summons	Successful Prosecutions
This reporting period (Jan 2024)	1	0	0
From commencement data of construction to end of reporting month	34	0	0

Appendix M. Complaint Investigation Report

Complaint	Investigation	Report
Complaint	mesugation	Report

RECEIPT OF COM	PLAINT		Ref: COM_0034
Date:	2 January 2024		
Time:	9:25		
From:	Public complaint referred by EPD		
Via:	email by contractor representative		
Contact no.:	-		
COMPLAINANT			
Name:	-	Address:	-
Contact no.:	-		
DETAILS OF COM	IPLAINT		
Date:	29 December 2023		
Time:	-		
Parameter:*	Dust Noise Water Other (spe	xcify) :	
Description:			
-	e nuisance from the Construction site of The Kai vork fulfill the relevant environmental legislatio	-	-
	RESULT & RESPONSE		
ET, IEC and SOR n			
Investigation condu	-		
Result of investigati	on:		
	tion was carried out with the contractor at site a	rea near Muk Ta	i Street on 3 January 2024, the results of
investigation were s	ummarized as following:		
According to the info	ormation from contractor there was no nighttime	work at site area	near Muk Tai Street during the complaint
period. All construct	tion works carried out on site have strictly follow	wed the Construc	tion Noise Permit requirement. The CNP
for the construction information. (Photos	works at northern site (site area closest to the M s 5a and 5b).	luk Tai Street) ef	fective in December 2023 is attached for
	carried out regular site inspections at Kai Tak S		
	recommended in EIA's Environmental Mitigati spection. The complaint has been replied by co		
C			
	neasure had been implemented to prevent possil		
	ctors had been reminded to switch off all power poontractor meetings. (Photo 2)	red mechanical e	quipment every day after finish working
2. A memo t	o subcontractors has been issued with the latest		
	n night shift team will patrol the north site area e hoto 4a and 4b)	very day to ensur	e all unnecessary construction equipment
	ruction noise mitigation measures at the Kai Tal	s Sports Park hav	e been implemented and maintained. All
	carried out have been fulfilling the relevant en	vironmental legi	slations and their subsidiary regulations
during the concerned	a perioa.		

RECOMMENDA	TIONS / MITIGATION MEASURES /	ACTIONS	
 All subcontractor subcontractor mee A memo to sub Technician nigl off. (Photo 4a and 	contractors has been issued with the late at shift team conduct patrol at the site a 4b) of construction noise mitigation measu	owered mechanical equipments est Construction Noise Permi rea every day to ensure all u	t requirement. (Photo 3). nnecessary construction equipment are
Prepared by:	Sunny Chan	Title:	Environmental Team Leader
Signature:	Sumy Chan	Date:	18 January 2024

Attachment:

1. Photo Records of Environmental Measure Implemented

Photo Record:





Photo 1a and 1b: Regular site inspection with contractor on 3 January 2024.





Photo 2: Subcontractors had been reminded to switch off all powered mechanical equipment every day after finish working during subcontractor meetings.

備忘錄			
致 : 各分判	商	日期:	24/10/2023
由 : 缝像克		工程編號:	KT201901
地 盤: 戲德體	育固項目	檔案编號:	S28271/KT201901-Y03/WKC/SYY
	有關北區。	建築噪音許可請	建更新事宜
環境保護署已	1.於 2023 年 10 月 1	6日更新北區建築	§噪音許可證, 並於 2023 年 10 月 30
日晚7時正起生3	t,有效至 2024 年(01月29日晚上1	2時正。現轉意提醒 贵司必须巅格
進守有關要求,力	化其注意必须遵守摘	動設備之組合以	及許可建築工程所包括之範圍。 環
境保護署表示為出	七一步降低建築工程	對政德區居民造;	成滋擾,是次更新之兆區建築噪音許
可证规限使用换数	的设備之時間將會作	出以下變動:	
			(包括星期日)時,認可之機動設備起
	与简将会改由早上9	the second se	and a second sec
	《假日以外的日子·: 1 點)·	認可之機動設備大	近動時間維持不變(即由下午7點至晚
我司以随本函	附上最新建築嗓音1	件可證以供參考。	请 費司務必了解許可證之要求。
			库保進行的工序、所使用機動設備類
形、數量及其使用	位置符合建築噪音	許可證內的條款	 根據分判合約,在分判合約有試期
間,政府所修定之	新法创及分判合约	所遗漏最已實行。	之法例,分判商亦領一律遵守。如有
違反相關條例而導	致總承建商遭受檢	控或導致任何損害	失,一切費用及罰款將由分判商承擔
如我司發現費司有	這規情況,將不作。	另外警告而嚴懲习	6個, 戰希註意。
			協興工程有限公司
			Cio
			鐘偉克

requirement.





Photo 4a and 4b: Technician night shift team conduct patrol at the site area every day to ensure all unnecessary construction equipment are off.

M MOTT MACDONALD

Environmental Monitoring and Audit

		÷.			FORM 3		[r	eg.5(a)]
				NOISE (CONTROL ORDI	NANCE		i a G
					(Chapter 400)			
					SECTION 8(9)			
			CONCEPTI	CTION NOV			UEDED	
			MECHANICAL CONSTRUCTION	L EQUIPMEN ON WORK O	E PERMIT FOR T T FOR THE PUR THER THAN PER F PRESCRIBED O	POSE OF CARR CUSSIVE PILIN	YING OUT IG AND/OR	
	CO	NSTRUCT	TION NOISE PERM	AIT NO. GW	-RE1253-23			
			G ENGINEERING C	······				
	powe prese	ered mechan cribed constr	ical equipment for the uction work, subject to	purpose of carryin the conditions set	h section 8 of the Noise ag out construction wor out below. The carryin and in a prosecution for	k other than percussion of construction	ve piling and/or the	e carrying out of
					CONDITIONS			
				. 26	CONDITIONS		1	
	1.		이 가장 옷 이 이 것 같아? 요청 한 이 것 못한 이야?		ment and/or prescribed Park (North), Kai Tak	2225 - 1250	be employed :	
		run adutese	. Construction site of	Kai Tak Sports	Taik (North), Kai Tak		Lot No.: -	
		The site hou	undamy that is the house	dam, of the area wil	thin which the powered i	nachanical aquinmont	may be used and th	a pracorihad
15	2. 3.	Powered Me	HOLE of the site falls * ¹ echanical Equipment of powered mechanical e		E a designated area. ay be used inside the sit	e boundary :		
-		Powered Me a. Items o <i>Ide</i>	echanical Equipment	equipment which m	nay be used inside the sit Descrip	e boundary : ntion of item of chanical equipment	× ×	No. of units
-		Powered Me a. Items o <i>Ide</i>	echanical Equipment of powered mechanical e entification code of item vered mechanical equipm	equipment which m	nay be used inside the sit Descrip	otion of item of	· · · ·	No. of units
- - -		Powered Me a. Items o <i>Ide</i>	echanical Equipment of powered mechanical e entification code of item vered mechanical equipm	equipment which m	nay be used inside the sit Descrip	otion of item of		No. of units
		Powered Me a. Items o <i>Ide</i>	echanical Equipment of powered mechanical e entification code of item vered mechanical equipm	equipment which m	ay be used inside the sit Descrip powered me	otion of item of		No. of units
		Powered Me a. Items of Idd pow	echanical Equipment of powered mechanical e entification code of item vered mechanical equipn (if applicable)	equipment which m of ment Refer to	aay be used inside the sit Descrip powered me o attached sheet	ption of item of chanical equipment		No. of units
		 Powered Mo a. Items of Idd. pow b. Validity 	echanical Equipment of powered mechanical c entification code of item vered mechanical equipm (if applicable)	equipment which m	aay be used inside the sit Descrip powered me o attached sheet se of the powered mecha	ption of item of chanical equipment	0000 hours	
		Powered Mo a. Items o <i>Idd</i> <i>pow</i> b. Validity Date a	echanical Equipment of powered mechanical c entification code of item vered mechanical equipm (if applicable) y of the construction noise and time of commencement	equipment which m	aay be used inside the sit Descrip powered me o attached sheet se of the powered mecha 30 October 2023	ntion of item of chanical equipment nical equipment: at	0000 hours	8
		Powered Me a. Items of <i>Idd</i> pow b. Validity Date a Days a	echanical Equipment of powered mechanical e entification code of item vered mechanical equipm (if applicable) y of the construction nois and time of commencement and hours : 0000-2400	equipment which m of ment Refer to se permit for the us ent :	aay be used inside the sit Descrip powered me o attached sheet se of the powered mecha 30 October 2023 holiday (including Sum	ntion of item of chanical equipment nical equipment: 	and 1900-2400 ho	surs on any day n
		Powered Me a. Items of <i>Idd</i> pow b. Validity Date a Days a being	echanical Equipment of powered mechanical e entification code of item vered mechanical equipm (if applicable) y of the construction nois and time of commencement and hours : 0000-2400 a general holiday [bu	equipment which m of ment Refer to se permit for the us ent :? 0 hours on general ut note condition	aay be used inside the sit Descrip powered me o attached sheet se of the powered mecha 30 October 2023	ntion of item of chanical equipment nical equipment: 	and 1900-2400 ho	surs on any day n
		Powered Me a. Items of <i>Idu</i> <i>pow</i> b. Validity Date a being power	echanical Equipment of powered mechanical e entification code of item vered mechanical equipm (if applicable) (of the construction nois and time of commencement and hours : 0000-2400 a general holiday [bu red mechanical equipment	equipment which m of ment Refer to se permit for the us ent :	ay be used inside the sit Descrip powered me o attached sheet se of the powered mecha 30 October 2023 holiday (including Sund 3.d.1. below for the op	ntion of item of chanical equipment nical equipment: 	and 1900-2400 ho which the use o	s ours on any day n f the above liste
		Powered Me a. Items of <i>Idu</i> <i>pow</i> b. Validity Date a being power	echanical Equipment of powered mechanical e entification code of item vered mechanical equipm (if applicable) y of the construction nois and time of commencement and hours : 0000-2400 a general holiday [bu	equipment which m of ment Refer to se permit for the us ent :	aay be used inside the sit Descrip powered me o attached sheet se of the powered mecha 30 October 2023 holiday (including Sum	ntion of item of chanical equipment nical equipment: 	and 1900-2400 ho	s ours on any day n f the above liste
		Powered Me a. Items of <i>Idd</i> pow b. Validity Date a Days a being power This p c. One pl	echanical Equipment of powered mechanical e entification code of item vered mechanical equipm (if applicable) y of the construction nois and time of commencement and hours : 0000-2400 a general holiday (bu red mechanical equipment part of the permit expires hotograph, endorsed by	Refer to se permit for the us ent :	ay be used inside the sit Descrip powered me o attached sheet se of the powered mecha 30 October 2023 holiday (including Sund 3.d.1. below for the op	nical equipment: at at at at at nechanical equipment: at at at at	and 1900-2400 ho which the use o 2400 hours described in this o	s ours on any day n f the above liste s
		Powered Me a. Items of <i>Idd</i> pow b. Validity Date a Days a being power This p c. One pl permit	echanical Equipment of powered mechanical e entification code of item vered mechanical equipm (if applicable) y of the construction nois and time of commencement and hours : 0000-2400 a general holiday (bu red mechanical equipment part of the permit expires hotograph, endorsed by is required to be kept of	equipment which m of ment Refer to se permit for the us ent :	aay be used inside the sit Descrip powered me o attached sheet se of the powered mecha 30 October 2023 holiday (including Sund 3.d.1. below for the op 29 January 2024 each item of powered 1 site and made available i	nical equipment	and 1900-2400 ho which the use o 2400 hours described in this o	s ours on any day n f the above liste s
		Powered Me a. Items of Idd power b. Validity Date a Days a being power This p c. One pi permit d. Other	echanical Equipment of powered mechanical e entification code of item vered mechanical equipm (if applicable) y of the construction nois and time of commencement and hours : 0000-2400 a general holiday (bu red mechanical equipment part of the permit expires hotograph, endorsed by is required to be kept of conditions imposed on t	equipment which m of ment Refer to se permit for the us ent :	aay be used inside the sit Descrip powered me o attached sheet se of the powered mecha 30 October 2023 holiday (including Sund 3.d.1. below for the op 29 January 2024 each item of powered 1	nical equipment	and 1900-2400 ho which the use o 2400 hours described in this o	s ours on any day n f the above liste s
		Powered Me a. Items of Idd power b. Validity Date a Days a being power This p c. One pi permit d. Other	echanical Equipment of powered mechanical e entification code of item vered mechanical equipm (if applicable) y of the construction nois and time of commencement and hours : 0000-2400 a general holiday (bu red mechanical equipment part of the permit expires hotograph, endorsed by is required to be kept of	equipment which m of ment Refer to se permit for the us ent :	aay be used inside the sit Descrip powered me o attached sheet se of the powered mecha 30 October 2023 holiday (including Sund 3.d.1. below for the op 29 January 2024 each item of powered 1 site and made available i	nical equipment	and 1900-2400 ho which the use o 2400 hours described in this o	s ours on any day n f the above liste s
		Powered Me a. Items of Idd power b. Validity Date a Days a being power This p c. One pi permit d. Other	echanical Equipment of powered mechanical e entification code of item vered mechanical equipm (if applicable) y of the construction nois and time of commencement and hours : 0000-2400 a general holiday (bu red mechanical equipment part of the permit expires hotograph, endorsed by is required to be kept of conditions imposed on t	equipment which m of ment Refer to se permit for the us ent :	aay be used inside the sit Descrip powered me o attached sheet se of the powered mecha 30 October 2023 holiday (including Sund 3.d.1. below for the op 29 January 2024 each item of powered 1 site and made available i	nical equipment	and 1900-2400 ho which the use o 2400 hours described in this o	s ours on any day n f the above liste s
		Powered Me a. Items of Idd power b. Validity Date a Days a being power This p c. One pi permit d. Other	echanical Equipment of powered mechanical e entification code of item vered mechanical equipm (if applicable) y of the construction nois and time of commencement and hours : 0000-2400 a general holiday (bu red mechanical equipment part of the permit expires hotograph, endorsed by is required to be kept of conditions imposed on t	equipment which m of ment Refer to se permit for the us ent :	aay be used inside the sit Descrip powered me o attached sheet se of the powered mecha 30 October 2023 holiday (including Sund 3.d.1. below for the op 29 January 2024 each item of powered 1 site and made available i	nical equipment	and 1900-2400 ho which the use o 2400 hours described in this o	s ours on any day n f the above liste s
		Powered Me a. Items of Idd power b. Validity Date a Days a being power This p c. One pi permit d. Other	echanical Equipment of powered mechanical e entification code of item vered mechanical equipm (if applicable) y of the construction nois and time of commencement and hours : 0000-2400 a general holiday (bu red mechanical equipment part of the permit expires hotograph, endorsed by is required to be kept of conditions imposed on t	equipment which m of ment Refer to se permit for the us ent :	aay be used inside the sit Descrip powered me o attached sheet se of the powered mecha 30 October 2023 holiday (including Sund 3.d.1. below for the op 29 January 2024 each item of powered 1 site and made available i	nical equipment	and 1900-2400 ho which the use o 2400 hours described in this o	s ours on any day n f the above liste s
		Powered Me a. Items of Idd power b. Validity Date a Days a being power This p c. One pi permit d. Other	echanical Equipment of powered mechanical e entification code of item vered mechanical equipm (if applicable) y of the construction nois and time of commencement and hours : 0000-2400 a general holiday (bu red mechanical equipment part of the permit expires hotograph, endorsed by is required to be kept of conditions imposed on t	equipment which m of ment Refer to se permit for the us ent :	aay be used inside the sit Descrip powered me o attached sheet se of the powered mecha 30 October 2023 holiday (including Sund 3.d.1. below for the op 29 January 2024 each item of powered 1 site and made available i	nical equipment	and 1900-2400 ho which the use o 2400 hours described in this o	s ours on any day n f the above liste s
	3.	Powered Me a. Items of Idd power b. Validity Date a Days a being power This p c. One pl permit d. Other <u>Refer t</u>	echanical Equipment of powered mechanical e entification code of item vered mechanical equipm (if applicable) y of the construction nois and time of commencement and hours : 0000-2400 a general holiday (bu red mechanical equipment part of the permit expires hotograph, endorsed by is required to be kept of conditions imposed on t	equipment which m of ment Refer to se permit for the us ent :	aay be used inside the sit Descrip powered me o attached sheet se of the powered mecha 30 October 2023 holiday (including Sund 3.d.1. below for the op 29 January 2024 each item of powered 1 site and made available 1 ared mechanical equipment	nical equipment	and 1900-2400 ho which the use o 2400 hours described in this o	s ours on any day n f the above liste s
	3.	Powered Me a. Items of Idd power b. Validity Date a Days a being power This p c. One pi permit d. Other	echanical Equipment of powered mechanical e entification code of item vered mechanical equipm (if applicable) y of the construction nois and time of commencement and hours : 0000-2400 a general holiday (bu red mechanical equipment part of the permit expires hotograph, endorsed by is required to be kept of conditions imposed on t	equipment which m of ment Refer to se permit for the us ent :	aay be used inside the sit Descrip powered me o attached sheet se of the powered mecha 30 October 2023 holiday (including Sund 3.d.1. below for the op 29 January 2024 each item of powered 1 site and made available i	nical equipment	and 1900-2400 ho which the use o 2400 hours described in this o	s ours on any day n f the above liste s



