

Agreement No. CE 30/2018 (EP) Environmental Team for Kai Tak Sports Park – Design and Construction

Quarterly EM&A Report (Jul 2023 - Sep 2023)

October 2023

Culture, Sports and Tourism Bureau Kai Tak Sports Park Project Office 1/F, Block A Kai Tak Sports Park Site Office Muk Tai Street Kai Tak, Kowloon

Agreement No. CE 30/2018 (EP) Environmental Team for Kai Tak Sports Park – Design and Construction

Quarterly EM&A Report (Jul 2023 – Sep 2023)

October 2023



Environmental Permit No. EP-544/2017

Kai Tak Sports Park - Investigation

Independent Environmental Checker Verification

Reference Document/Plan

Document/Plan to be Certified/ Verified: Quarterly EM&A Report No. 18 (July to September 2023)

Date of Report: 26 October 2023

Date received by IEC: 26 October 2023

Reference EP Condition / EM&A Manual

EM&A Manual (AEIAR-204/2017) Sections 2.5.1 (v) & 14.1.1

The ET should prepare monthly, quarterly and final EM&A reports to summarize environmental performance and to anticipate future key issues.

The ET shall prepare baseline monitoring report, monthly EM&A reports, quarterly EM&A report and final EM&A report. They shall be submitted to the EPD in paper and electronic formats in a timely manner.

IEC Verification

I hereby verify that the above referenced document/plan complies with the above referenced condition of EP-544/2017/EM&A Manual.

Ms Mandy To

Mondy 20.

26 October 2023 Date:

Independent Environmental Checker

Our ref: 0500384_IEC Verification Cert_KTSP_Quarterly EM&A Rpt No.18.docx





Environmental Permit No. EP-544/2017

Kai Tak Sports Park - Investigation

Environmental Team Leader Certification

Reference Document /Plan

Document/Plan to be Certified: Quarterly EM&A Report (Jul 2023 – Sep 2023)

Date of Report: 26 October 2023

Date received by ETL: 26 October 2023

Reference EP Condition

EM&A Manual (AEIAR-204/2017)

Sections 2.5.1 (v) & 14.1.1

The ET should prepare monthly, quarterly and final EM&A reports to summarize environmental performance and to anticipate future key issues.

The ET shall prepare baseline monitoring report, monthly EM&A reports, quarterly EM&A report and final EM&A report. They shall be submitted to the EPD in paper and electronic formats in a timely manner.

ETL Certification

I hereby certify that the above reference document complies with the above referenced condition of EP-544/2017.

Mr Sunny Chan

Sumy Chan

Environmental Team Leader Date: 26 October 2023

Contents

Exe	ecutive	e Summary	1
1	Pro	ject Information	6
	1.1	Project Organisation	6
	1.2	Works Area and Construction Programme	6
	1.3	Construction Works undertaken during the Reporting Period	7
2	Sun	nmary of EM&A Requirement	8
	2.1	EM&A Requirement	8
	2.2	Air Quality Monitoring Parameters, Frequency and Duration	8
	2.3	Air Quality Monitoring Locations	8
	2.4	Action and Limit Levels for Air Quality Monitoring	9
	2.5	Wind Data	9
	2.6	Noise Monitoring Parameters, Frequency and Duration	10
	2.7	Noise Monitoring Locations	10
	2.8	Action and Limit Levels for Noise Monitoring	11
3	Sun	nmary of Environmental Status	12
	3.1	Construction Works undertaken during the Reporting Period	12
	3.2	Implementation Status of Environmental Mitigation Measures	12
	3.3	Monitoring Results	12
	3.4	Solid and Liquid Waste Management Status	13
	3.5	Summary of Non-compliance Status	14
4	Cor	nments, Recommendations and Conclusion	16
	4.1	Comments	16
	4.2	Recommendations	16
	4.3	Conclusions	17

Figures

Figure 2.1: Location of Air Quality Monitoring Stations

Figure 2.2: Location of Noise Monitoring Stations

Appendices

Appendix A. Project Organization for Environmental Works

Appendix B. Location of Works Areas

Appendix C. Construction Programme

Appendix D. Event and Action Plan

Appendix E.	Monitoring Data and Graphical Plots (Air Quality and Noise)	
Appendix F.	Wind Data	
Appendix G.	Waste Flow Table	
Appendix H.	Environmental Licences and Permits	
Appendix I.	Environmental Mitigation Measures Implementation Status	
Appendix J.	Statistics on Environmental Complaints, Notification of Summons and	
	Successful Prosecutions	
Appendix K	Calibration Certificate	
Appendix L	Complaint Investigation Report	
Tables		
	when the form we at the confidence of the confid	^
	ntact Information of Key Personnel	6
	Instruction Works undertaken during the Reporting Period	7
	Quality Monitoring Parameters, Frequency and Duration	8
	tail of Proposed Dust Monitoring Station	8
	Instruction Dust Monitoring Locations	8
	mporary Construction Dust Monitoring Location	9
-	tion and Limit Levels for 1-hour TSP	9
	ise Monitoring Parameters, Frequency and Duration	10
	tail of Proposed Noise Monitoring Location	10
	nstruction Noise Monitoring Locations	10
	mporary Construction Noise Monitoring Location	11
	ction and Limit Level for Construction Noise	11
	nstruction Works undertaken during the Reporting Period	12
	mmary of Site Inspection and Landscape Audit during the Reporting Period	12
Table 3.3: Su	mmary of 1-hour TSP Monitoring Results during the Reporting Period	12
Table 3.4: Su	mmary of Construction Noise Monitoring Results during the Reporting Period	13
	mparison of Estimated Amount and Actual Amount of Waste Generated	
_	porting Period	13
Table 3.6: Su	mmary of Complaints during the Reporting Period	14
Table D.2: Ev Table D.3: Ev	rent and Action Plan for Construction Air Quality (Action Level) rent and Action Plan for Construction Air Quality (Limit Level) rent and Action Plan for Construction Noise remand of Environmental Licences and Permits Status (KTSP)	
	Immary of Environmental Licences and Permits Status (H/O Development) atistics on Environmental Complaints, Notifications of Summons and Successful	

Executive Summary

This is the 18th Quarterly Environmental Monitoring & Audit (EM&A) Report for the construction phase of the Kai Tak Sports Park (KTSP) Project which summaries findings of the EM&A programme during the reporting period from 1 July 2023 to 30 September 2023 (the "reporting period") under the Environmental Permit (No. EP-544/2017) requirement.

Environmental Monitoring and Audit Progress

The monthly EM&A programme was implemented by Environmental Team (ET) in accordance with the approved EM&A Manual. A summary of the EM&A activities during the reporting period is presented below:

Activities	Locations	Dates
Air quality impact monitoring (1-hour TSP)	AMS1-T*, AMS2, AMS4	3*, 7*, 13*, 19*, 25*, 31* Jul 2023 4*, 10*, 16*, 22*, 28* Aug 2023 7*, 13*, 19*, 25*, 29* Sep 2023
Noise impact monitoring ($L_{eq~(30~min)}$)	NMS1-T*, NMS2, NMS4	3*, 13*, 19*, 25*, 31* Jul 2023 10*, 16*, 22*, 28* Aug 2023 7*, 13*, 19*, 25* Sep 2023
Weekly environmental site inspections	Kai Tak Sports Park Project Site	5, 12, 19, 25 Jul 2023 2, 9, 16, 22, 30 Aug 2023 4, 13, 20, 26 Sep 2023
Bi-weekly landscape and visual site inspections	Kai Tak Sports Park Project Site	5, 19 Jul 2023 9, 22 Aug 2023 4, 20 Sep 2023

*Note:

During the reporting period, monitoring station, Hong Kong Society for the Blind Workshop (AMS1 and NMS1), was no longer open for impact monitoring from 1 September 2022, due to relocation of the Hong Kong Society for the Blind Workshop.

Agriculture, Fisheries and Conservation Department Kowloon Animal Management Centre (AMS1-T and NMS1-T) were proposed to conduct dust monitoring and noise impact monitoring during the reporting period.

Details of temporary alternative monitoring locations are presented in Temporary Alternative Proposal for Monitoring Station as proposed by ET and agreed by IEC dated 6 January 2021.

Breaches of Action and Limit Levels

Air Quality

No Action and Limit Level exceedances of 1-hour TSP level was recorded at AMS1-T, AMS2 and AMS4 during the reporting period.

Noise

One noise related complaint was received during the reporting period. One Action Level exceedances for noise was triggered during the reporting period.

No Limit Level exceedances of noise at NMS1-T, NMS2 and NMS4 was recorded during the reporting period.

Complaint Log

There were two complaints received in relation to the environmental impact during the reporting period.

Summary of Complaints in the Reporting Month

Date of Notification from EPD	Date of Complaint	Description of Complaint	Recommendations / Actions	Close-Out Date / Status
18 Jul 2023	12 Jul 2023	- Complaint of construction dust arising from ground breaking work in the construction site of the Sports Park Please ensure the work fulfil the relevant environmental legislations and their subsidiary regulations Please take necessary environmental measures to minimize the environmental nuisance arising from the construction site.	1. Dust suppression measures (i.e. Water spraying) had been implemented during ground breaking works. 2. Water truck had been working continuously around all haul road within the site. 3. Water misting cannon had been installed to wet the area which water trucks cannot reach. 4. Implementation of construction dust mitigation measures recommended in EIA's Environmental Mitigation Implementation Schedule.	21 Jul 2023

Date of Notification from EPD	Date of Complaint	Description of Complaint	Recommendations / Actions	Close-Out Date / Status
22 Aug 2023 (Referred by CSTB)	20 July 2023 (Date of complaint letter)	- Complaint of nearby construction noise during night time and public holiday arising from Kai Tak Sports Park, with continuous noise nuisance To arrange the construction works in daytime and avoid night time and holiday time to avoid noise nuisance to nearby residents.	1. All subcontractors are reminded to read and follow the latest Construction Noise Permit Requirement. 2. The latest Construction Noise Permit has been provided to subcontractor for their perusal. 3. Permit to work system is implemented to ensure all works during restricted hours are under control and complied with Construction Noise Permit. 4. The last Truss Delivery works during night time had been completed on 2 July 2023, and email has been issued to Grand Waterfront Management Office in advance to notify our upcoming night works. 5. Implementation of construction noise mitigation measures recommended in EIA's Environmental Mitigation Implementation Schedule.	1 Sep 2023

Notifications of Summons and Successful Prosecutions

There were no notifications of summons or prosecutions received during this reporting period.

Reporting Changes

There was no reporting change during the reporting period.

1 Project Information

1.1 Project Organisation

The organisation chart and lines of communication with respect to the on-site environmental management structure of the key personnel are shown in **Appendix A**. The key personnel contact names and numbers are summarized in **Table 1.1**.

Table 1.1: Contact Information of Key Personnel

Party	Position	Name	Telephone	Fax
Project Proponent (Home Affairs Bureau)	Project Director (Sports Park)	Edwin Wong	3586 3403	3586 0591
Supervising Officer's Representative (Home Affairs Bureau)	Senior Engineer	Keith Man	3586 3149	3586 0591
Environmental Team	Environmental Team Leader	Sunny Chan	2828 5962	2827 1823
(Mott MacDonald Hong Kong Limited)	Deputy Environmental Team Leader	Ken Wong	2828 5757	2827 1823
Independent Environmental Checker (ERM Hong Kong Limited)	Independent Environmental Checker	Mandy To	2271 3000	3015 8052
Contracted Party (Kai Tak Sports	Assistant Contract Manager	Eric Chung	3552 5003	2845 9295
Park Limited)	Environmental Officer	Gary Yim	3552 5013	3552 5099
Hotel and Office Dev	velopment			
Project Manager (Sanon Limited)	Senior Group Project Director	David Lee	2910 8368	2815 9949
	Project Manager	William Chan	2910 8363	2815 9949
Project Architect (P&T Architects & Engineers Limited)	Project Architect	Patrick Chan	2832 7205	-
Contractor (Hip Hing Construction Co. Ltd.)	Project Manager	Michael Wong	96719952	-
24-hour Community Liaison Hotline	-	-	5587 6112	-

1.2 Works Area and Construction Programme

The construction works commenced on 8 April 2019. The works area of the Project is shown in **Appendix B**. The Construction Works Programme of the Project is provided in **Appendix C**.

1.3 Construction Works undertaken during the Reporting Period

A summary of construction activities undertaken during this reporting period is presented below:

Table 1.2: Construction Works undertaken during the Reporting Period

July 2023	August 2023	September 2023
KTSP		
Mobilization and lifting;	 Mobilization and lifting; 	 Mobilization and lifting;
 Concreting; 	 Concreting; 	 Concreting;
Excavation; and	 Excavation; 	 Excavation;
 Main Stadium pre-cast material delivery 	 Main Stadium pre-cast material delivery; and 	 Main Stadium pre-cast material delivery; and
	 Public Sports Ground drainage layer construction 	 Public Sports Ground drainage layer construction
H/O Development		
Excavation; and	Excavation; and	Excavation; and
Concreting.	Concreting.	Concreting.

2 Summary of EM&A Requirement

2.1 EM&A Requirement

In accordance with the EM&A Manual of the Project, the EM&A programme was established to assure compliance with the standards and predictions in the EIA study involving the construction and operation of the Project. The environmental performance was routinely monitored and audited for evaluating the effectiveness of the recommended mitigation measures or remedial action. Impact air quality and noise monitoring were required for the Project.

Air Quality

2.2 Air Quality Monitoring Parameters, Frequency and Duration

Table 2.1 summarises the monitoring parameters, frequency and duration of impact air quality monitoring.

Table 2.1: Air Quality Monitoring Parameters, Frequency and Duration

Parameter	Frequency and Duration
1-hour TSP	3 times every six-days

2.3 Air Quality Monitoring Locations

According to the EM&A Manual, a total of five air quality monitoring stations were identified for impact monitoring. Of these, two air quality sensitive receivers AMS3 and AMS5 are planned residential use and were currently not available for impact monitoring during the reporting period.

Monitoring station AMS4, the originally planned residential use at Kai Tak Area 1K Site 3 (i.e. The Henley) has been in occupation in July 2022. The detail of the proposed monitoring station is shown as follow:

Table 2.2: Detail of Proposed Dust Monitoring Station

Monitoring Station	Description in EM&A Manual	Proposed Monitoring Station
AMS4	Kai Tak Area 1K Site 3 (1K3) (residential use)	Rooftop of Retail Building in front of The Henley

Table 2.3 describes the impact air quality monitoring stations and <u>Figure 2.1</u> shows their locations.

Table 2.3: Construction Dust Monitoring Locations

Monitoring Station	Location	Status
AMS1	Hong Kong Society for the Blind Workshop, Roof Floor	Existing Air Sensitive Receiver
AMS2	Sky Tower, Podium of Tower 7	Existing Air Sensitive Receiver
AMS4	Retail Building in front of The Henley, Rooftop	Existing Air Sensitive Receiver
AMS3	Kai Tak Area 2B Site 4 (2B4) (residential use)	Planned Air Sensitive Receiver
AMS5	Kai Tak Area 1L Site 3 (1L3) (residential use)	Planned Air Sensitive Receiver

During the reporting period, monitoring station AMS1 was no longer open for impact monitoring from 1 September 2022, due to relocation of the Hong Kong Society for the Blind Workshop.

Temporary air quality monitoring station, AMS1-T, was used to conduct dust monitoring in September 2022. Details of temporary alternative monitoring locations are presented in Temporary Alternative Proposal for Monitoring Station as proposed by ET and agreed by IEC dated 6 January 2021.

The details of temporary monitoring station are described in **Table 2.4** and the location of temporary monitoring station is shown in **Figure 2.1**.

Table 2.4: Temporary Construction Dust Monitoring Location

Monitoring Station	Location	Status
AMS1-T	Agriculture, Fisheries and Existing Air Sensitive Receiver Conservation Department Kowloon	
	Animal Management Centre, 102	
	Sung Wong Toi Road	

2.4 Action and Limit Levels for Air Quality Monitoring

The Action and Limit Levels for 1-hr TSP are provided in Table 2.5.

Table 2.5: Action and Limit Levels for 1-hour TSP

Monitoring Station	Action Level, μg/m ³	Limit Level, µg/m³
AMS1 – Hong Kong Society for the Blind Workshop, Roof Floor	283	500
AMS2 – Sky Tower, Podium of Tower 7	280	500
AMS3 - Kai Tak Area 2B Site 4 (2B4) (residential use)	287*	500
AMS4 - Kai Tak Area 1K Site 3 (1K3) (residential use)	287*	500
AMS5 - Kai Tak Area 1L Site 3 (1L3) (residential use)	287*	500

^{*}Remarks: the Action Level for AMS3, AMS4 and AMS5 were derived from an alternative monitoring station AMS3-4-5 during the baseline monitoring.

The event and action plan is provided in **Appendix D**.

2.5 Wind Data

Wind data at Kai Tak automatic weather station collected from the Hong Kong Observatory (HKO) were used for the air quality monitoring for recording wind speed and wind direction. It is considered that the wind data obtained at the existing Kai Tak wind station are representative of the Project area and could be used for undertaking the construction phase baseline and impact air quality monitoring programme for the Project.

The detail of the wind data is shown in **Appendix F**.

Noise

2.6 Noise Monitoring Parameters, Frequency and Duration

Table 2.6 summarises the monitoring parameters, frequency and duration of impact noise monitoring.

Table 2.6: Noise Monitoring Parameters, Frequency and Duration

Parameter	Frequency and Duration
30-minutes measurement at each monitoring station between 0700 and 1900 on normal weekdays (Monday to Saturday). $L_{\rm eq},L_{10}\mbox{and}L_{90}\mbox{would}\mbox{be}\mbox{recorded}.$	At least once per week

2.7 Noise Monitoring Locations

According to the approved EM&A Manual, a total of seven noise monitoring stations were identified for the impact monitoring locations. Of these, four noise sensitive receivers NMS1A, NMS2A, NMS3 and NMS5 are planned residential use and were currently not available for impact monitoring during the reporting period.

Monitoring station NMS4, the originally planned residential use at Kai Tak Area 1K Site 3 (i.e. The Henley) has been in occupation in July 2022. The detail of the proposed monitoring stations are shown as follow:

Table 2.7: Detail of Proposed Noise Monitoring Location

Monitoring Station	Description in EM&A Manual	Proposed Monitoring Station
NMS4	Kai Tak Area 1K Site 3 (1K3) (residential use)	Rooftop of Retail Building in front of The Henley (Façade Measurement)

Table 2.8 describes the details of the monitoring stations and <u>Figure 2.2</u> shows the locations of noise monitoring stations.

Table 2.8: Construction Noise Monitoring Locations

Monitoring Station	Location Description	Status
NMS1	Hong Kong Society for the Blind	Existing Noise Sensitive
	Workshop, Roof Floor	Receiver
NMS2	Sky Tower, Podium of Tower 7	Existing Noise Sensitive
		Receiver
NMS4	Retail Building in front of The	Existing Noise Sensitive
	Henley, Rooftop	Receiver
NMS1A	Sung Wong Toi Road Public	Planned Noise Sensitive
	Housing Site	Receiver
NMS2A	Sung Wong Toi Road CDA Site	Planned Noise Sensitive
	(mixed use)	Receiver
NMS3	Kai Tak Area 2B Site 4 (2B4)	Planned Noise Sensitive
	(residential use)	Receiver
NMS5	Kai Tak Area 1L Site 3 (1L3)	Planned Noise Sensitive
	(residential use)	Receiver

During the reporting period, monitoring station NMS1 was no longer open for impact monitoring from 1 September 2022, due to relocation of the Hong Kong Society for the Blind Workshop.

Temporary noise monitoring station, NMS1-T, was used to conduct noise monitoring from September 2022. Details of temporary alternative monitoring locations are presented in Temporary Alternative Proposal for Monitoring Station as proposed by ET and agreed by IEC dated 6 January 2021. The details of temporary monitoring station are described in **Table 2.9** and the location of noise monitoring station is shown in **Figure 2.2**

Table 2.9: Temporary Construction Noise Monitoring Location

Monitoring Station	Location Description	Status	Type of Measurement
NMS1-T	Agriculture, Fisheries and Conservation Department Kowloon Animal Management	Existing Noise Sensitive Receiver	Façade
	Centre, 102 Sung Wong Toi Road		

Action and Limit Levels for Noise Monitoring

The Action and Limit Levels for construction noise are defined in Table 2.10

Table 2.10: Action and Limit Level for Construction Noise

Monitoring Station	Time Period	Action Level	Limit Level
NMS1 NMS2	0700 – 1900 hours on normal weekdays	When one documented complaint is received	75 dB(A)
NMS4			

The event and action plan is provided in **Appendix D**.

3 Summary of Environmental Status

3.1 Construction Works undertaken during the Reporting Period

A summary of construction activities undertaken during this reporting period is presented below:

Table 3.1: Construction Works undertaken during the Reporting Period

July 2023	August 2023	September 2023
KTSP		
Mobilization and lifting;	 Mobilization and lifting; 	 Mobilization and lifting;
Concreting;	 Concreting; 	 Concreting;
Excavation; and	 Excavation; 	 Excavation;
 Main Stadium pre-cast material delivery 	 Main Stadium pre-cast material delivery; and 	 Main Stadium pre-cast material delivery; and
	 Public Sports Ground drainage layer construction 	 Public Sports Ground drainage layer construction
H/O Development		
Excavation; and	Excavation; and	Excavation; and
Concreting.	Concreting.	 Concreting.

3.2 Implementation Status of Environmental Mitigation Measures

Regular site inspections and audits were carried out to monitor the implementation of proper environmental pollution control mitigation measures for the Project. **Table 3.2** shows the summary of site inspection and audit conducted during the reporting period.

Table 3.2: Summary of Site Inspection and Landscape Audit during the Reporting Period

Activities	Locations	Dates
Weekly environmental site inspections	Kai Tak Sports Park Project Site	5, 12, 19, 25 Jul 2023 2, 9, 16, 22, 30 Aug 2023 4, 13, 20, 26 Sep 2023
Bi-weekly landscape and visual site inspections	Kai Tak Sports Park Project Site	5, 19 Jul 2023 9, 22 Aug 2023 4, 20 Sep 2023

A summary of the environmental mitigation measures implementation status is presented in **Appendix I**. Most of the necessary mitigation measures were implemented properly. A summary of the environmental licenses and permits is presented in **Appendix H**.

3.3 Monitoring Results

The monitoring results for 1-hour TSP at AMS1-T, AMS2, and AMS4 are summarized in **Table 3.3**. Detailed impact air quality monitoring results are presented in **Appendix E**. The calibration certificate for the dust meter used during monitoring is shown in **Appendix K**.

Table 3.3: Summary of 1-hour TSP Monitoring Results during the Reporting Period

Monitoring Station	Average, μg/m³	Min, μg/m³	Max, μg/m³	Action Level, µg/m³	Limit Level, µg/m³
AMS1-T	42	32	55	283	500

AMS2	33	23	44	280	500	
AMS4	32	21	50	287	500	

There was no Action and Limit Level exceedance of 1-hr TSP level recorded at station AMS1-T, AMS2 and AMS4 by the ET during the reporting period.

The monitoring results for construction noise are summarized in **Table 3.4**. Detailed impact noise monitoring results and relevant graphical plots are presented in **Appendix E**. The calibration certificate for the noise meter used during monitoring is shown in **Appendix K**.

Table 3.4: Summary of Construction Noise Monitoring Results during the Reporting Period

	ı	Measured Noise Le	vel L _{eq (30 mins)} , dB(A	A)
Monitoring Station	Average	Min	Max	Limit Level
NMS1-T	72	71	74	75
NMS2	70	69	70	75
NMS4	66	64	73	75

No noise exceedances were recorded at stations NMS1-T, NMS2 and NMS4 by the ET during the reporting period.

3.4 Solid and Liquid Waste Management Status

The summary of waste flow table during the reporting period is detailed in **Appendix G**.

The comparison of estimated amount of waste generated for construction of the Project and actual amount generated during the reporting period is showed in **Table 3.5**.

Mitigation measures recommended in EIA Report were implemented by the Contractor as far as practicable and were considered effective in reducing the total quantity of waste generated during the reporting period.

Table 3.5: Comparison of Estimated Amount and Actual Amount of Waste Generated during the Reporting Period

Type of Waste	Estimated Amount for the Project in the EIA (m³)	Actual Amount during Reporting Period (000kg)	Actual Amount during Reporting Period* (m³)
Inert C&D materials (or public fills) to be disposed of	447,464	23,125	17,788
Non-inert C&D materials (or C&D waste) to be disposed of	68,110	4,510	5,638
Total C&D material of the Project	515,574	27,635	23,426

*Note

Assumed Inert C&D waste density = 1,300 kg/m³ Assumed Non-inert C&D waste density = 800 kg/m³

3.5 Summary of Non-compliance Status

Exceedances

Air Quality

No Action and Limit Level exceedances of 1-hour TSP level was recorded at AMS1-T, AMS2 and AMS4 during the reporting period.

Noise

One noise related complaint was received during the reporting period. One Action Level exceedances for noise was triggered during the reporting period.

No Limit Level exceedances of noise at NMS1-T, NMS2 and NMS4 was recorded during the reporting period.

Complaints

There was two complaints received in relation to the environmental impact during the reporting period. Summary of complaints during the reporting period are presented in **Table 3.6**.

Table 3.6: Summary of Complaints during the Reporting Period

Date of Notification from EPD	Date of Complaint	Description of Complaint	Recommendatio ns / Actions	Close-Out Date / Status
18 Jul 2023	12 Jul 2023	- Complaint of construction dust arising from ground breaking work in the construction site of the Sports Park Please ensure the work fulfil the relevant environmental legislations and their subsidiary regulations Please take necessary environmental measures to minimize the environmental nuisance arising from the construction site.	1. Dust suppression measures (i.e. Water spraying) had been implemented during ground breaking works. 2. Water truck had been working continuously around all haul road within the site. 3. Water misting cannon had been installed to wet the area which water trucks cannot reach. 4. Implementation of construction dust mitigation measures recommended in EIA's Environmental Mitigation Implementation Schedule.	21 Jul 2023
22 Aug 2023 (Referred by CSTB)	20 July 2023 (Date of complaint letter)	 Complaint of nearby construction noise during night time and public holiday arising 	1. All subcontractors are reminded to read and follow the latest Construction	1 Sep 2023

Date of Notification from EPD	Date of Complaint	Description of Complaint	Recommendations / Actions	Close-Out Date / Status
		from Kai Tak Sports Park, with continuous noise nuisance To arrange the construction works in daytime and avoid night time and holiday time to avoid noise nuisance to nearby residents.	Noise Permit Requirement. 2. The latest Construction Noise Permit has been provided to subcontractor for their perusal. 3. Permit to work system is implemented to ensure all works during restricted hours are under control and complied with Construction Noise Permit. 4. The last Truss Delivery works during night time had been completed on 2 July 2023, and email has been issued to Grand Waterfront Management Office in advance to notify our upcoming night works. 5. Implementation of construction noise mitigation measures recommended in EIA's Environmental Mitigation Implementation Schedule.	

Notification of Summons and Successful Prosecution

No notification of summons or prosecutions was received during the reporting period.

Statistics on notifications of summons and successful prosecutions are summarized in ${\color{red}{\bf Appendix}}\ {\color{red}{\bf J}}.$

4 Comments, Recommendations and Conclusion

4.1 Comments

Mitigation measures in the EM&A Manual were implemented during the reporting period. The weekly environmental site inspections ensured that all the environmental mitigation measures recommended were effectively implemented. Based on observation from the site inspections, landscape audits, and the air quality and noise impact monitoring results recorded, it was considered that mitigation measures were effective and efficient in controlling the potential impacts due to construction of the project during the reporting period.

4.2 Recommendations

During the reporting period, the following recommendations were provided:

July 2023

KTSP

- The contractor was reminded to store general refuse properly to avoid contamination.
- The contractor was reminded to dispose of general refuse properly in enclosed rubbish bin.
- The contractor was reminded to provide water spraying for the haul road to maintain wet surface.
- The contractor was reminded to provide drip trays for the chemical container.
- The contractor was reminded to display NRMM label for the generator on site.

H/O Development

- The contractor was reminded to provide water spraying for the haul road.
- The contractor was reminded to provide covering for the stockpile on site.

August 2023

KTSP

- The contractor was reminded to provide covered rubbish bin and recycle bin for proper storage of general refuse.
- The contractor was reminded to provide drip tray for the chemical container.
- The contractor was reminded to clear the general refuse regularly.
- The contractor was reminded to provide temporary water pump to clear the stagnant water.
- The contractor was reminded to display NRMM label for the generator on site.

H/O Development

- The contractor was reminded to adjust the pH of the wastewater treatment plant.
- The contractor was reminded to clear the stagnant water.
- The contractor was reminded to provide water spraying for the haul road.
- The contractor was reminded to provide covering for stockpile.

September 2023

KTSP

- The contractor was reminded to provide temporary water pump to clear the stagnant water.
- The contractor was reminded to clear the general refuse regularly.
- The contractor was reminded to provide wheel washing to prevent mud from carrying out by construction vehicles.
- The contractor was reminded to provide drip tray for the chemical container.
- The contractor was reminded to provide water spraying to haul road to maintain wet surface.

H/O Development

- The contractor was reminded to clear the general refuse regularly.
- The contractor was reminded to display environmental permit/licenses.
- The contractor was reminded to clear the construction waste regularly.
- The contractor was reminded to provide water spraying for haul road.

Review of the effectiveness and efficiency of the EM&A programme will be continued, and recommendations will be provided to remediate any potential impacts due to the project and to improve the EM&A programme if deficiencies of the existing EM&A programme are identified.

4.3 Conclusions

General

The construction works for the Project commenced on 8 April 2019. This is the 18th Quarterly EM&A Report for the Project summarises findings of the EM&A works during the reporting period from 1 July 2023 to 30 September 2023. (the "reporting period").

Breaches of Action and Limit Levels

Air Quality

No Action and Limit Level exceedances of 1-hour TSP level was recorded at AMS1-T, AMS2 and AMS4 during the reporting period.

Noise

One noise related complaint was received during the reporting period. One Action Level exceedances for noise was triggered during the reporting period.

No Limit Level exceedances of noise at NMS1-T, NMS2 and NMS4 was recorded during the reporting period.

Environmental Site Inspections

Environmental site inspections were carried out thirteen times during the reporting period. Recommendations on remedial actions were given to the Contracted Party for the deficiencies identified during the site inspections.

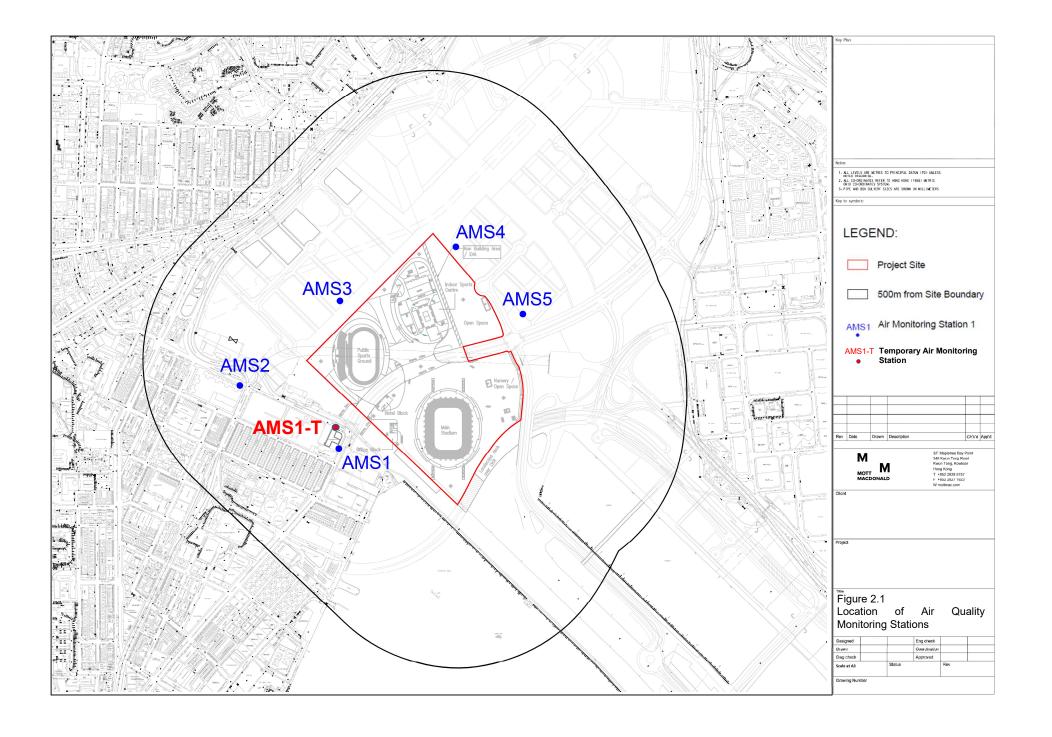
Complaints

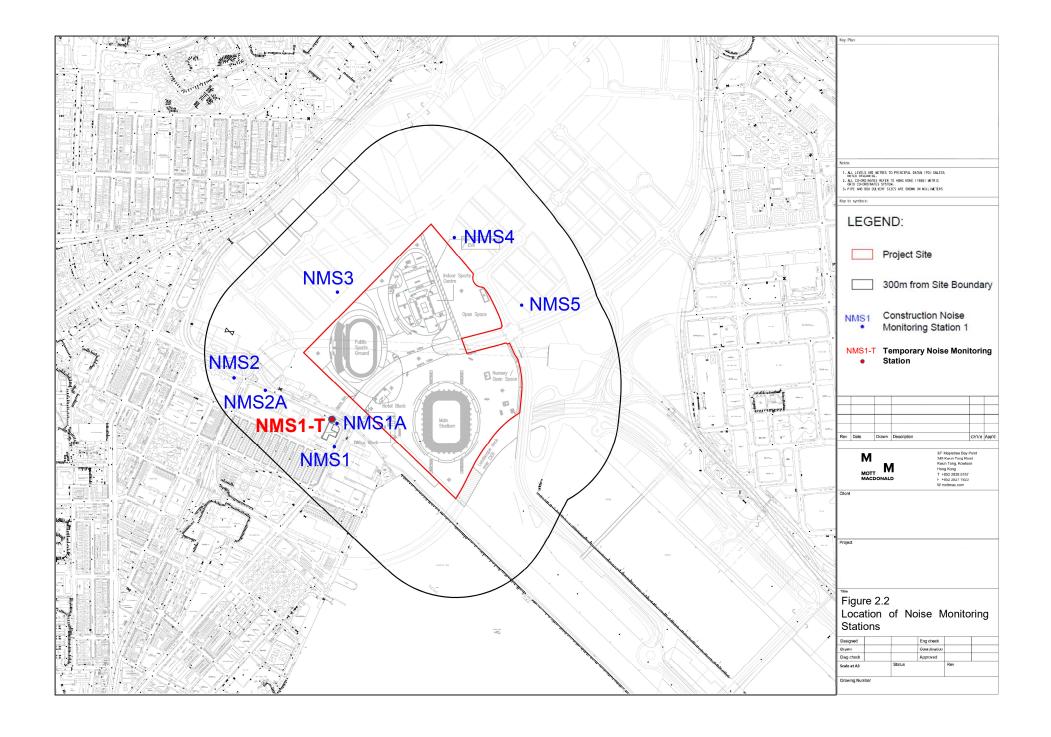
There were two complaints received in relation to the environmental impact during the reporting period. Complaint investigations were conducted and mitigation measures were implemented.

Notifications of Summons and Successful Prosecutions

There were no notifications of summons or prosecutions received during the reporting period.

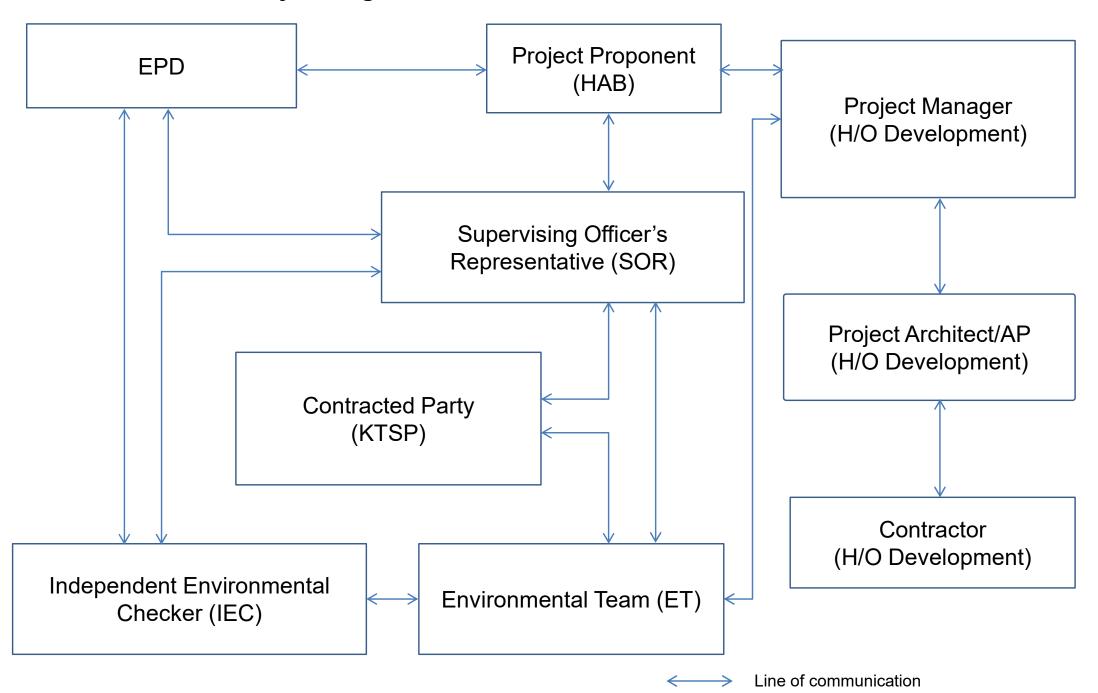
Figures



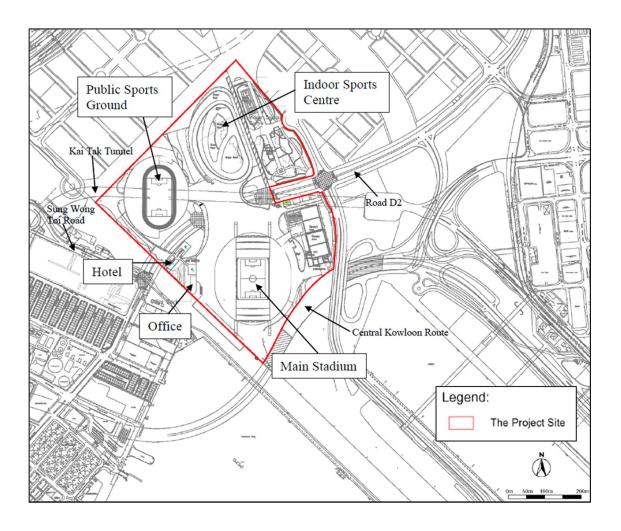


Appendix A. Project Organization for Environmental Works

Project Organisation for Environmental Works



Appendix B. Location of Works Areas



Appendix C. Construction Programme

Construction Programme (Jul 2023 to Oct 2023)

Kai Tak Sports Park

		2023										
Construction Activities	Jan	Feb	Mar	Apr	May	Jun	Jul	Aug	Sep	Oct	Nov	Dec
Plants Mobilization												
Loading/ Unloading of Materials												
Excavation												
C&D Waste Disposal												
Concreting												
Lifting												
C&D Materials Internal Transportation												
Main Stadium Pre-cast Material Delivery												
Construction of Drainage Layer (PSG)												
Landscape Work												

Hotel and Office Development

	2023											
Construction Activities	Jan	Feb	Mar	Apr	May	Jun	Jul	Aug	Sep	Oct	Nov	Dec
Loading/Unloading of Materials								ì				
Excavation							H					
Concreting												
C&D Waste Disposal												

Appendix D. Event and Action Plan

Should non-compliance of the air quality criteria occur, actions in accordance with the Event and Action Plan in **Table D.1** and **Table D.2** shall be carried out.

Table D.1: Event and Action Plan for Construction Air Quality (Action Level)

Event	Action							
	ET	IEC	SOR	Contracted Party				
Action Level								
Exceedance for one sample	Inform IEC, SOR and Contracted Party; Identify source, investigate the causes of exceedance and propose remedial measures; Repeat measurement to confirm finding.	Check monitoring data submitted by ET; Check Contracted Party's working method.	Notify Contracted Party.	Rectify any unacceptable practice; Amend working methods if appropriate.				
Exceedance for two or more consecutive samples	1. Inform IEC, SOR and Contracted Party; 2. Identify source; 3. Advise the SOR on the effectiveness of the proposed remedial measures; 4. Repeat measurements to confirm findings; 5. Increase monitoring frequency to daily; 6. Discuss with IEC, SOR and Contracted Party on remedial actions required; 7. If exceedance continues, arrange meeting with IEC and SOR; 8. If exceedance stops, cease additional monitoring.	1. Check monitoring data submitted by ET; 2. Check Contracted Party's working method; 3. Discuss with ET and Contracted Party on possible remedial measures; 4. Advise the ET/SOR on the effectiveness of the proposed remedial measures; 5. Supervise Implementation of remedial measures.	Confirm receipt of notification of failure in writing; Notify Contracted Party; Ensure remedial measures properly implemented.	1. Submit proposals for remedial to SOR and IEC within 3 working days of notification; 2. Implement the agreed proposals; 3. Amend proposal if appropriate.				

Table D.2: Event and Action Plan for Construction Air Quality (Limit Level)

Event	Action							
	ET	IEC	SOR	Contracted Party				
Limit Level								
Exceedance for one sample	1. Inform IEC, SOR, Contracted Party and EPD; 2. Identify source, investigate the causes of exceedance and propose remedial measures; 3. Repeat measurement to confirm finding; 4. Increase monitoring frequency to daily; 5. Assess effectiveness of Contracted Party's remedial actions and keep IEC, EPD and SOR informed of the results.	1. Check monitoring data submitted by ET; 2. Check Contracted Party's working method; 3. Discuss with ET and Contracted Party on possible remedial measures; 4. Advise the SOR on the effectiveness of the proposed remedial measures; 5. Supervise implementation of remedial measures.	1. Confirm receipt of notification of failure in writing; 2. Notify Contracted Party; 3. Ensure remedial measures properly implemented.	1. Take immediate action to avoid further exceedance; 2. Discuss with ET and IEC on remedial actions; 3. Submit proposals for remedial actions to IEC within 3 working days of notification; 4. Implement the agreed proposals; 5. Amend proposal if appropriate.				
Exceedance for two or more consecutive samples	1. Notify IEC, SOR, Contracted Party and EPD; 2. Identify source; 3. Repeat measurement to confirm findings; 4. Increase monitoring frequency to daily; 5. Carry out analysis of Contracted Party's working procedures to determine possible mitigation to be implemented; 6. Arrange meeting with IEC and SOR and Contracted Party to discuss the remedial actions to be taken; 7. Assess effectiveness of Contracted Party's remedial actions and keep IEC, EPD and SOR informed of the results; 8. If exceedance stops, cease additional monitoring.	1. Check monitoring data submitted by ET; 2. Check Contracted Party's working method; 3. Discuss amongst SOR, ET, and Contracted Party on the potential remedial actions; 4. Review Contracted Party's remedial actions whenever necessary to assure their effectiveness and advise the SOR accordingly; 5. Supervise the implementation of remedial measures.	1. Confirm receipt of notification of failure in writing; 2. Notify Contracted Party; 3. In consultation with the IEC, agree with the Contracted Party on the remedial measures to be implemented; 4. Ensure remedial measures properly implemented; 5. If exceedance continues, consider what portion of the work is responsible and instruct the Contracted Party to terminate that portion of work until the exceedance ceases.	1. Take immediate action to avoid further exceedance; 2. Discuss with ET and IEC on remedial actions; 3. Submit proposals for remedial actions to SOR and IEC within 3 working days of notification; 4. Implement the agreed proposals; 5. Resubmit proposals if problem still not under control; 6. Stop the relevant portion of works as determined by the SOR until the exceedance ceases.				

Should non-compliance of the noise criteria occur, actions in accordance with the Event and Action Plan in **Table D.3** shall be carried out.

Table D.3: Event and Action Plan for Construction Noise

Event	Action								
	ET	IEC	SOR	Contracted Party					
Action Level	1. Notify IEC, SOR and Contracted Party of exceedance; 2. Identify source; 3. Investigate the causes of exceedance and propose remedial measures; 4. Report the results of investigation to the IEC, SOR and Contracted Party; 5. Discuss with the IEC, SOR and Contracted Party and formulate remedial measures; 6. Increase monitoring frequency to check mitigation effectiveness.	1. Review the analysed results submitted by the ET; 2. Review the proposed remedial measures by the Contracted Party and advise the SOR accordingly; 3. Supervise the implementation of remedial measures.	1. Confirm receipt of notification of failure in writing; 2. Notify Contracted Party; 3. Require Contracted Party to propose remedial measures for the analysed noise problem; 4. Ensure remedial measures are properly implemented	Submit noise mitigation proposals to SOR with copy to ET and IEC; Implement noise mitigation proposals.					
Limit Level	1. Inform IEC, SOR, EPD and Contracted Party; 2. Identify source; 3. Repeat measurements to confirm findings; 4. Increase monitoring frequency; 5. Carry out analysis of Contracted Party's working procedures to determine possible mitigation to be implemented; 6. Inform IEC, SOR and EPD the causes and actions taken for the exceedances; 7. Assess effectiveness of Contracted Party's remedial actions and keep IEC, EPD and SOR informed of the results; 8. If exceedance stops, cease additional monitoring.	1. Discuss amongst SOR, ET, and Contracted Party on the potential remedial actions; 2. Review Contracted Party's remedial actions whenever necessary to assure their effectiveness and advise the SOR accordingly; 3. Supervise the implementation of remedial measures.	1. Confirm receipt of notification of failure in writing; 2. Notify Contracted Party; 3. Require Contracted Party to propose remedial measures for the analysed noise problem; 4. Ensure remedial measures are properly implemented; 5. If exceedance continues, investigate what portion of the work is responsible and instruct the Contracted Party to terminate that portion of work until the exceedance ceases.	1. Take immediate action to avoid further exceedance; 2. Submit proposals for remedial actions to SOR with copy to ET and IEC within 3 working days of notification; 3. Implement the agreed proposals; 4. Resubmit proposals if problem still not under control; 5. Terminate the relevant portion of works as determined by the SOR until the exceedance ceases.					

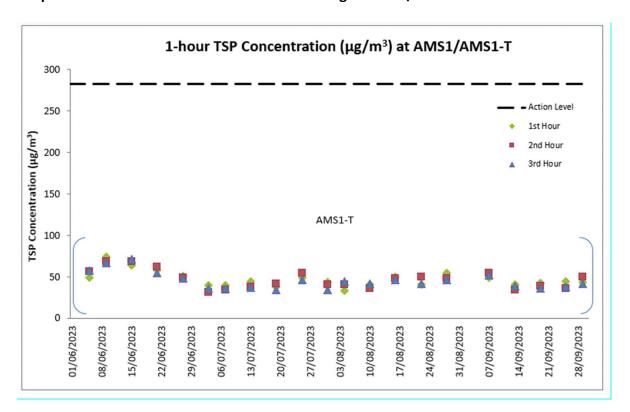
Appendix E. Monitoring Data and Graphical Plots (Air Quality and Noise)

Data for 1-hour TSP Monitoring at Station AMS1/AMS1-T

* 03-Jul-23	m³)
* 03-Jul-23	0
* 07-Jul-23	2
* 07-Jul-23	6
* 07-Jul-23	0
* 13-Jul-23	5
* 13-Jul-23 9:59 10:59 Sunny 2.8 150 3 * 13-Jul-23 10:59 11:59 Sunny 3.3 158 3 * 19-Jul-23 8:58 9:58 Cloudy 3.3 137 3 * 19-Jul-23 9:58 10:58 Cloudy 2.2 150 4 * 19-Jul-23 10:58 11:58 Cloudy 3.3 121 3 * 25-Jul-23 9:03 10:03 Fine 2.2 239 4 * 25-Jul-23 10:03 11:03 Fine 2.2 246 5 * 25-Jul-23 10:03 11:03 Fine 2.2 263 4 * 31-Jul-23 11:03 12:03 Fine 2.2 263 4 * 31-Jul-23 11:03 12:03 Fine 2.5 124 4 * 31-Jul-23 11:03 12:03 Fine 2.5 124 4 * 31-Jul-23 11:03 12:03 Fine 2.5 124 4 * 31-Jul-23 11:03 12:03 Fine 2.5 25 124 4 * 31-Jul-23 11:03 12:03 Fine 2.5 25 124 4 * 31-Jul-23 11:03 12:03 Fine 2.5 25 243 4 * 04-Aug-23 8:35 9:35 Fine 0.8 136 3 * 04-Aug-23 9:35 10:35 Fine 2.5 243 4 * 10-Aug-23 10:35 11:35 Fine 2.2 288 4 * 10-Aug-23 10:13 10:13 Cloudy 0.8 242 4 * 10-Aug-23 11:13 10:13 Cloudy 1.9 258 4 * 10-Aug-23 11:13 12:13 Cloudy 1.9 258 4 * 16-Aug-23 9:36 10:36 Fine 2.8 295 5 * 16-Aug-23 9:05 10:05 Fine 1.1 139 4 * 22-Aug-23 11:05 12:05 Fine 1.7 209 4 * 22-Aug-23 11:05 12:05 Fine 1.7 209 4 * 22-Aug-23 9:50 10:50 Cloudy 1.9 158	6
* 13-Jul-23 10:59 11:59 Sunny 3.3 158 3 * 19-Jul-23 8:58 9:58 Cloudy 3.3 137 3 * 19-Jul-23 9:58 10:58 Cloudy 2.2 150 4 * 19-Jul-23 10:58 11:58 Cloudy 3.3 121 3 * 25-Jul-23 9:03 10:03 Fine 2.2 239 4 * 25-Jul-23 10:03 11:03 Fine 2.2 246 5 * 25-Jul-23 10:03 11:03 Fine 2.2 263 4 * 31-Jul-23 10:03 11:03 Fine 2.2 263 4 * 31-Jul-23 10:03 11:03 Fine 3.3 109 4 * 31-Jul-23 10:03 11:03 Fine 2.5 124 4 * 31-Jul-23 11:03 12:03 Fine 2.5 124 4 * 31-Jul-23 11:03 12:03 Fine 2.5 124 4 * 31-Jul-23 11:03 13:03 Fine 4.2 125 3 * 04-Aug-23 8:35 9:35 Fine 0.8 136 3 * 04-Aug-23 9:35 10:35 Fine 2.5 243 4 * 04-Aug-23 9:35 10:35 Fine 2.5 243 4 * 10-Aug-23 10:13 11:13 Cloudy 0.8 242 4 * 10-Aug-23 10:13 11:13 Cloudy 1.9 258 4 * 10-Aug-23 11:13 12:13 Cloudy 1.9 258 4 * 16-Aug-23 10:36 Fine 2.8 295 5 * 16-Aug-23 10:36 Fine 3.9 286 4 * 16-Aug-23 11:36 12:36 Fine 3.9 286 4 * 22-Aug-23 10:05 11:05 Fine 1.1 139 4 * 22-Aug-23 11:05 12:05 Fine 1.7 209 4 * 28-Aug-23 9:50 10:50 Cloudy 1.9 158	5
* 19-Jul-23 8:58 9:58 Cloudy 3.3 137 3 * 19-Jul-23 9:58 10:58 Cloudy 2.2 150 4 * 19-Jul-23 10:58 11:58 Cloudy 3.3 121 3 * 25-Jul-23 9:03 10:03 Fine 2.2 239 4 * 25-Jul-23 10:03 11:03 Fine 2.2 246 5 * 25-Jul-23 11:03 12:03 Fine 2.2 263 4 * 31-Jul-23 10:03 11:03 Fine 3.3 109 4 * 31-Jul-23 10:03 11:03 Fine 3.3 109 4 * 31-Jul-23 10:03 11:03 Fine 2.5 124 4 * 31-Jul-23 12:03 Fine 2.5 124 4 * 31-Jul-23 12:03 Fine 2.5 124 4 * 31-Jul-23 12:03 13:03 Fine 3.3 109 4 * 31-Jul-23 12:03 13:03 Fine 2.5 25 243 4 * 31-Jul-23 12:03 13:03 Fine 2.5 25 243 4 * 04-Aug-23 8:35 9:35 Fine 0.8 136 3 * 04-Aug-23 9:35 10:35 Fine 2.5 243 4 * 10-Aug-23 10:35 11:35 Fine 2.5 243 4 * 10-Aug-23 10:13 10:13 Cloudy 0.8 242 4 * 10-Aug-23 10:13 11:13 Cloudy 0.8 242 4 * 10-Aug-23 10:13 11:13 Cloudy 1.9 258 4 * 16-Aug-23 11:13 12:13 Cloudy 1.9 258 4 * 16-Aug-23 10:36 Fine 2.8 295 5 * 16-Aug-23 10:36 Fine 2.8 295 5 * 16-Aug-23 10:36 Fine 2.8 295 5 * 16-Aug-23 10:36 Fine 2.8 283 4 * 22-Aug-23 10:05 11:05 Fine 1.1 139 4 * 22-Aug-23 10:05 11:05 Fine 1.1 139 4 * 22-Aug-23 10:05 11:05 Fine 1.1 139 4 * 22-Aug-23 10:05 11:05 Fine 1.7 209 4 * 28-Aug-23 9:50 10:50 Cloudy 1.9 158	8
* 19-Jul-23 9:58 10:58 Cloudy 2.2 150 4 * 19-Jul-23 10:58 11:58 Cloudy 3.3 121 3 * 25-Jul-23 9:03 10:03 Fine 2.2 239 4 * 25-Jul-23 10:03 11:03 Fine 2.2 246 5 * 25-Jul-23 11:03 12:03 Fine 2.2 263 4 * 31-Jul-23 10:03 11:03 Fine 3.3 109 4 * 31-Jul-23 11:03 12:03 Fine 2.5 124 44 45 11:04 125 125 12:05 Fine 2.5 124 125 125 126 125 126 126 126 126 126 126 126 126 126 126	7
* 19-Jul-23 9:58 10:58 Cloudy 2.2 150 4 * 19-Jul-23 10:58 11:58 Cloudy 3.3 121 3 * 25-Jul-23 9:03 10:03 Fine 2.2 239 4 * 25-Jul-23 10:03 11:03 Fine 2.2 246 5 * 25-Jul-23 11:03 12:03 Fine 2.2 263 4 * 31-Jul-23 10:03 11:03 Fine 3.3 109 4 * 31-Jul-23 10:03 11:03 Fine 3.3 109 4 * 31-Jul-23 10:03 11:03 Fine 3.3 109 4 * 31-Jul-23 11:03 12:03 Fine 2.5 124 4 * 31-Jul-23 12:03 13:03 Fine 4.2 125 3 * 04-Aug-23 8:35 9:35 Fine 0.8 136 3 * 04-Aug-23 9:35 10:35 Fine 2.5 243 4 * 10-Aug-23 10:35 11:35 Fine 2.2 288 4 * 10-Aug-23 10:35 11:35 Fine 2.2 288 4 * 10-Aug-23 10:13 10:13 Cloudy 0.8 242 4 * 10-Aug-23 10:13 11:13 Cloudy 2.5 292 3 * 10-Aug-23 10:13 11:13 Cloudy 1.9 258 4 * 16-Aug-23 10:36 11:36 Fine 2.8 295 5 * 16-Aug-23 10:36 11:36 Fine 2.8 283 4 * 16-Aug-23 11:36 12:36 Fine 3.9 286 4 * 22-Aug-23 9:05 10:05 Fine 1.1 139 4 * 22-Aug-23 11:05 12:05 Fine 1.7 209 4 * 28-Aug-23 9:50 10:50 Cloudy 1.9 158	8
* 19-Jul-23 10:58 11:58 Cloudy 3.3 121 33 * 25-Jul-23 9:03 10:03 Fine 2.2 239 44 * 25-Jul-23 10:03 11:03 Fine 2.2 246 55 * 25-Jul-23 11:03 12:03 Fine 2.2 263 44 * 31-Jul-23 10:03 11:03 Fine 3.3 109 44 * 31-Jul-23 11:03 12:03 Fine 2.5 124 44 * 31-Jul-23 11:03 12:03 Fine 2.5 124 44 * 31-Jul-23 12:03 13:03 Fine 4.2 125 33 * 04-Aug-23 8:35 9:35 Fine 0.8 136 33 * 04-Aug-23 9:35 10:35 Fine 2.5 243 44 * 10-Aug-23 10:35 11:35 Fine 2.2 288 44 * 10-Aug-23 9:13 10:13 Cloudy 0.8 242 44 * 10-Aug-23 10:13 11:13 Cloudy 0.8 242 44 * 10-Aug-23 10:13 11:13 Cloudy 1.9 258 44 * 16-Aug-23 10:36 Fine 2.8 295 55 * 16-Aug-23 10:36 Fine 3.9 286 44 * 22-Aug-23 10:05 11:05 Fine 1.1 139 44 * 22-Aug-23 11:05 12:05 Fine 1.7 209 44 * 28-Aug-23 9:50 10:50 Cloudy 1.9 158	2
* 25-Jul-23 9:03 10:03 Fine 2.2 239 44 25-Jul-23 10:03 11:03 Fine 2.2 246 55 25-Jul-23 11:03 12:03 Fine 2.2 263 44 31-Jul-23 10:03 11:03 Fine 3.3 109 44 31-Jul-23 11:03 12:03 Fine 2.5 124 44 31-Jul-23 12:03 13:03 Fine 2.5 124 44 31-Jul-23 12:03 13:03 Fine 2.5 124 44 31-Jul-23 12:03 13:03 Fine 4.2 125 33 40-Aug-23 8:35 9:35 Fine 0.8 136 33 40-Aug-23 9:35 10:35 Fine 2.5 243 44 45 46 47 47 47 47 47 47 47 47 47 47 47 47 47	5
* 25-Jul-23 10:03 11:03 Fine 2.2 246 55 * 25-Jul-23 11:03 12:03 Fine 2.2 263 45 * 31-Jul-23 10:03 11:03 Fine 3.3 109 45 * 31-Jul-23 11:03 12:03 Fine 2.5 124 46 * 31-Jul-23 12:03 13:03 Fine 2.5 124 47 * 31-Jul-23 12:03 13:03 Fine 4.2 125 33 * 04-Aug-23 8:35 9:35 Fine 0.8 136 35 * 04-Aug-23 9:35 10:35 Fine 2.5 243 47 * 04-Aug-23 10:35 11:35 Fine 2.2 288 47 * 10-Aug-23 9:13 10:13 Cloudy 0.8 242 47 * 10-Aug-23 10:13 11:13 Cloudy 0.8 242 47 * 10-Aug-23 10:13 11:13 Cloudy 1.9 258 47 * 10-Aug-23 11:13 12:13 Cloudy 1.9 258 47 * 16-Aug-23 10:36 Fine 2.8 295 55 * 16-Aug-23 10:36 Fine 2.8 283 47 * 16-Aug-23 10:36 11:36 Fine 2.8 283 47 * 16-Aug-23 11:36 12:36 Fine 3.9 286 47 * 22-Aug-23 10:05 10:05 Fine 1.1 139 47 * 22-Aug-23 10:05 11:05 Fine 1.1 139 47 * 22-Aug-23 11:05 12:05 Fine 1.7 209 47 * 28-Aug-23 9:50 10:50 Cloudy 1.9 158	9
* 25-Jul-23 11:03 12:03 Fine 2.2 263 44 * 31-Jul-23 10:03 11:03 Fine 3.3 109 44 * 31-Jul-23 11:03 12:03 Fine 2.5 124 44 * 31-Jul-23 12:03 13:03 Fine 4.2 125 33 * 04-Aug-23 8:35 9:35 Fine 0.8 136 34 * 04-Aug-23 9:35 10:35 Fine 2.5 243 44 * 04-Aug-23 10:35 11:35 Fine 2.2 288 44 * 10-Aug-23 9:13 10:13 Cloudy 0.8 242 44 * 10-Aug-23 10:13 11:13 Cloudy 2.5 292 34 * 10-Aug-23 10:13 11:13 Cloudy 1.9 258 44 * 16-Aug-23 9:36 10:36 Fine 2.8 295 55 * 16-Aug-23 10:36 11:36 Fine 2.8 283 44 * 16-Aug-23 10:36 11:36 Fine 2.8 283 44 * 22-Aug-23 10:05 11:05 Fine 1.1 139 45 * 22-Aug-23 10:05 11:05 Fine 1.7 209 45 * 28-Aug-23 9:50 10:50 Cloudy 1.9 158	5
* 31-Jul-23 10:03 11:03 Fine 3.3 109 4 * 31-Jul-23 11:03 12:03 Fine 2.5 124 4 * 31-Jul-23 12:03 13:03 Fine 4.2 125 3 * 04-Aug-23 8:35 9:35 Fine 0.8 136 3 * 04-Aug-23 9:35 10:35 Fine 2.5 243 4 * 04-Aug-23 10:35 11:35 Fine 2.2 288 4 * 10-Aug-23 9:13 10:13 Cloudy 0.8 242 4 * 10-Aug-23 10:13 11:13 Cloudy 2.5 292 3 * 10-Aug-23 10:13 11:13 Cloudy 1.9 258 4 * 16-Aug-23 9:36 10:36 Fine 2.8 295 5 * 16-Aug-23 10:36 11:36 Fine 2.8 283 4 * 16-Aug-23 10:36 11:36 Fine 3.9 286 4 * 22-Aug-23 9:05 10:05 Fine 1.1 139 4 * 22-Aug-23 10:05 11:05 Fine 1.7 209 4 * 28-Aug-23 9:50 10:50 Cloudy 1.9 158	7
* 31-Jul-23 11:03 12:03 Fine 2.5 124 4 * 31-Jul-23 12:03 13:03 Fine 4.2 125 3 * 04-Aug-23 8:35 9:35 Fine 0.8 136 3 * 04-Aug-23 9:35 10:35 Fine 2.5 243 4 * 04-Aug-23 10:35 11:35 Fine 2.2 288 4 * 10-Aug-23 9:13 10:13 Cloudy 0.8 242 4 * 10-Aug-23 10:13 11:13 Cloudy 2.5 292 3 * 10-Aug-23 11:13 12:13 Cloudy 1.9 258 4 * 16-Aug-23 9:36 10:36 Fine 2.8 295 5 * 16-Aug-23 10:36 11:36 Fine 2.8 283 4 * 16-Aug-23 11:36 12:36 Fine 3.9 286 4 * 22-Aug-23 9:05 10:05 Fine 1.1 139 4 * 22-Aug-23 10:05 11:05 Fine 1.7 209 4 * 28-Aug-23 9:50 10:50 Cloudy 1.9 158	4
* 31-Jul-23 12:03 13:03 Fine 4.2 125 33 * 04-Aug-23 8:35 9:35 Fine 0.8 136 34 * 04-Aug-23 9:35 10:35 Fine 2.5 243 44 * 04-Aug-23 10:35 11:35 Fine 2.2 288 44 * 10-Aug-23 9:13 10:13 Cloudy 0.8 242 44 * 10-Aug-23 10:13 11:13 Cloudy 2.5 292 33 * 10-Aug-23 11:13 12:13 Cloudy 1.9 258 44 * 16-Aug-23 9:36 10:36 Fine 2.8 295 55 * 16-Aug-23 10:36 11:36 Fine 2.8 283 44 * 16-Aug-23 10:36 11:36 Fine 3.9 286 44 * 22-Aug-23 9:05 10:05 Fine 1.1 139 44 * 22-Aug-23 10:05 11:05 Fine 1.7 209 44 * 28-Aug-23 9:50 10:50 Cloudy 1.9 158	1
* 04-Aug-23 8:35 9:35 Fine 0.8 136 3 * 04-Aug-23 9:35 10:35 Fine 2.5 243 4 * 04-Aug-23 10:35 11:35 Fine 2.2 288 4 * 10-Aug-23 9:13 10:13 Cloudy 0.8 242 4 * 10-Aug-23 10:13 11:13 Cloudy 2.5 292 3 * 10-Aug-23 11:13 12:13 Cloudy 1.9 258 4 * 16-Aug-23 9:36 10:36 Fine 2.8 295 5 * 16-Aug-23 10:36 11:36 Fine 2.8 283 4 * 16-Aug-23 11:36 12:36 Fine 3.9 286 4 * 22-Aug-23 9:05 10:05 Fine 1.1 139 4 * 22-Aug-23 10:05 11:05 Fine 2.2 139 5 * 22-Aug-23 11:05 12:05 Fine 1.7 209 4 * 28-Aug-23 9:50 10:50 Cloudy 1.9 158	5
* 04-Aug-23 9:35 10:35 Fine 2.5 243 4 * 04-Aug-23 10:35 11:35 Fine 2.2 288 4 * 10-Aug-23 9:13 10:13 Cloudy 0.8 242 4 * 10-Aug-23 10:13 11:13 Cloudy 2.5 292 3 * 10-Aug-23 11:13 12:13 Cloudy 1.9 258 4 * 16-Aug-23 9:36 10:36 Fine 2.8 295 5 * 16-Aug-23 10:36 11:36 Fine 2.8 283 4 * 16-Aug-23 10:36 11:36 Fine 3.9 286 4 * 22-Aug-23 9:05 10:05 Fine 1.1 139 4 * 22-Aug-23 10:05 11:05 Fine 2.2 139 5 * 22-Aug-23 9:50 10:50 Cloudy 1.9 158	
* 04-Aug-23 10:35 11:35 Fine 2.2 288 4 * 10-Aug-23 9:13 10:13 Cloudy 0.8 242 4 * 10-Aug-23 10:13 11:13 Cloudy 2.5 292 3 * 10-Aug-23 11:13 12:13 Cloudy 1.9 258 4 * 16-Aug-23 9:36 10:36 Fine 2.8 295 5 * 16-Aug-23 10:36 11:36 Fine 2.8 283 4 * 16-Aug-23 11:36 12:36 Fine 3.9 286 4 * 22-Aug-23 9:05 10:05 Fine 1.1 139 4 * 22-Aug-23 10:05 11:05 Fine 2.2 139 5 * 22-Aug-23 9:50 10:50 Cloudy 1.9 158	
* 10-Aug-23 9:13 10:13 Cloudy 0.8 242 44 * 10-Aug-23 10:13 11:13 Cloudy 2.5 292 33 * 10-Aug-23 11:13 12:13 Cloudy 1.9 258 44 * 16-Aug-23 9:36 10:36 Fine 2.8 295 55 * 16-Aug-23 10:36 11:36 Fine 2.8 283 44 * 16-Aug-23 11:36 12:36 Fine 3.9 286 44 * 22-Aug-23 9:05 10:05 Fine 1.1 139 44 * 22-Aug-23 11:05 12:05 Fine 1.7 209 44 * 28-Aug-23 9:50 10:50 Cloudy 1.9 158	
* 10-Aug-23	
* 10-Aug-23	
* 16-Aug-23 9:36 10:36 Fine 2.8 295 5 * 16-Aug-23 10:36 11:36 Fine 2.8 283 4 * 16-Aug-23 11:36 12:36 Fine 3.9 286 4 * 22-Aug-23 9:05 10:05 Fine 1.1 139 4 * 22-Aug-23 10:05 11:05 Fine 2.2 139 5 * 22-Aug-23 11:05 12:05 Fine 1.7 209 4 * 28-Aug-23 9:50 10:50 Cloudy 1.9 158	
* 16-Aug-23 10:36 11:36 Fine 2.8 283 44 * 16-Aug-23 11:36 12:36 Fine 3.9 286 44 * 22-Aug-23 9:05 10:05 Fine 1.1 139 44 * 22-Aug-23 10:05 11:05 Fine 2.2 139 55 * 22-Aug-23 11:05 12:05 Fine 1.7 209 44 * 28-Aug-23 9:50 10:50 Cloudy 1.9 158	
* 16-Aug-23 11:36 12:36 Fine 3.9 286 4 * 22-Aug-23 9:05 10:05 Fine 1.1 139 4 * 22-Aug-23 10:05 11:05 Fine 2.2 139 5 * 22-Aug-23 11:05 12:05 Fine 1.7 209 4 * 28-Aug-23 9:50 10:50 Cloudy 1.9 158 5	
* 22-Aug-23 9:05 10:05 Fine 1.1 139 4 * 22-Aug-23 10:05 11:05 Fine 2.2 139 5 * 22-Aug-23 11:05 12:05 Fine 1.7 209 4 * 28-Aug-23 9:50 10:50 Cloudy 1.9 158 5	
* 22-Aug-23 10:05 11:05 Fine 2.2 139 5 * 22-Aug-23 11:05 12:05 Fine 1.7 209 4 * 28-Aug-23 9:50 10:50 Cloudy 1.9 158 5	
* 22-Aug-23 11:05 12:05 Fine 1.7 209 4 * 28-Aug-23 9:50 10:50 Cloudy 1.9 158 5	
* 28-Aug-23 9:50 10:50 Cloudy 1.9 158 5	
20-Aug-23 3.30 10.30 Cloudy 1.3 130	
* 28-Aug-23 10:50 11:50 Cloudy 0.8 283 4	
* 20 A - 22 14 F0 12 F0 Clouds 0.0 12 A	
,	7
	9
07-36p-23 10.10 11.10 Cloudy 1.4 101	5
	2
	1
AND BUILDING POLICE PROPERTY PROPERTY TO SERVICE TO SER	5
	9
·	3
Charles 1 (1994) 2 (1994) 1 (1	9
	6
	5
·	6
	8
The state of the s	4
	0
* 29-Sep-23 10:41 11:41 Cloudy 5.3 117 4	2

*Note: During the reporting period, monitoring station AMS1 was no longer open for monitoring from September 2022, due to relocation of the Hong Kong Society for the Blind Workshop. Temporary air quality monitoring station, AMS1-T was used to conduct dust monitoring in September 2022. Details of temporary alternative monitoring locations are presented in Temporary Alternative Proposal for Monitoring Station as proposed by ET and agreed by IEC dated 6 January 2021.

Graphical Presentation for 1-hour TSP Monitoring at AMS1/AMS1-T



Kai Tak Sports Park

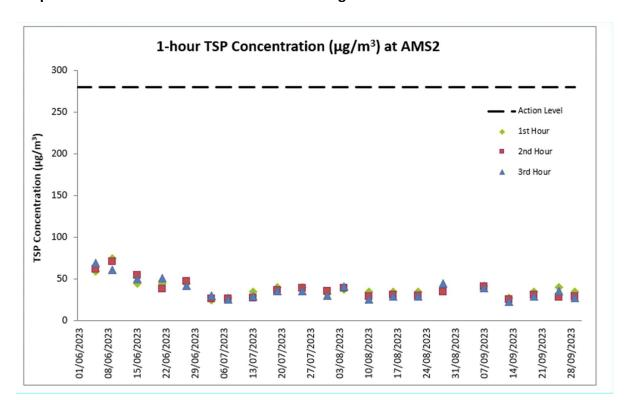
					- 0.		2023					
Construction Activities	Jan	Feb	Mar	Apr	May	Jun	Jul	Aug	Sep	Oct	Nov	Dec
Plants Mobilization												
Loading/ Unloading of Materials									i			
Excavation								2		_		
C&D Waste Disposal									-			
Concreting									- 4			
Lifting								- 1				
C&D Materials Internal Transportation								-	-			
Main Stadium Pre-cast Material Delivery											J.	
Construction of Drainage Layer (PSG)												
Landscape Work	0.											

							2023					
Construction Activities	Jan	Feb	Mar	Apr	May	Jun	Jul	Aug	Sep	Oct	Nov	Dec
Loading/Unloading of Materials												
Excavation												
Concreting												
C&D Waste Disposal							-	-	4			

Data for 1-hour TSP Monitoring at Station AMS2

Date	Start Time	Finish Time	Weather	Wind Speed (m/s)	Wind Direction (deg)	1-hour TSP (μg/m³)
03-Jul-23	8:19	9:19	Cloudy	1.1	130	24
03-Jul-23	9:19	10:19	Cloudy	0.6	179	26
03-Jul-23	10:19	11:19	Cloudy	2.5	137	30
07-Jul-23	8:25	9:25	Fine	3.1	248	27
07-Jul-23	9:25	10:25	Fine	3.1	249	26
07-Jul-23	10:25	11:25	Fine	2.8	240	25
13-Jul-23	8:15	9:15	Sunny	0.0	variable	34
13-Jul-23	9:15	10:15	Sunny	0.8	156	27
13-Jul-23	10:15	11:15	Sunny	3.3	152	29
19-Jul-23	8:15	9:15	Cloudy	1.9	144	40
19-Jul-23	9:15	10:15	Cloudy	2.2	148	36
19-Jul-23	10:15	11:15	Cloudy	1.9	142	35
25-Jul-23	8:26	9:26	Fine	3.3	271	40
25-Jul-23	9:26	10:26	Fine	1.9	243	39
25-Jul-23	10:26	11:26	Fine	2.5	263	35
31-Jul-23	9:12	10:12	Fine	3.1	124	32
31-Jul-23	10:12	11:12	Fine	3.3	120	35
31-Jul-23	11:12	12:12	Fine	3.1	112	30
04-Aug-23	8:19	9:19	Fine	1.9	219	37
04-Aug-23	9:19	10:19	Fine	1.7	241	39
04-Aug-23	10:19	11:19	Fine	2.5	264	41
10-Aug-23	8:30	9:30	Cloudy	0.8	252	34
10-Aug-23	9:30	10:30	Cloudy	0.8	248	29
10-Aug-23	10:30	11:30	Cloudy	2.2	264	25
16-Aug-23	8:53	9:53	Fine	1.9	297	34
16-Aug-23	9:53	10:53	Fine	3.3	285	31
16-Aug-23	10:53	11:53	Fine	2.8	284	29
22-Aug-23	8:23	9:23	Fine	0.3	130	34
22-Aug-23 22-Aug-23	9:23	10:23	Fine	1.7	131	30
22-Aug-23 22-Aug-23	10:23	11:23	Fine	2.5	149	29
M	Service At	5370 G29 B				40
28-Aug-23	9:07	10:07	Cloudy	1.1	158	34
28-Aug-23	10:07	11:07	Cloudy	1.7	153	
28-Aug-23	11:07	12:07	Cloudy	1.4	311	44
07-Sep-23	8:25	9:25	Cloudy		156	42
07-Sep-23	9:25	10:25	Cloudy	2.5	141	
07-Sep-23	10:25	11:25	Cloudy	0.8	165	39
13-Sep-23	8:27	9:27	Fine	1.1	128	27
13-Sep-23	9:27	10:27	Fine	2.8	131	25
13-Sep-23	10:27	11:27	Fine	3.3	128	23
19-Sep-23	9:03	10:03	Fine	0.3	227	34
19-Sep-23	10:03	11:03	Fine	3.3	156	31
19-Sep-23	11:03	12:03	Fine	2.5	151	29
25-Sep-23	9:00	10:00	Fine	2.5	111	40
25-Sep-23	10:00	11:00	Fine	5.0	116	28
25-Sep-23	11:00	12:00	Fine	6.1	116	35
29-Sep-23	8:30	9:30	Cloudy	3.3	117	34
29-Sep-23	9:30	10:30	Cloudy	4.2	110	29
29-Sep-23	10:30	11:30	Cloudy	3.9	102	27

Graphical Presentation for 1-hour TSP Monitoring at AMS2



Kai Tak Sports Park

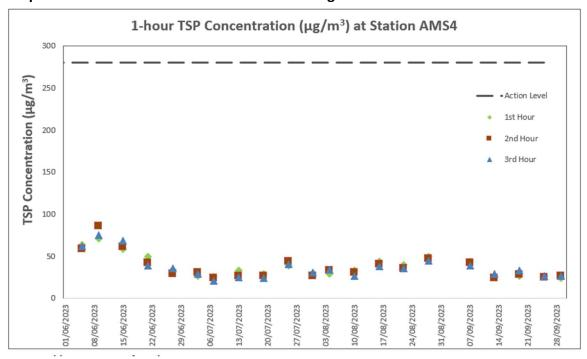
				w.	- 10		2023	980		97		10
Construction Activities	Jan	Feb	Mar	Apr	May	Jun	Jul	Aug	Sep	Oct	Nov	Dec
Plants Mobilization								36/3				
Loading/ Unloading of Materials						Į.		- 4				
Excavation								- 4				
C&D Waste Disposal								10/11				
Concreting								- Shi				
Lifting								- 0				
C&D Materials Internal Transportation								Co. I				
Main Stadium Pre-cast Material Delivery								to u				
Construction of Drainage Layer (PSG)								COLU.				
Landscape Work												

							2023					
Construction Activities	Jan	Feb	Mar	Apr	May	Jun	Jul	Aug	Sep	Oct	Nov	Dec
Loading/Unloading of Materials							1			_		
Excavation										_		
Concreting								-	ls.			
C&D Waste Disposal									-	-		

Data for 1-hour TSP Monitoring at Station AMS4

Date	Start Time	Finish Time	Weather	Wind Speed (m/s)	Wind Direction (deg)	1-hour TSP (μg/m³)
03-Jul-23	9:55	10:55	Fine	1.9	128	27
03-Jul-23	10:55	11:55	Fine	1.4	155	31
03-Jul-23	11:55	12:55	Fine	1.7	168	29
07-Jul-23	8:57	9:57	Fine	3.3	247	26
07-Jul-23	9:57	10:57	Fine	3.3	252	24
07-Jul-23	10:57	11:57	Fine	1.7	236	21
13-Jul-23	9:51	10:51	Sunny	1.7	162	33
13-Jul-23	10:51	11:51	Sunny	3.3	160	27
13-Jul-23	11:51	12:51	Sunny	3.3	154	25
19-Jul-23	9:50	10:50	Cloudy	1.9	152	29
19-Jul-23	10:50	11:50	Cloudy	3.3	131	27
19-Jul-23	11:50	12:50	Cloudy	3.1	156	24
25-Jul-23	9:57	10:57	Fine	1.9	240	39
25-Jul-23	10:57	11:57	Fine	2.2	252	44
25-Jul-23	11:57	12:57	Fine	2.5	258	41
31-Jul-23	10:58	11:58	Fine	2.8	123	30
31-Jul-23	11:58	12:58	Fine	4.2	127	27
31-Jul-23	12:58	13:58	Fine	3.9	97	31
04-Aug-23	9:55	10:55	Fine	1.9	258	29
04-Aug-23	10:55	11:55	Fine	3.3	301	33
04-Aug-23	11:55	12:55	Fine	3.3	277	34
10-Aug-23	9:57	10:57	Cloudy	1.7	268	33
10-Aug-23	10:57	11:57	Cloudy	2.5	243	31
10-Aug-23	11:57	12:57	Cloudy	2.5	250	27
16-Aug-23	10:30	11:30	Fine	3.1	291	44
16-Aug-23	11:30	12:30	Fine	3.6	287	41
16-Aug-23	12:30	13:30	Fine	3.6	279	38
22-Aug-23	10:00	11:00	Fine	2.2	144	40
22-Aug-23	11:00	12:00	Fine	2.2	205	36
22-Aug-23	12:00	13:00	Fine	2.8	282	36
28-Aug-23	10:58	11:58	Fine	1.9	304	50
28-Aug-23	11:58	12:58	Fine	1.1	146	47
28-Aug-23	12:58	13:58	Fine	3.3	155	45
07-Sep-23	9:55	10:55	Cloudy	3.3	157	44
07-Sep-23	10:55	11:55	Cloudy	1.7	154	42
07-Sep-23	11:55	12:55	Cloudy	2.2	159	39
13-Sep-23	9:55	10:55	Fine	2.5	137	27
13-Sep-23	10:55	11:55	Fine	3.1	151	24
13-Sep-23	11:55	12:55	Fine	3.9	137	29
19-Sep-23	10:42	11:42	Fine	3.6	156	27
19-Sep-23	11:42	12:42	Fine	3.3	158	28
19-Sep-23	12:42	13:42	Fine	4.4	155	33
25-Sep-23	10:39	11:39	Fine	5.3	100	27
25-Sep-23	11:39	12:39	Fine	5.3	110	25
25-Sep-23	12:39	13:39	Fine	4.7	105	27
29-Sep-23	8:51	9:51	Cloudy	3.9	116	24
29-Sep-23	9:51	10:51	Cloudy	3.9	120	27
29-Sep-23	10:51	11:51	Cloudy	4.7	114	27

Graphical Presentation for 1-hour TSP Monitoring at AMS4



Kai Tak Sports Park

		X-1					2023	935		97		
Construction Activities	Jan	Feb	Mar	Apr	May	Jun	Jul	Aug	Sep	Oct	Nov	Dec
Plants Mobilization												
Loading/ Unloading of Materials				Ţ,								
Excavation												
C&D Waste Disposal								10.75				
Concreting												
Lifting												
C&D Materials Internal Transportation												
Main Stadium Pre-cast Material Delivery												
Construction of Drainage Layer (PSG)												
Landscape Work									-			

						20	023	2.3			-	
Construction Activities	Jan	Feb	Mar	Apr	May	Jun	Jul	Aug	Sep	Oct	Nov	Dec
Loading/Unloading of Materials									į.			
Excavation		a						1				
Concreting								T T	de.			
C&D Waste Disposal					ĺ)							

Data for Noise Monitoring at Station NMS1/NMS1-T

	Date	Time	Weather	L _{eq(5min)}	L ₁₀	L ₉₀	Measured L _{eq(30min)}
*	03-Jul-23	09:05	Cloudy	71.9	74.8	63.3	
*	03-Jul-23	09:10	Cloudy	72.7	75.2	62.4	
*	03-Jul-23	09:15	Cloudy	71.6	74.5	62.9	74.0
*	03-Jul-23	09:20	Cloudy	72.1	75.0	63.6	71.9
*	03-Jul-23	09:25	Cloudy	71.7	74.1	62.4	
*	03-Jul-23	09:30	Cloudy	71.0	74.2	63.3	
*	13-Jul-23	09:02	Sunny	71.7	74.8	62.5	
*	13-Jul-23	09:07	Sunny	72.9	75.4	63.6	
*	13-Jul-23	09:12	Sunny	71.3	74.2	63.9	
*	13-Jul-23	09:17	Sunny	72.1	75.0	63.4	72.3
*	13-Jul-23	09:22	Sunny	72.6	75.7	62.6	
*	13-Jul-23	09:27	Sunny	73.0	76.3	63.2	
*	19-Jul-23	09:01	Cloudy	71.6	74.0	62.3	-
*	19-Jul-23	09:06	Cloudy	72.1	75.2	63.4	
*	19-Jul-23	09:11	Cloudy	73.9	76.5	63.8	
*	19-Jul-23	09:16	Cloudy	71.6	74.7	62.7	72.5
*	19-Jul-23	09:21	Cloudy	72.2	76.0	64.2	
*	19-Jul-23	09:26	Cloudy	73.0	76.9	64.4	
*	25-Jul-23	09:06	Fine	71.6	74.4	62.5	
*	25-Jul-23	09:11	Fine	72.3	75.7	63.6	
*	25-Jul-23	09:16	Fine	73.8	76.2	64.9	
*	25-Jul-23	09:21	Fine	71.2	74.9	62.4	72.1
*	25-Jul-23	09:26	Fine	72.1	75.0	64.6	
*	25-Jul-23	09:31	Fine	71.0	74.1	62.2	
*	31-Jul-23	10:05	Fine	70.4	73.6	60.9	
*	31-Jul-23	10:10	Fine	71.7	74.5	61.5	
*	31-Jul-23	10:15	Fine	71.5	74.5	63.5	
*	31-Jul-23	10:13	Fine	72.4	75.7	63.3	71.4
*	31-Jul-23	10:25	Fine	71.5	74.5	62.5	
*	31-Jul-23	10:30	Fine	70.3	74.0	61.5	
*	10-Aug-23	09:16	Cloudy	71.1	74.6	62.3	
*	10-Aug-23 10-Aug-23	09:10	Cloudy	71.5	74.0	62.4	
*	10-Aug-23 10-Aug-23	09:26	Cloudy	72.1	75.2	63.1	
*	10-Aug-23 10-Aug-23	09:31	Cloudy		75.5	63.7	72.1
*		09:36	•	72.9	73.3 74.8	62.2	
*	10-Aug-23	09:41	Cloudy Cloudy	71.6 73.2	76.9	64.8	
*	10-Aug-23		Fine	72.4	75.4	63.5	
*	16-Aug-23	09:39 09:44	Fine		74.5	62.6	
*	16-Aug-23			71.3		64.7	
*	16-Aug-23	09:49	Fine	73.0	76.2		72.4
*	16-Aug-23	09:54	Fine	71.8	74.9	62.9	
*	16-Aug-23	09:59	Fine	73.1	76.0	64.4	
*	16-Aug-23	10:04	Fine	72.7	75.8	63.2	
*	22-Aug-23	09:08	Fine	71.6	74.5	63.6	
*	22-Aug-23	09:13	Fine	72.4	75.5 74.2	64.7	
*	22-Aug-23	09:18	Fine	71.3	74.2	63.1	72.6
*	22-Aug-23	09:23	Fine	72.1	75.0	62.0	
*	22-Aug-23	09:28	Fine	73.9	76.8	63.9	
*	22-Aug-23	09:33	Fine	73.7	76.7	64.4	
	28-Aug-23	09:53	Cloudy	69.4	72.2	59.2	
*	28-Aug-23	09:58	Cloudy	69.5	73.1	60.0	
*	28-Aug-23	10:03	Cloudy	71.0	74.1	62.2	71.1
*	28-Aug-23	10:08	Cloudy	69.6	72.9	61.5	
*	28-Aug-23	10:13	Cloudy	72.6	76.5	63.4	
*	28-Aug-23	10:18	Cloudy	72.9	76.7	62.2	

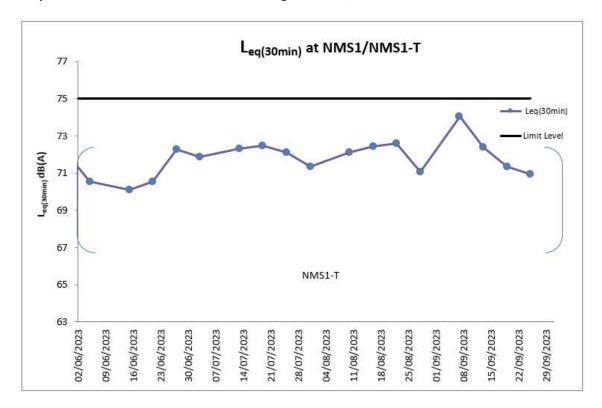
	Date	Time	Weather	L _{eq(5min)}	L ₁₀	L ₉₀	Measured L _{eq(30min)}
*	07-Sep-23	09:13	Cloudy	74.5	77.6	64.7	
*	07-Sep-23	09:18	Cloudy	73.9	76.4	63.2	
*	07-Sep-23	09:23	Cloudy	73.3	76.8	63.9	74.0
*	07-Sep-23	09:28	Cloudy	74.2	77.4	64.1	74.0
*	07-Sep-23	09:33	Cloudy	73.1	76.0	63.6	
*	07-Sep-23	09:38	Cloudy	75.0	78.1	64.4	
*	13-Sep-23	09:13	Fine	71.7	74.4	61.5	
*	13-Sep-23	09:18	Fine	72.3	75.6	62.8	
*	13-Sep-23	09:23	Fine	71.2	74.9	60.7	72.4
*	13-Sep-23	09:28	Fine	73.1	76.0	62.6	72.4
*	13-Sep-23	09:33	Fine	72.8	76.4	61.4	
*	13-Sep-23	09:38	Fine	73.0	76.2	62.1	
*	19-Sep-23	09:52	Fine	70.0	74.1	59.1	
*	19-Sep-23	09:57	Fine	71.0	74.4	61.6	
*	19-Sep-23	10:02	Fine	70.4	73.6	62.5	71.4
*	19-Sep-23	10:07	Fine	72.3	75.6	62.7	/1.4
*	19-Sep-23	10:12	Fine	72.3	74.9	62.1	
*	19-Sep-23	10:17	Fine	71.6	72.7	63.6	
*	25-Sep-23	09:49	Fine	71.6	74.4	63.5	
*	25-Sep-23	09:54	Fine	69.7	73.1	62.6	
*	25-Sep-23	09:59	Fine	70.2	74.0	63.9	70.0
*	25-Sep-23	10:04	Fine	70.3	74.0	63.6	70.9
*	25-Sep-23	10:09	Fine	71.9	74.8	64.2	
*	25-Sep-23	10:14	Fine	71.5	74.7	64.0	

* Note:

During the reporting period, monitoring station NMS1 was no longer open for impact monitoring from September 2022, due to relocation of the Hong Kong Society for the Blind Workshop.

Temporary noise monitoring station, NMS1-T was used to conduct noise monitoring in September 2022. Details of temporary alternative monitoring locations are presented in Temporary Alternative Proposal for Monitoring Station as proposed by ET and agreed by IEC dated 6 January 2021.

Graphical Presentation for Noise Monitoring at NMS1/NMS1-T



Kai Tak Sports Park

							2023					
Construction Activities	Jan	Feb	Mar	Apr	May	Jun	Jul	Aug	Sep	Oct	Nov	Dec
Plants Mobilization												
Loading/ Unloading of Materials												
Excavation												
C&D Waste Disposal												
Concreting												
Lifting										_		
C&D Materials Internal Transportation										_		
Main Stadium Pre-cast Material Delivery												
Construction of Drainage Layer (PSG)												
Landscape Work												

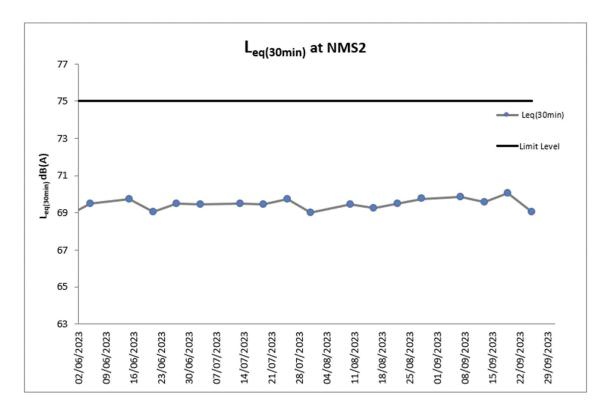
		2023											
Construction Activities	Jan	Feb	Mar	Apr	May	Jun	Jul	Aug	Sep	Oct	Nov	Dec	
Loading/Unloading of Materials													
Excavation							_						
Concreting													
C&D Waste Disposal													

Data for Noise Monitoring at Station NMS2

Date	Time	Weather	L _{eq(5min)}	L ₁₀	L ₉₀	Measured L _{eq(30min)}
03-Jul-23	08:22	Cloudy	68.7	70.6	64.6	
03-Jul-23	08:27	Cloudy	68.9	70.8	64.5	
03-Jul-23	08:32	Cloudy	69.6	71.3	65.4	69.5
03-Jul-23	08:37	Cloudy	69.2	72.1	65.3	09.5
03-Jul-23	08:42	Cloudy	70.0	73.7	66.2	
03-Jul-23	08:47	Cloudy	70.2	72.0	65.9	
13-Jul-23	08:18	Sunny	69.9	73.5	64.8	
13-Jul-23	08:23	Sunny	68.6	71.7	64.4	
13-Jul-23	08:28	Sunny	69.5	72.3	64.6	
13-Jul-23	08:33	Sunny	68.2	71.9	64.5	69.5
13-Jul-23	08:38	Sunny	70.1	73.0	65.1	
13-Jul-23	08:43	Sunny	70.3	73.2	65.0	
19-Jul-23	08:18	Cloudy	68.9	71.8	64.7	
19-Jul-23	08:23	Cloudy	69.5	72.4	65.6	
19-Jul-23	08:28	Cloudy	68.3	70.2	64.9	
19-Jul-23	08:33	Cloudy	69.4	71.7	65.4	69.4
19-Jul-23	08:38	Cloudy	70.1	72.0	65.1	
19-Jul-23			70.2	73.2	65.2	
and the second second	08:43 08:23	Cloudy	1.000.00000	11,000,000		
25-Jul-23		Fine	69.7	72.0	65.1	
25-Jul-23	08:28	Fine	68.2	71.2	64.3	
25-Jul-23	08:33	Fine	69.1	72.9	65.4	69.7
25-Jul-23	08:38	Fine	70.6	73.5	66.9	
25-Jul-23	08:43	Fine	70.8	73.7	66.4	
25-Jul-23	08:48	Fine	69.4	72.6	65.6	
31-Jul-23	09:19	Fine	68.7	71.0	65.0	
31-Jul-23	09:24	Fine	68.7	71.3	64.7	
31-Jul-23	09:29	Fine	68.2	70.8	64.4	69.0
31-Jul-23	09:34	Fine	68.3	70.6	64.7	03.0
31-Jul-23	09:39	Fine	69.2	71.7	65.2	
31-Jul-23	09:44	Fine	70.6	72.9	65.2	
10-Aug-23	08:33	Cloudy	69.4	72.0	65.9	
10-Aug-23	08:38	Cloudy	68.1	71.8	64.7	
10-Aug-23	08:43	Cloudy	69.9	72.2	65.1	60.5
10-Aug-23	08:48	Cloudy	70.4	73.3	65.2	69.5
10-Aug-23	08:53	Cloudy	69.0	72.5	65.7	
10-Aug-23	08:58	Cloudy	69.6	72.6	65.6	
16-Aug-23	08:56	Fine	68.4	70.2	64.3	
16-Aug-23	09:01	Fine	69.0	71.1	65.6	
16-Aug-23	09:06	Fine	69.5	71.4	65.7	
16-Aug-23	09:11	Fine	68.9	70.8	64.9	69.3
16-Aug-23	09:16	Fine	69.6	71.6	65.1	
16-Aug-23	09:21	Fine	70.0	72.4	65.2	
22-Aug-23	08:25	Fine	68.4	71.4	64.5	
22-Aug-23	08:30	Fine	70.3	73.2	65.6	
22-Aug-23 22-Aug-23	08:35	Fine	69.8	72.7	65.1	
22-Aug-23 22-Aug-23	08:40	Fine	69.2	72.7	65.9	69.5
22-Aug-23 22-Aug-23						
	08:45	Fine	68.1	71.0	64.2	
22-Aug-23	08:50	Fine	70.6	73.0	65.7	
28-Aug-23	09:10	Cloudy	69.5	72.6	64.7	
28-Aug-23	09:15	Cloudy	70.4	73.8	65.9	
28-Aug-23	09:20	Cloudy	69.9	71.3	64.4	69.8
28-Aug-23	09:25	Cloudy	70.2	73.6	65.1	
28-Aug-23	09:30	Cloudy	69.1	72.0	64.2	
28-Aug-23	09:35	Cloudy	69.3	72.7	64.6	

Date	Time	Weather	L _{eq(5min)}	L ₁₀	L ₉₀	Measured L _{eq(30min)}
07-Sep-23	08:28	Cloudy	69.6	72.5	63.4	
07-Sep-23	08:33	Cloudy	70.4	73.3	64.5	
07-Sep-23	08:38	Cloudy	70.2	73.6	64.7	69.9
07-Sep-23	08:43	Cloudy	69.1	72.0	63.9	05.5
07-Sep-23	08:48	Cloudy	69.7	72.8	64.2	
07-Sep-23	08:53	Cloudy	70.0	73.7	64.1	
13-Sep-23	08:30	Fine	69.3	72.4	65.5	
13-Sep-23	08:35	Fine	68.2	71.0	64.6	
13-Sep-23	08:40	Fine	70.1	73.7	65.2	69.6
13-Sep-23	08:45	Fine	70.8	73.9	65.9	09.0
13-Sep-23	08:50	Fine	69.6	72.7	65.6	
13-Sep-23	08:55	Fine	69.0	72.1	65.0	
19-Sep-23	09:05	Fine	69.9	71.9	66.8	
19-Sep-23	09:10	Fine	69.5	72.3	65.8	
19-Sep-23	09:15	Fine	69.5	71.5	66.4	70.0
19-Sep-23	09:20	Fine	70.9	72.2	66.0	70.0
19-Sep-23	09:25	Fine	71.0	71.8	65.5	
19-Sep-23	09:30	Fine	69.1	71.0	66.4	
25-Sep-23	09:03	Fine	67.7	70.6	63.8	
25-Sep-23	09:08	Fine	68.5	71.4	64.7	
25-Sep-23	09:13	Fine	68.3	71.2	64.2	60.0
25-Sep-23	09:18	Fine	69.1	72.0	65.3	69.0
25-Sep-23	09:23	Fine	70.8	73.9	65.4	
25-Sep-23	09:28	Fine	69.2	72.6	64.1	

Graphical Presentation for Noise Monitoring at NMS2



Kai Tak Sports Park

	2023											
Construction Activities	Jan	Feb	Mar	Apr	May	Jun	Jul	Aug	Sep	Oct	Nov	Dec
Plants Mobilization									-			
Loading/ Unloading of Materials									-			
Excavation									-			
C&D Waste Disposal									-	1		
Concreting							-		1			
Lifting									100			
C&D Materials Internal Transportation									_			
Main Stadium Pre-cast Material Delivery												
Construction of Drainage Layer (PSG)												
Landscape Work												

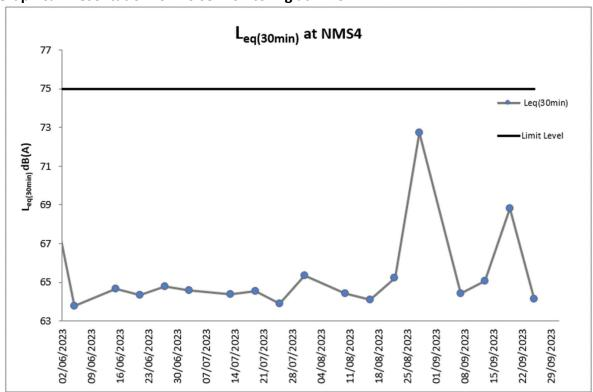
	2023											
Construction Activities	Jan	Feb	Mar	Apr	May	Jun	Jul	Aug	Sep	Oct	Nov	Dec
Loading/Unloading of Materials												
Excavation							_					
Concreting												
C&D Waste Disposal												

Data for Noise Monitoring at Station NMS4

Date	Time	Weather	L _{eq(5min)}	L ₁₀	L ₉₀	Measured L _{eq(30min)}
03-Jul-23	08:22	Fine	63.7	65.8	61.9	
03-Jul-23	08:27	Fine	64.9	66.6	62.5	
03-Jul-23	08:32	Fine	64.2	66.4	62.6	64.6
03-Jul-23	08:37	Fine	65.3	67.2	63.1	64.6
03-Jul-23	08:42	Fine	65.1	67.0	63.0	
03-Jul-23	08:47	Fine	64.0	66.1	62.4	
13-Jul-23	08:18	Sunny	64.6	66.9	62.3	
13-Jul-23	08:23	Sunny	63.7	65.2	61.4	
13-Jul-23	08:28	Sunny	64.1	66.5	62.8	
13-Jul-23	08:33	Sunny	65.0	67.6	63.7	64.4
13-Jul-23	08:38	Sunny	64.8	66.4	62.5	
13-Jul-23	08:43	Sunny	63.9	65.8	61.6	
19-Jul-23	08:18	Cloudy	64.6	66.5	62.7	
19-Jul-23	08:23	Cloudy	63.5	65.4	61.9	
19-Jul-23	08:28	Cloudy	65.7	67.7	63.3	
19-Jul-23	08:33	Cloudy	65.1	67.2	63.0	64.5
19-Jul-23	08:38	Cloudy	64.0	66.0	62.1	
19-Jul-23	08:43	Cloudy	63.9	65.8	61.8	
25-Jul-23	08:23	Fine	63.9	65.0	61.4	
25-Jul-23 25-Jul-23	08:28	Fine	64.4	66.1	62.4	
25-Jul-23 25-Jul-23	08:33	Fine	63.2	65.3	61.5	
25-Jul-23 25-Jul-23		Fine		66.6		63.9
25-Jul-23 25-Jul-23	08:38	Fine	64.1 63.7		62.9	
	08:43			65.8	61.7	
25-Jul-23	08:48	Fine	64.0	66.7	62.2	
31-Jul-23	09:19	Fine	63.9	66.1	61.0	
31-Jul-23	09:24	Fine	65.1	67.4	60.9	
31-Jul-23	09:29	Fine	66.0	68.8	61.4	65.4
31-Jul-23	09:34	Fine	65.4	67.6	61.4	
31-Jul-23	09:39	Fine	66.7	68.2	60.9	
31-Jul-23	09:44	Fine	64.5	66.7	60.5	
10-Aug-23	08:33	Cloudy	63.9	65.5	61.6	
10-Aug-23	08:38	Cloudy	64.4	66.3	62.8	
10-Aug-23	08:43	Cloudy	63.7	65.2	61.7	64.4
10-Aug-23	08:48	Cloudy	65.1	67.0	63.1	
10-Aug-23	08:53	Cloudy	64.2	66.9	62.0	
10-Aug-23	08:58	Cloudy	65.0	67.6	63.3	
16-Aug-23	08:56	Fine	64.5	66.6	62.7	
16-Aug-23	09:01	Fine	63.8	65.4	61.8	
16-Aug-23	09:06	Fine	64.3	66.9	62.4	64.1
16-Aug-23	09:11	Fine	65.4	67.2	63.1	04.1
16-Aug-23	09:16	Fine	63.1	65.0	61.2	
16-Aug-23	09:21	Fine	63.0	65.5	61.0	
22-Aug-23	08:25	Fine	64.4	66.8	62.9	
22-Aug-23	08:30	Fine	65.7	67.6	63.4	
22-Aug-23	08:35	Fine	66.5	68.3	64.5	65.2
22-Aug-23	08:40	Fine	64.2	66.1	62.7	03.2
22-Aug-23	08:45	Fine	65.1	67.0	63.1	
22-Aug-23	08:50	Fine	65.0	67.2	63.6	
28-Aug-23	09:10	Fine	75.9	80.4	66.5	
28-Aug-23	09:15	Fine	74.0	77.5	63.8	
28-Aug-23	09:20	Fine	72.3	74.5	63.3	72.7
28-Aug-23	09:25	Fine	71.1	74.5	62.0	72.7
28-Aug-23	09:30	Fine	71.1	74.6	60.8	

Date	Time	Weather	L _{eq(5min)}	L ₁₀	L ₉₀	Measured Leq(30min)
07-Sep-23	08:28	Cloudy	64.0	66.2	62.1	
07-Sep-23	08:33	Cloudy	65.1	67.9	63.3	
07-Sep-23	08:38	Cloudy	63.8	65.4	61.7	64.4
07-Sep-23	08:43	Cloudy	63.5	65.6	62.0	64.4
07-Sep-23	08:48	Cloudy	64.7	66.7	62.9	
07-Sep-23	08:53	Cloudy	65.2	67.5	63.4	
13-Sep-23	08:30	Fine	64.5	66.6	62.7	
13-Sep-23	08:35	Fine	65.9	67.4	63.9	
13-Sep-23	08:40	Fine	65.3	67.8	63.6	CF 1
13-Sep-23	08:45	Fine	66.2	69.5	64.4	65.1
13-Sep-23	08:50	Fine	64.1	66.0	62.3	
13-Sep-23	08:55	Fine	64.0	66.1	62.2	
19-Sep-23	09:05	Fine	71.1	74.7	66.2	
19-Sep-23	09:10	Fine	70.0	72.4	64.9	
19-Sep-23	09:15	Fine	69.2	71.5	65.8	68.8
19-Sep-23	09:20	Fine	65.7	67.4	63.8	00.0
19-Sep-23	09:25	Fine	67.1	69.1	64.4	
19-Sep-23	09:30	Fine	67.5	69.9	64.3	
25-Sep-23	09:03	Fine	64.6	66.7	62.8	
25-Sep-23	09:08	Fine	63.4	65.5	61.7	
25-Sep-23	09:13	Fine	64.9	66.2	62.1	64.1
25-Sep-23	09:18	Fine	63.2	65.9	61.2	64.1
25-Sep-23	09:23	Fine	64.1	66.0	62.0	
25-Sep-23	09:28	Fine	64.4	66.2	62.3	

Graphical Presentation for Noise Monitoring at NMS4

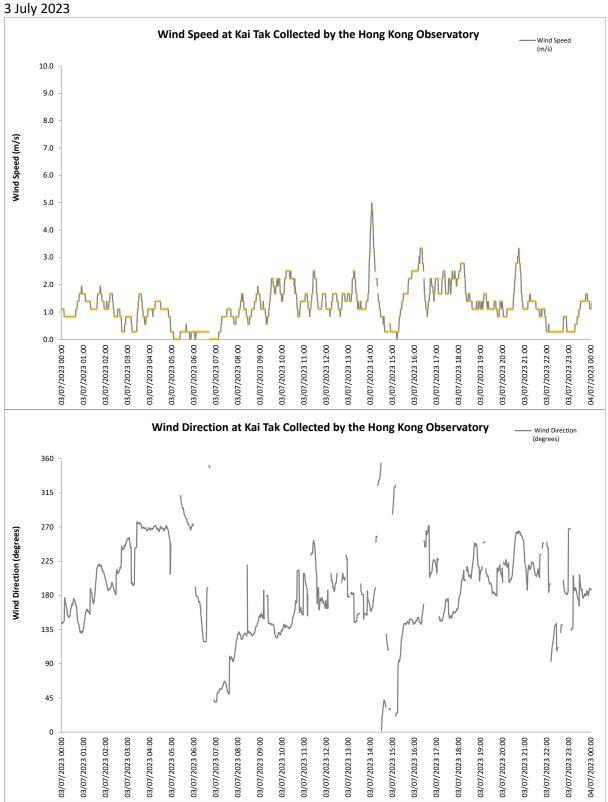


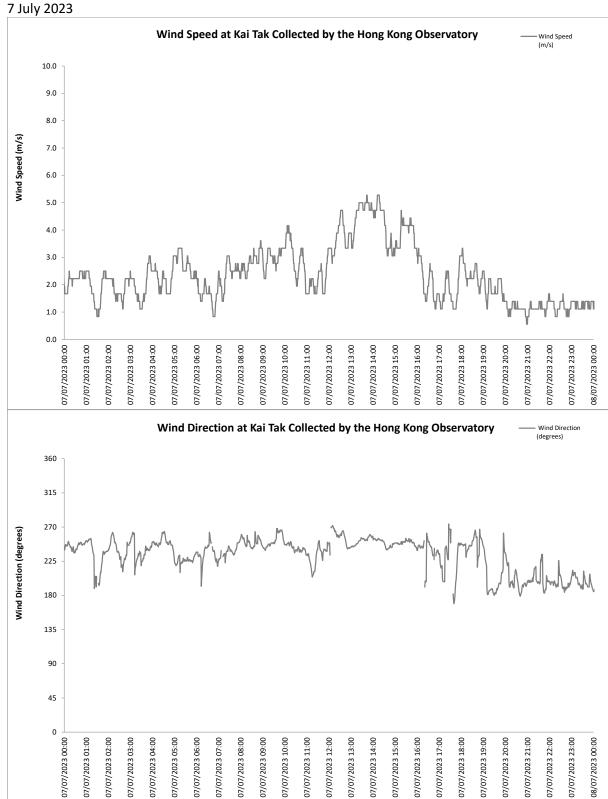
Kai Tak Sports Park

		2023												
Construction Activities	Jan	Feb	Mar	Apr	May	Jun	Jul	Aug	Sep	Oct	Nov	Dec		
Plants Mobilization									-					
Loading/ Unloading of Materials										_				
Excavation										_				
C&D Waste Disposal														
Concreting														
Lifting														
C&D Materials Internal Transportation														
Main Stadium Pre-cast Material Delivery														
Construction of Drainage Layer (PSG)														
Landscape Work														

		2023											
Construction Activities	Jan	Feb	Mar	Apr	May	Jun	Jul	Aug	Sep	Oct	Nov	Dec	
Loading/Unloading of Materials													
Excavation							\vdash						
Concreting													
C&D Waste Disposal													

Appendix F. Wind Data





13/07/2023 00:00 13/07/2023 01:00 13/07/2023 02:00 13/07/2023 04:00 13/07/2023 05:00 13/07/2023 06:00

13/07/2023 03:00

13/07/2023 08:00 13/07/2023 09:00

13/07/2023 07:00

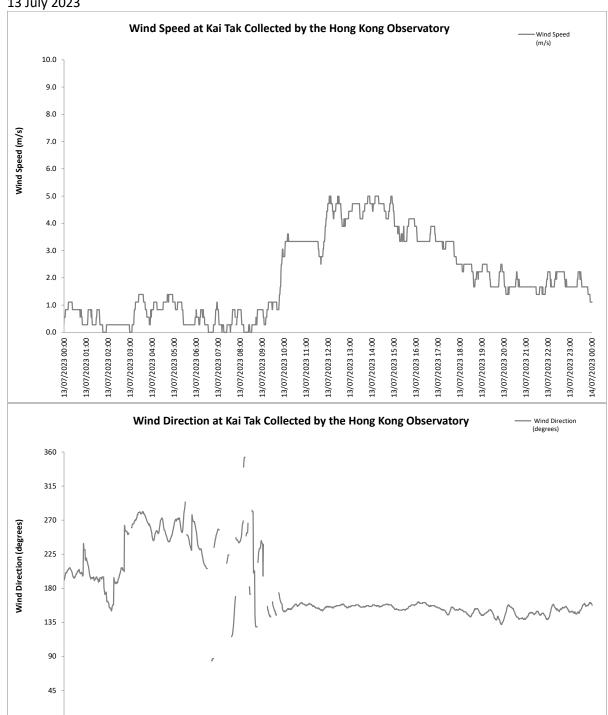
13/07/2023 11:00 13/07/2023 12:00 13/07/2023 13:00 13/07/2023 14:00

13/07/2023 10:00

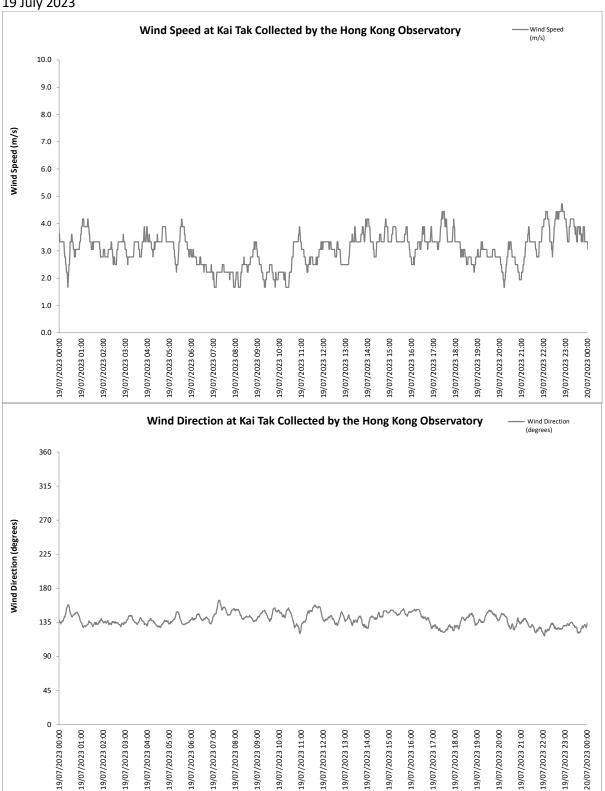
13/07/2023 15:00

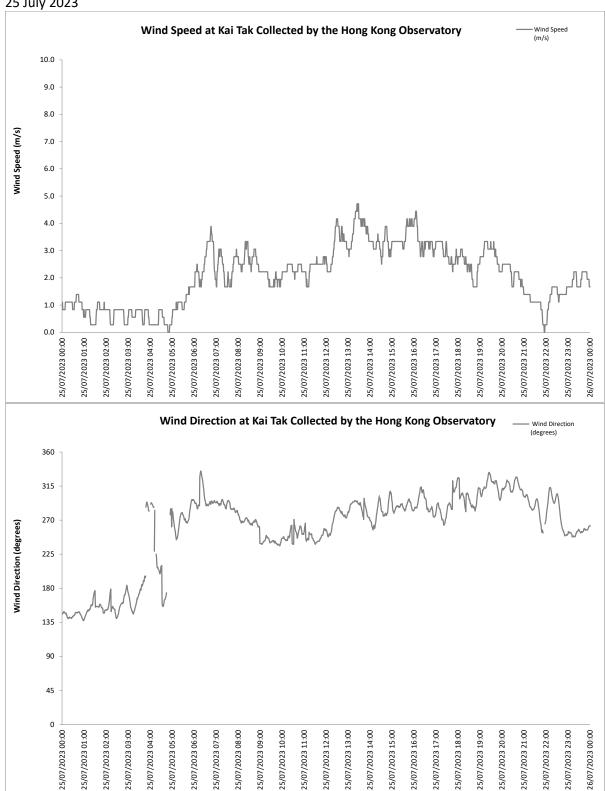
13/07/2023 16:00

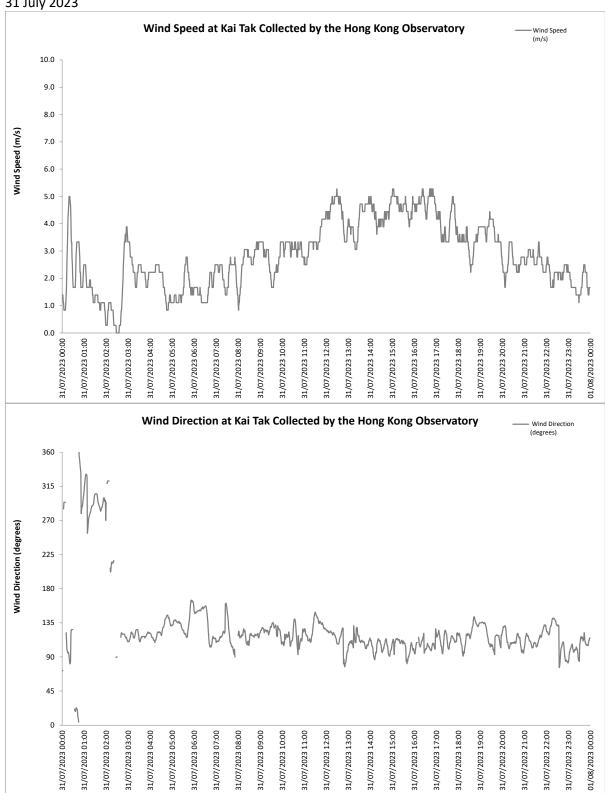
13/07/2023 17:00 13/07/2023 18:00 13/07/2023 19:00 13/07/2023 20:00 13/07/2023 21:00 13/07/2023 22:00 13/07/2023 23:00



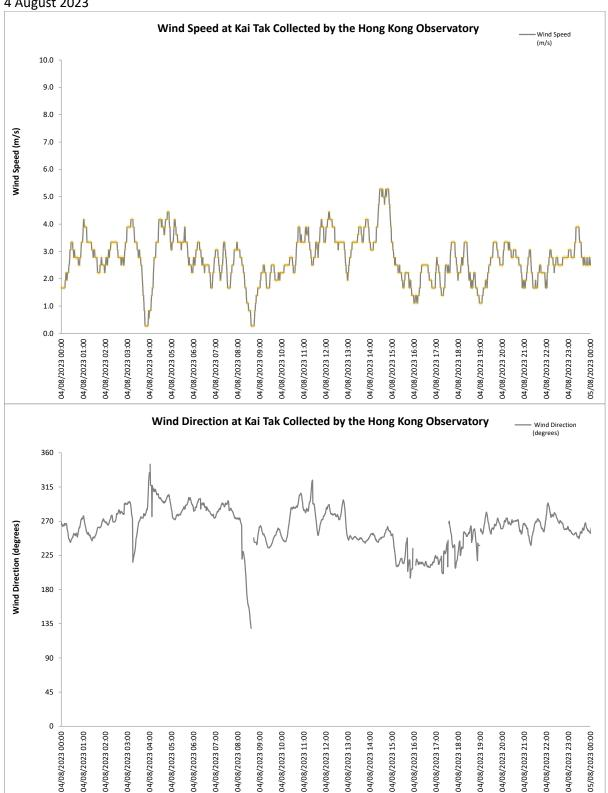
14/07/2023 00:00

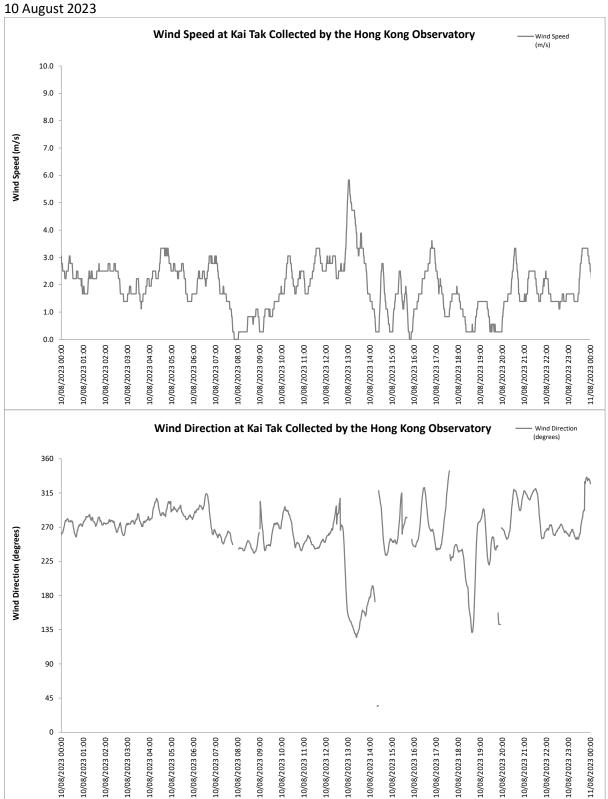


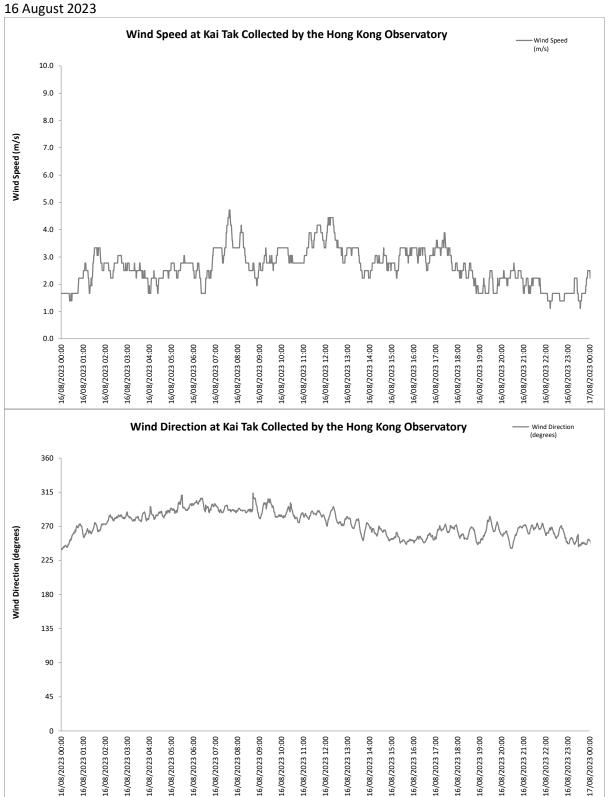


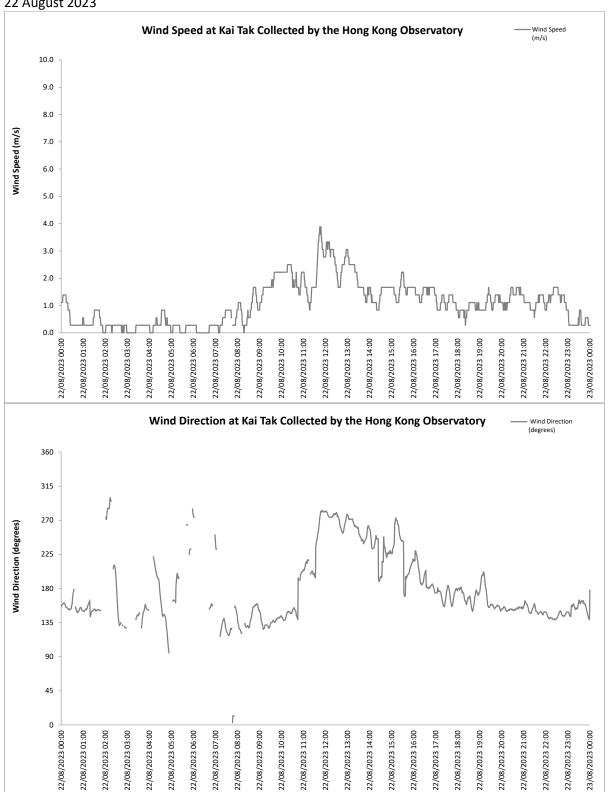


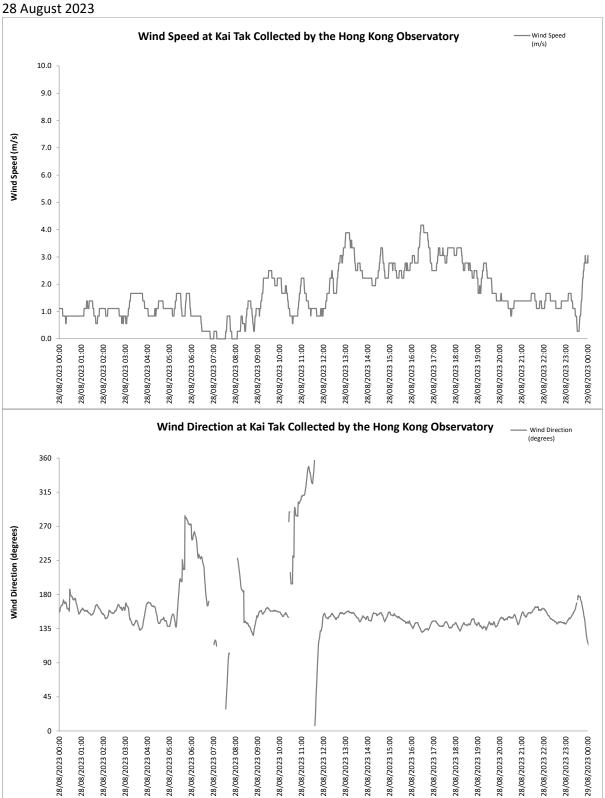


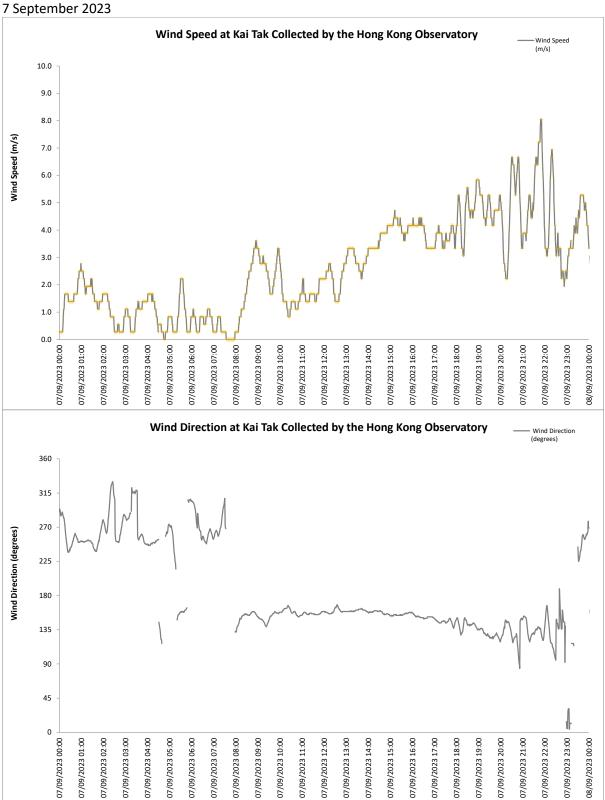


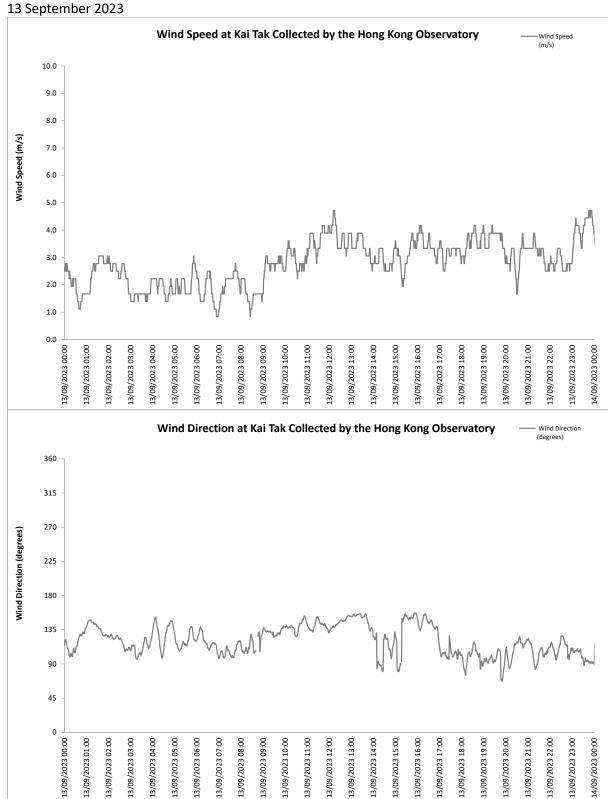






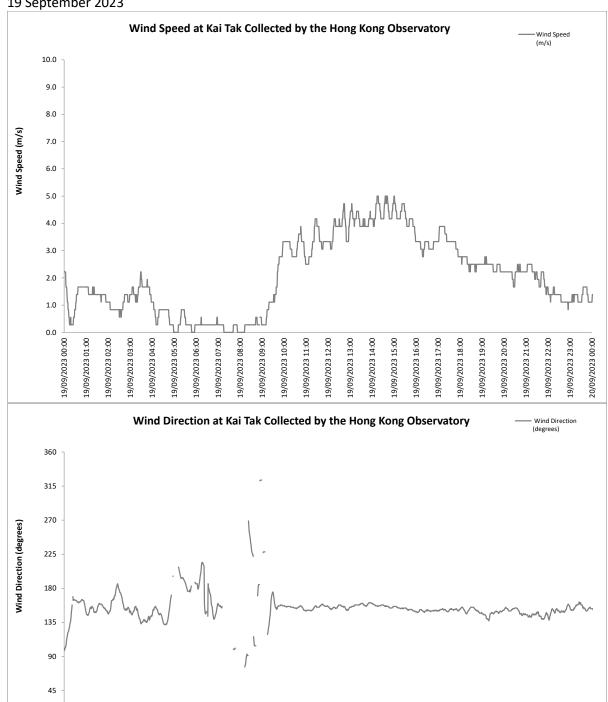






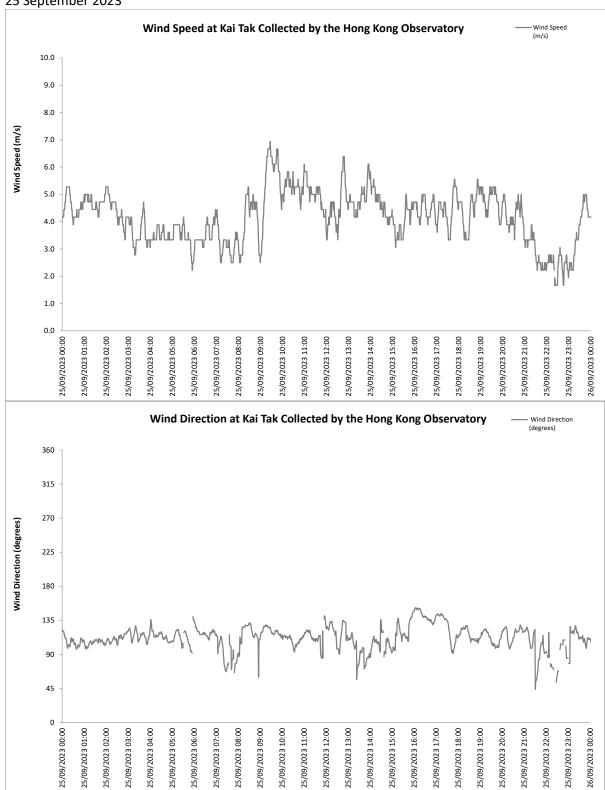
19 September 2023

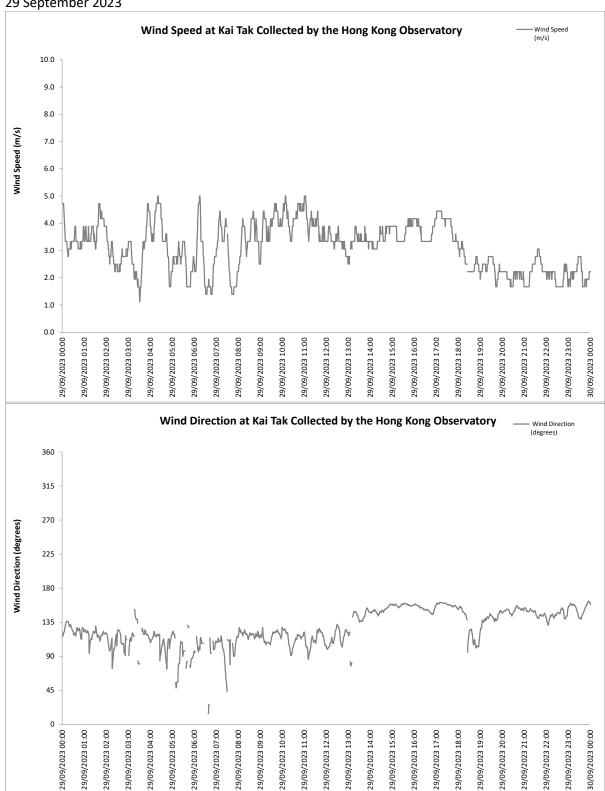
19/09/2023 00:00 19/09/2023 01:00 19/09/2023 02:00 19/09/2023 03:00 19/09/2023 04:00 19/09/2023 05:00 19/09/2023 06:00 19/09/2023 07:00 19/09/2023 08:00 19/09/2023 09:00 19/09/2023 10:00 19/09/2023 11:00 19/09/2023 12:00



19/09/2023 14:00 19/09/2023 15:00 19/09/2023 16:00 19/09/2023 17:00 19/09/2023 18:00 19/09/2023 19:00 19/09/2023 20:00 19/09/2023 21:00 19/09/2023 22:00 19/09/2023 23:00 20/09/2023 00:00

19/09/2023 13:00





Appendix G. Waste Flow Table

Project: Kai Tak Sport Park
Contract No.: HAB/ KTSP/ 01

Contract Title: Design, Construction and Operation of the Kai Tak Sports Park at Kai Tak, Kowloon City District, Hong Kong

Year of Record: 2019-2023



Monthly Waste Flow Table

Month	Total	Total		Ad	ctual Quantities	s of Inert C&D) Materials Ge	nerated Month	nlv		Act	ual Quantitio	es of C&D M	laterials Ge	nerated Mo	nthly	Remarks
	Quantity	Quantity	Fxc	cavated Mater				excavated Mat	,		Metals	Metals	Paper /	Plastics	Chemical	Other,	
	Generated	Generated (Excluded Excavated Material)	Disposed in Public Fill	Disposed in Sorting Facilities	Others (e.g Reused in the Contract / Other Projects)	Broken Concrete or Construction Waste Collected by Recycled Company	Reused in the Contract	Reused in other Projects	Disposed in Public Fill	Disposed in Sorting Facilities	(steel bar / metal strip) ⁽¹⁾	(aluminum can) ⁽¹⁾	cardboard packaging (1)	(1) & (4)	waste (wasted lubricant oil/ oil container)	e.g. general refuse	
	(in '000kg)	(in '000kg)	(in '000kg)	(in '000kg)	(in '000kg)	(in '000kg)	(in '000kg)	(in '000kg)	(in '000kg)	(in '000kg)	(in '000kg)	(in '000kg)	(in '000kg)	(in '000kg)	(in '000kg)	(in '000kg)	
	a1	a2	b	b	b	С	d	е	f	g	h	i	j	k	1	m	
2019	43517.88	8326.30	35191.58	0.00	0.00	0.00	0.00	0.00	0.00	0.00	166.07	0.00	2.05	7.92	2.00	8148.27	
2020	811029.24	6341.58	49326.08	0.00	755361.58	0.00	0.00	0.00	0.00	0.00	3170.12	0.47	10.10	20.71	2.20	3137.98	
Jan-21	78129.57	1315.84	4253.06	0.00	72560.67	0.00	0.00	0.00	0.00	0.00	393.38	0.05	2.68	1.96	0.00	917.77	
Feb-21	70013.03	912.17	10767.60	0.00	58333.26	0.00	0.00	0.00	0.00	0.00	386.46	0.07	1.24	0.64	0.00	523.76	
Mar-21 Apr-21	51743.64 16431.34	1314.81 1411.19	18740.08 0.00	0.00	31688.75 15020.15	0.00	0.00	0.00	0.00	0.00	320.13 467.54	0.12	2.08	2.45 1.70	0.00	990.03 940.09	
May-21	39675.06	1610.42	0.00	0.00	38064.64	0.00	0.00	0.00	0.00	0.00	442.35	0.02	1.84	2.81	0.00	1163.95	
Jun-21	56589.31	1812.39	0.00	0.00	54776.92	0.00	0.00	0.00	0.00	0.00	353.07	0.00	1.10	1.37	0.00	1456.83	
Jul-21	18264.19	2544.22	0.00	0.00	15719.97	0.00	0.00	0.00	0.00	0.00	383.64	0.00	1.55	3.36	0.00	2155.67	
Aug-21	7959.53	2028.39	4150.75	0.00	1780.39	0.00	0.00	0.00	0.00	0.00	326.91	0.00	1.28	1.40	0.00	1698.80	
Sep-21	32389.58	2259.89	30129.69	0.00	0.00	0.00	0.00	0.00	0.00	0.00	269.75	0.00	1.99	2.68	0.00	1985.47	
Oct-21	34559.10	2034.74	17144.35	0.00	15380.01	0.00	0.00	0.00	0.00	0.00	289.21	0.00	1.04	2.83	0.00	1741.66	
Nov-21	34821.07	2353.58	6551.45	0.00	25916.04	0.00	0.00	0.00	0.00	0.00	164.09	0.00	1.27	3.80	0.60	2183.82	
Dec-21	10648.02	2282.17	8365.85	0.00	0.00	0.00	0.00	0.00	0.00	0.00	125.27	0.00	1.54	0.69	0.00	2154.67	
Jan-22	6238.85	2367.85	3871.00	0.00	0.00	0.00	0.00	0.00	0.00	0.00	130.89	0.00	1.43	1.76	0.00	2233.77	
Feb-22 Mar-22	6654.84 27279.95	1294.33 1820.78	5360.51 25459.17	0.00	0.00	0.00	0.00	0.00	0.00	0.00	158.11 162.33	0.00	0.51	0.00 0.85	0.00	1135.71 1656.79	
Apr-22	15402.21	1792.21	13610.00	0.00	0.00	0.00	0.00	0.00	0.00	0.00	36.78	0.00	0.62	3.11	0.00	1751.70	
May-22	8425.54	2151.70	6273.84	0.00	0.00	0.00	0.00	0.00	0.00	0.00	83.12	0.00	0.62	1.47	0.00	2066.50	
Jun-22	8171.01	2700.44	5470.57	0.00	0.00	0.00	0.00	0.00	0.00	0.00	192.21	0.00	1.66	1.91	0.00	2504.66	
Jul-22	5804.34	2575.55	3228.79	0.00	0.00	0.00	0.00	0.00	0.00	0.00	238.36	0.00	1.56	4.87	0.00	2330.75	
Aug-22	11860.09	2557.97	9302.12	0.00	0.00	0.00	0.00	0.00	0.00	0.00	138.66	0.00	0.92	4.03	0.00	2414.36	
Sep-22	14721.29	2391.62	12329.67	0.00	0.00	0.00	0.00	0.00	0.00	0.00	155.67	0.00	0.52	5.72	0.00	2229.71	
Oct-22	12307.08	2428.20	9878.88	0.00	0.00	0.00	0.00	0.00	0.00	0.00	15.57	0.00	0.50	0.73	0.00	2411.40	
Nov-22	16034.69	2332.38	13702.31	0.00	0.00	0.00	0.00	0.00	0.00	0.00	83.73	0.00	1.07	1.24	0.00	2246.34	
Dec-22 Jan-23	21702.52 14065.32	1944.12 1261.42	19758.40 12803.90	0.00	0.00	0.00	0.00	0.00	0.00	0.00	14.41 0.00	0.00	0.81	1.96 1.54	0.00	1926.94 1259.22	
Feb-23	17813.51	1729.85	16083.66	0.00	0.00	0.00	0.00	0.00	0.00	0.00	0.00	0.00	0.66 1.43	1.54	0.00	1726.59	
Mar-23	14767.87	2148.99	12618.88	0.00	0.00	0.00	0.00	0.00	0.00	0.00	0.00	0.00	0.96	3.68	0.00	2144.35	
Apr-23	13579.71	1411.83	12167.88	0.00	0.00	0.00	0.00	0.00	0.00	0.00	0.00	0.00	0.80	3.06	0.00	1407.97	
May-23	9704.79	1744.90	7959.89	0.00	0.00	0.00	0.00	0.00	0.00	0.00	7.05	0.00	0.32	4.02	0.00	1733.51	
Jun-23	8426.09	1558.40	6867.69	0.00	0.00	0.00	0.00	0.00	0.00	0.00	10.74	0.00	1.17	2.17	0.00	1544.32	
Jul-23	7550.66	1632.72	5917.94	0.00	0.00	0.00	0.00	0.00	0.00	0.00	13.05	0.00	1.46	2.62	0.00	1615.59	
Aug-23	9846.51	1561.03	8285.48	0.00	0.00	0.00	0.00	0.00	0.00	0.00	0.00	0.00	0.43	2.70	0.00	1557.90	
Sep-23	9585.37	1063.30	8522.07	0.00	0.00	0.00	0.00	0.00	0.00	0.00	0.00	0.00	1.72	1.63	0.00	1059.95	
Total	1565712.79	77017.27	404093.14	0.00	1084602.38	0.00	0.00	0.00	0.00	0.00	8698.67	0.75	51.03	105.22	4.80	68156.80	

Total C&D waste generated

Total C&D waste generated (excluding excavated materials)

Total recycled C&D waste

% of recycled C&D waste for BEAM Plus MA10 or MA11

(1) Metal, paper & plastic were collected by recycler.

(2) The performance target of waste recycling are specified in the Contract.

- (3) The waste flow table shall also include C&D materials that are specified in the Contract to be imported for use at the Site.
- (4) Plastics refer to plastic bottles/ containers, plastic/ foam from packaging material.
- (5) Broken concrete for recycling into aggregates.
- (6) Excavated materials/waste will NOT be considered as part of construction waste. It should be excluded in the calculation.
- (7) Disposal of inert waste to public fill or sorting facilities will NOT be considered as recycled waste.
- (8)Disposal record for July 2023 and August 2023 have been updated according to the latest information from contractor in September 2023.
- (9)Recycling record for metals, papers and plastics have been updated according to the latest information from contractor in September 2023.

1565712.79 tonne 77017.27 tonne a1=b+c+d+e+f+g+h+i+j+k+l+m a2=c+d+e+f+g+h+i+j+k+l+m

8855.68 tonne a3=c+d+e+h+i+j+k 11.50 % a4=a3/a2 x 100%

Project: Proposed Composite Development at NKIL 6607, Shing Kai Road, Kai Tak, Kowloon

Company: Hip Hing Construction Co., Ltd. Monthly Summary Waste Flow Table

			Accumul	ated Quantities	of Inert C&D I	Materials Gen	erated Monthly		Acc	umulated Qua	antities of Non-i	nert C&D Wa	stes Generate	ed Monthly
		Total	(a)	(b)	(c)	(d)	(e)	(f)	(g)	(h)	(i)	(j)	(k)	(I)
Month	Total Quantities Generated	Quantities Generated (excluded excavated material)	Broken Concrete Recycled	Broken Concrete Diverted to Public Fill	Excavated Materials Reused in this Project	Excavated Materials Reused in other Projects	Excavated Materials Disposed as Public Fill	Mixed Wastes Diverted to Sorting Facility	Metals Recycled	Paper/ Cardboard Packaging Recycled	Timber/Wood Pallet Recycled	Plastics Recycled	Chemical Waste Collected	Others, e.g. General Refuse Disposed at Landfill
			(in'000 kg)	(in'000 kg)	(in'000 kg)	(in'000 kg)	(in'000 kg)	(in'000 kg)	(in'000 kg)	(in'000 kg)	(in'000 kg)	(in'000 kg)	(in'000 kg)	(in'000 kg)
Aug-21	0	0	0	0	0	0	0	0	0	0	0	0	0	0.00
Sep-21	1550.68	0.00	0	0	0	1550.68	0.00	0.00	0.00	0.00	0	0	0	0.00
Oct-21	3691.90	28.13	0	0	0	3663.77	0.00	0.00	13.17	0.00	0	0	0	14.96
Nov-21	5447.65	68.57	0	0	0	5309.20	69.88	6.05	32.40	0.00	0	0	0	30.12
Dec-21	400.90	180.45	0	0	0	63.20	157.25	0.00	138.58	0.00	0	0	0	41.87
Jan-22	1454.58	288.36	0	0	0	493.40	672.82	27.52	245.57	0.00	0	0	0	15.27
Feb-22	241.23	207.42	0	0	0	0.00	33.81	4.65	177.65	0.05	0	0	0	25.07
Mar-22	1717.06	373.58	0	0	0	0.00	1343.48	89.56	265.79	0.00	0	0	0	18.23
Apr-22	1657.01	788.84	0	0	0	0.00	868.17	87.83	684.33	0.00	0	0	0	16.68
May-22	1260.80	124.46	0	0	0	0.00	1136.34	102.49	21.97	0.00	0	0	0	0.00
Jun-22	464.11	77.27	0	0	0	0.00	386.84	55.75	21.43	0.09	0	0	0	0.00
Jul-22	813.76	98.52	0	0	0	0.00	715.24	58.30	32.29	0.00	0	0	0	7.93
Aug-22	442.84	55.11	0	0	0	0.00	387.73	54.95	0.00	0.16	0	0	0	0.00
Sep-22	786.99	91.80	0	0	0	0.00	695.19	91.80	0.00	0.00	0	0	0	0.00
Oct-22	1428.67	157.88	0	0	0	0.00	1270.79	154.05	0.00	0.00	0	0	0	3.83
Nov-22	2134.86	174.01	0	0	0	0.00	1960.85	147.07	0.00	0.63	0	0	0	26.31
Dec-22	864.13	212.59	0	0	0	0.00	651.54	198.44	0.00	0.00	0	0	0	14.15
Jan-23	885.60	135.88	0	0	0	0.00	749.72	133.59	0.00	0.00	0	0	0	2.29
Feb-23	1286.59	225.50	0	0	0	0.00	1061.09	181.53	24.35	0.52	0	0	0	19.10
Mar-23	691.22	253.47	0	0	0	0.00	437.75	149.17	71.86	0.16	0	0	0	32.28
Apr-23	3744.20	56.11	0	0	0	0.00	3688.09	30.39	0.00	0.28	0	0	0	25.44
May-23	2344.73	127.50	0	0	0	0.00	2217.23	121.58	0.00	0.00	0	0	0	5.92
Jun-23	184.99	84.02	0	0	0	0.00	100.97	82.67	0.00	0.00	0	0	0	1.35
Jul-23	468.47	81.95	0	0	0	0.00	386.52	74.46	0.00	0.00	0	0	0	7.49
Aug-23	96.84	96.84	0	0	0	0.00	0.00	83.60	0.00	0.00	0	0	0	13.24
Sep-23	88.42	74.96	0	0	0	0.00	13.46	71.02	0.00	0.96	0		0	2.98
Total	34148.24	4063.23	0	0	0	11080.25	19004.76	2006.47	1729.39	0.93	0.00	0.00	0.00	324.51

Total C&D Waste generated 34148.24 Tons Total C&D waste generated (Excluded excavated materials) 4063.23 Tons Total C&D waste recycled 1730.32 Tons

Waste Recycling Rate = $\frac{(a) + (g) + (h) + (i) + (j)}{(a) + (b) + (f) + (g) + (h) + (i) + (j) + (l)}$ $\times 100\%$ = 42.58%

Note:

For BEAM Plus certification scheme, excavated materials are excluded from the calculation of the waste reduction rate Record with <u>Underlined</u> indicated updated content

Appendix H. Environmental Licences and Permits

Table H.1: Summary of Environmental Licences and Permits Status (KTSP)

Item No.	Type of Permit / Licence	Reference No.	Application Date	Valid from	Valid until	Remark
1	Environmenta I Permit under EIAO	EP-544/2017	21 Aug 2017	8 Sep 2017	N/A	Issued
2	Construction Dust Notification under APCO	441733	25 Jan 2019	29 Jan 2019	N/A	N/A
3	Construction Waste Disposal Account (Main)	7033182	12 Feb 2019	12 Feb 2019	N/A	N/A
4	Construction Waste Disposal Account (Vessel)	7033555	11 Jul 2022	10 Aug 2022	10 Nov 2022	Issued
5	Registration as a Chemical Waste Producer	WPN5213- 286-H3906- 02	29 Jan 2019	12 Feb 2019	N/A	N/A
6	Discharge Licence under WPCO	WT00034082 -2019	15 Feb 2019	26 Jun 2019	30 Jun 2024	Issued
7	Construction Noise Permit (Special Truss Delivery Port)	GW-RE0236- 23	27 Feb 2023	6 Apr 2023	5 Jul 2023	Superseded by GW- RE0668-23 on 6 July 2023
8	Construction Noise Permit (Special Shing Kai Road)	GW-RE0348- 23	21 Mar 2023	2 May 2023	29 Jul 2023	Superseded by GW- RE0770-23 on 1 August 2023
9	Construction Noise Permit (Construction Works, Northern Site)	GW-RE0400- 23	23 Mar 2023	30 Apr 2023	29 Jul 2023	Superseded by GW- RE0782-23 on 30 July 2023
10	Construction Noise Permit (Construction Works, Southern Site)	GW-RE0425- 23	11 Apr 2023	24 May 2023	23 Aug 2023	Superseded by GW- RE0903-23 on 24 Aug 2023

Item No.	Type of Permit / Licence	Reference No.	Application Date	Valid from	Valid until	Remark
11	Construction Noise Permit (Construction Works, Barging Point)	GW-RE0522- 23	27 Apr 2023	21 May 2023	20 Nov 2023	Issued
12	Construction Noise Permit (Special Truss Delivery Port)	GW-RE0668- 23	5 Jun 2023	6 Jul 2023	5 Oct 2023	Issued
13	Construction Noise Permit (Special Shing Kai Road)	GW-RE0770- 23	26 Jun 2023	1 Aug 2023	31 Oct 2023	Issued
14	Construction Noise Permit (Construction Works, Northern Site)	GW-RE0782- 23	29 Jun 2023	30 Jul 2023	29 Oct 2023	Issued
15	Construction Noise Permit (Construction Works, Southern Site)	GW-RE0903- 23	21 Jul 2023	24 Aug 2023	23 Nov 2023	Issued

Table H.2: Summary of Environmental Licences and Permits Status (H/O Development)

Item No.	Type of Permit / Licence	Reference No.	Application Date	Valid from	Valid until	Remark
1	Environmental Permit under EIAO	EP-544/2017	21 Aug 2017	8 Sep 2017	N/A	Issued
2	Construction Dust	458255	17 Jul 2020	17 Jul 2020	N/A	N/A
	Notification under APCO	470045	29 Jul 2021	29 Jul 2021	N/A	N/A
3	Construction Waste Disposal Account (Main)	7041267	29 Jul 2021	11 Aug 2021	N/A	Issued
4	Registration as a Chemical Waste Producer	WPN5211- 286-H1103- 23	29 Jul 2021	24 Aug 2021	N/A	Issued
5	Discharge Licence under WPCO	WT00039490 -2021	6 Aug 2021	9 Nov 2021	30 Nov 2026	Issued
6	Construction Noise Permit	GW-RE0494- 23	14 Apr 2023	2 Jun 2023	1 Nov 2023	Issued

Appendix I. Environmental Mitigation Measures Implementation Status

Air Quality - Recommended Mitigation Measures

Air Quality Mitigation Measures during construction		entation itus
	KTSP	H/O
Good housekeeping to minimize dust generation, e.g. by properly handling and storing dusty materials	✓	✓
 Store cement in shelter with 3 sides and the top covered by impervious materials if the stack exceeds 20 bags 	✓	✓
 Cement delivered in bulk should be stored in a closed silo fitted with an audible high level alarm which is interlocked with the material filling line and no overfilling is allowed 	N/A	N/A
 Loading, unloading, transfer, handling or storage of bulk cement should be carried out in a totally enclosed system or facility, and any vent or exhaust should be fitted with an effective fabric filter or equivalent air pollution control system 	✓	✓
 Dusty materials (e.g. debris) should be wetted by misting / water-spraying before any loading, unloading, transfer or transport operation 	✓	✓
Any skip hoist for material transport should be fully enclosed by impervious sheeting	✓	✓
 Surfaces where any pneumatic or power-driven drilling, cutting, polishing or other mechanical breaking operation takes place should be sprayed with water or a dust suppression chemical continuously 	✓	✓
 Any area that involves demolition activities should be sprayed with water or a dust suppression chemical immediately prior to, during and immediately after the activities to maintain the entire surface wet 	√	✓
Excavation area should be minimized as far as possible	✓	✓
 Stockpile of dusty materials should not be extended beyond the pedestrian barriers, fencing or traffic cones 	✓	✓
 Excavated or stockpile of dusty material should be covered entirely by impervious sheeting or sprayed with water to maintain the entire surface wet, and then removed, backfilled or reinstated where practicable within 24 hours of the excavation or unloading 	✓	Р
 Dusty materials remaining after a stockpile is removed should be wetted with water and cleared from the surface of roads 	✓	✓
Properly fitted side and tail boards are necessary for any vehicle with open load area	✓	✓
 While transporting materials that potentially create dust (e.g. debris), materials should not be loaded higher than side and tail boards, and should be fully covered by tarpaulin or similar materials which extent at least 300 mm over the edges of the side and tail boards to prevent leakage. 	✓	✓
Limit the maximum vehicle speed within the site to 10km/hr	✓	✓
Haulage and delivery vehicles should be confined to designated roads	✓	✓
 Every main haul road should either be 1.) paved with concrete and kept clear of dusty materials, or 2.) sprayed or watered to maintain the entire road surface wet 	Р	Р
All on-site unpaved roads should be compacted and kept free of lose materials as possible	✓	✓
 Provide vehicle washing (e.g. wheel washing bay & high pressure water jet where practicable) at every vehicle exit point for cleaning vehicle body and wheels 	✓	✓
The vehicle washing area and the road between washing area and site exit should be paved with concrete, bituminous or other hardcores	✓	✓
 The portion of any road leading only to construction site that is within 30m of a vehicle entrance or exit should be kept clear of dusty materials. 	✓	✓
Dusty materials on every vehicle's body and wheels should be removed in washing area before leaving the site	✓	✓

Regular maintenance of all plant equipment	✓	✓
Throttle down or switch off unused machines or machine in intermittent use	✓	✓
 If the site is adjacent to area where accessible to the public (e.g. road and service lane etc.), hoarding of not less than 2.4 m high from ground level should be erected along the adjoining the entire length of that portion of the site boundary, except for a site entrance or exit. The hoarding should be well maintained throughout the construction period. 	√	√
 Where a scaffolding is erected around the perimeter of a building under construction, effective dust screens, sheeting or netting should be provided to enclose the scaffolding from the ground floor level of the building, or a canopy should be provided from the first floor level up to the highest level of the scaffolding 	✓	N/A
 Exposed earth should be properly treated by compaction, turfing, hydroseeding, vegetation planting or sealing with latex, vinyl, bitumen, shortcrete or other suitable surface stabiliser within six months after the last construction activity on the construction site or part of the construction site where the exposed earth lies 	✓	√
Carry out air quality monitoring throughout the construction period	✓	✓
Carry out weekly site inspection to audit the implementation of mitigation measures	✓	✓
 Regular watering once per hour on exposed worksites and haul road with an equivalent intensity of not less than 1.3L/m3 to achieve 91.7% dust removal efficiency. 	✓	✓
 Provision of electrical vehicle (EV) charging facilities in at least one-third of the car parking spaces for private cars. Provision of EV charging enabling facilities in all car parking spaces provided for private cars. 	✓	N/A
Non-Road Mobile Machinery (NRMMs)		
 All NRMMs operated on-site are approved or exempted (as the case may be) and affixed with the requisite approval/exemption labels under the Air Pollution Control (Non-road Mobile Machinery) (Emission) Regulation or are in the process of application for such approval/exemption during the relevant grace period. 	Р	✓

Noise - Recommended Mitigation Measures

Noise Mitigation Measures during construction	Implementation Status	
	KTSP	H/O
Adopt good site practice, such as throttle down or switch off equipment unused or intermittently used between works	✓	✓
Regular maintenance of equipment to prevent noise emission due to impair	✓	✓
 Position mobile noisy equipment in locations away from NSRs and point the noise sources to directions away from NSRs 	✓	✓
Use silencer or muffler for equipment	✓	✓
Make good use structures for noise screening	✓	✓
 Use Quality Powered Mechanical Equipment (QPME) and quiet equipment which produces lower noise level. 	✓	✓
 Erect movable noise barrier of 3m height to shed large plant equipment (e.g. breaker, backhoe & mobile crane) or hand-held items (e.g. poker, wood saw, power rammer & compactor) near low-rise NSR. Where necessary, special design (e.g. with noise absorbing material or bend top) should be adopted. The barrier's length should be at least five times greater than its height, and the minimum surface density is 10 kg/m2. Alternatively, acoustic shed, enclosure or silencer (for generator, air compressor and concrete pump) or acoustic mat (for piling) can be adopted. 	✓	N/A
Carry out regular site inspection to audit the implementation of mitigation measures	✓	✓
Carry out noise monitoring throughout the construction period	✓	✓

Water Quality - Recommended Mitigation Measures

	later Quality Mitigation Measures during construction	Impleme Stat	
		KTSP	H/O
•	Practices outlined in ProPECC PN 1/94 Construction Site Drainage should be adopted.	✓	✓
•	Install perimeter channels in the works areas to intercept runoff from boundary prior to the commencement of any earthwork	Р	✓
•	To prevent storm runoff from washing across exposed soil surfaces, intercepting channels should be provided.	✓	✓
•	Drainage channels are required to convey site runoff to sand/silt traps and oil interceptors. Provision of regular cleaning and maintenance to ensure the normal operation of these facilities throughout the construction period.	√	✓
•	Any practical options for the diversion and realignment of drainage should comply with both engineering and environmental requirements	✓	✓
•	Minimum distances of 100 m should be maintained between the discharge points of construction site runoff and the existing WSD saltwater intake and EMSD cooling water intake.	✓	✓
•	The following good site measures should be adopted for the use of the existing barging facilities being operated by the MTR SCL Project: - All vessels should be sized so that adequate clearance is maintained between vessels and the seabed in all tide conditions, to ensure that undue turbidity is not generated by turbulence from vessel movement or propeller wash. - All hopper barges should be fitted with tight fitting seals to their bottom openings to prevent leakage of material.	N/A	N/A
	- Construction activities should not cause foam, oil, grease, scum, litter or other objectionable matter to be present on the water within the site.		
	 Loading of barges and hoppers should be controlled to prevent splashing of material into the surrounding water. 		
	- Barges or hoppers should not be filled to a level that will cause the overflow of materials or polluted water during loading or transportation. Whole construction site Contractor P WPCO, EIAO-TM Page		
•	The runoff and wastewater generated from the works areas should be treated so that it satisfies all the standards listed in the TM-DSS.	✓	Р
•	Reuse and recycling of the treated effluent from construction site runoff.	✓	✓
•	Weekly site audit should be carried out to check the implementation status of the recommended water quality impact mitigation measures throughout construction period.	✓	✓
•	The construction programme should be properly planned to minimise soil excavation, if any, in rainy seasons.	✓	✓
•	Any exposed soil surfaces should be properly protected to minimise dust emission.	✓	✓
•	In areas where a large amount of exposed soils exist, earth bunds or sand bags should be provided.	✓	✓
	Exposed stockpiles should be covered with tarpaulin or impervious sheets at all times.	✓	√
•	The stockpiles of materials should be placed at locations away from any stream courses so as to avoid releasing materials into the water bodies.	✓	✓
•	· ·	✓	✓
	Final surfaces of earthworks should be compacted and protected by permanent work.		
•	Haul roads should be paved with concrete and the temporary access roads protected using crushed stone or gravel, wherever practicable.	✓	✓
•	Haul roads should be paved with concrete and the temporary access roads protected using crushed	√ √	√
•	Haul roads should be paved with concrete and the temporary access roads protected using crushed stone or gravel, wherever practicable. Wheel washing facilities should be provided at all site exits to ensure that earth, mud and debris		
•	Haul roads should be paved with concrete and the temporary access roads protected using crushed stone or gravel, wherever practicable. Wheel washing facilities should be provided at all site exits to ensure that earth, mud and debris would not be carried out of the works areas by vehicles. Good site practices should be adopted to keep the site dry and tidy, such as clean the rubbish and	√	√
•	Haul roads should be paved with concrete and the temporary access roads protected using crushed stone or gravel, wherever practicable. Wheel washing facilities should be provided at all site exits to ensure that earth, mud and debris would not be carried out of the works areas by vehicles. Good site practices should be adopted to keep the site dry and tidy, such as clean the rubbish and litter on the construction sites.	√ P	✓

 Contractor must register as a chemical waste producer if chemical wastes would be produced from the construction activities. The Waste Disposal Ordinance (Cap 354) and its subsidiary regulations in particular the Waste Disposal (Chemical Waste) (General) Regulation should be observed and complied with for control of chemical wastes. 	√	✓
 Any service shop and maintenance facilities should be located on hard standings within a bunded area, and sumps and oil interceptors should be provided. Maintenance of vehicles and equipment involving activities with potential for leakage and spillage should only be undertaken within the areas appropriately equipped to control these discharges. 	✓	✓
Clean the construction sites on a regular basis.	✓	✓
 Oil interceptor in car parking area shall be designed and constructed according to Practice Note for Authorized Persons, Registered Structural Engineers and Registered Geotechnical Engineers, APP- 46 (PNAP 124) 	✓	N/A
 Provide two sequential storage tanks to contain surface water with residual fertilizers and pesticides and third holding tank for incidental rainstorm 	N/A	N/A
Sewerage and Sewage Treatment Implications		
 Implementation of Sewer No. 1 and Sewer No.2 as proposed in Sections 7.2.2 - 7.2.3 of the EIA Report 	✓	✓

Waste Management - Recommended Mitigation Measures

Waste Management Mitigation Measures during construction	Implemer State	
	KTSP	H/O
 Inert C&D materials (or public fills) will be used to form the ramps and other filling area as far as civil engineering design permits. 	✓	✓
 The contractor should formulate waste management measures on waste minimization, storage, handling and disposal in a Waste Management Plan as part of Environmental Management Plan. 	✓	✓
 Adopt good site practice as follows: Provide training to workers on site cleanliness, waste management (waste reduction, reuse and recycle) and chemical handling procedures Provide sufficient waste collection points and regular removal Cover waste materials with tarpaulin or in enclosure during transportation Maintain drainage systems, sumps and oil interceptors Sort out chemical waste for proper handling and treatment onsite or offsite 	Р	Р
 Adopt waste reduction measures as follows: Allocate area/containers for sorting, recovering and storing waste for reuse, recycle or disposal (e.g. demolition debris and excavated materials, general refuse like aluminium cans.) Remove waste from the Site for sorting once generated if no suitable space can be identified. Allocate area for proper storage of construction materials to prevent contamination Minimize wastage through careful planning and avoiding over-purchase of construction materials 	✓	✓
 Store waste materials properly as follows: Avoid contamination by proper handling and storing waste Prevent erosion by covering waste Apply water spray on excavated materials Maintain and clean storage area regularly Sort and stockpile different materials at designated location to enhance reuse 	Р	√
 Apply for relevant waste disposal permits in accordance with the Waste Disposal Ordinance (Cap. 354), Waste Disposal (Charges for Disposal of Construction Waste) Regulation (Cap. 345) and the Land (Miscellaneous Provisions) Ordinance (Cap. 28), Dumping at Sea Ordinance (Cap. 466). 	√	✓
 Hire licensed waste disposal contractors for waste collection and removal. Dispose waste at licensed waste disposal facilities. 	✓	✓
 Implement trip-ticket system for recording the amount of waste generated, recycled and disposed, including chemical wastes 	✓	✓
 Reduce water content in wet spoil generated from piling work by mixing with dry materials. Only dispose treated spoil with less than 25% dry density to Public Fill Reception Facilities 	✓	✓

Dispose dry waste or waste with less than 70% water content by weight to landfill	✓	
Follow the Code of Practice on the Packaging, Labelling and Storage of Chemical Waste as follows:	√	✓
 Store chemical wastes with suitable containers. Seal and maintain the container to avoid leakage or spillage during storage, handling and transport 		
- Label chemical waste containers in both English and Chinese with instructions in accordance to		
Schedule 2 of the Waste Disposal (Chemical Waste) (General) Regulation - The container capacity should be smaller than 450 litres unless agreed by the EPD		
- The container capacity should be smaller than 450 littles unless agreed by the EPD		
Comply with the requirement of the chemical storage area:	Р	✓
- Store only chemical waste and label clearly the chemical characters of the waste		
- Have at least 3 sides enclosed and protected from rainfall with cover		
 Provide sufficient ventilation Have impermeable floor and has bunds to contain 110% of the capacity of the largest container or 		
20% of the total volume of the stored waste in the area, whichever is larger		
- Adequately spaced incompatible materials		
 Transfer used lubricants, waste oils and other chemicals to oil recycling companies, if possible, and empty oil drums for reuse or refill. No direct or indirect discharge is permitted 	✓	✓
 Hire licensed chemical waste disposal contractors for waste collection and removal. Dispose chemical waste at the approved Chemical Waste Treatment Centre at Tsing Yi or other licensed facility 	✓	✓
 Hire reputable waste collector to separately collect and dispose general refuse from other wastes. Cover the waste to prevent being blown away 	✓	✓
 The hauling of C&D materials shall follow established environmental mitigation measures as stated in Practice Note for Registered Contractors No. 17 "Control of Environmental Nuisance from Construction Sites" issued by the Buildings Department 	✓	✓
 Provide recycling bins for sorting out recyclables for collection by recycling companies. Non- recyclables should be removed to designated landfills every day by licensed collectors to prevent environmental and health nuisance. 	✓	✓
 Organize training and reminders to site staff on waste minimization through avoidance and reduction, reusing and recycling 	✓	✓
 Bentonite slurry which will not be reused shall be disposed of from the Site as soon as possible. Residual used dewatered bentonite slurry should be disposed to a public filling area and liquid bentonite slurry if mixed with inert fill material should be disposed to a public filling area. 	N/A	N/A
• If chemical wastes were to be produced at the construction site, the Contractor would be required to register with the EPD as a Chemical Waste Producer, and to follow the guidelines stated in the Code of Practice on the Packaging, Labelling and Storage of Chemical Wastes. Good quality containers compatible with the chemical wastes should be used, and incompatible chemicals should be stored separately. Appropriate labels should be securely attached on each chemical waste container indicating the corresponding chemical characteristics of the waste such as explosive, flammable, oxidizing, irritant, toxic, harmful, corrosive, etc. The Contractor shall use a licensed collector to transport the chemical wastes.	√	√
 The licensed collector shall deliver the waste to the Chemical Waste Treatment Centre at Tsing Yi, or other licensed facility, in accordance with the Waste Disposal (Chemical Waste) (General) Regulation 		
 Carry out weekly site inspection to check the implementation status of the recommended waste management measures. 	✓	✓
 The barging of C&DM for this Project shall use the existing Kai Tak Barging Facility (KTBF), or otherwise approved by the Director. 	N/A	N/A

Ecology – Recommended Mitigation Measures

Ecology Mitigation Measures during construction		ntation us
	KTSP	H/O
Erection of hoarding, fencing or provision of clear demarcation of work zone	✓	✓
 Designate areas for placement of equipment, building materials and wastes away from drainage channels 	✓	√

N/A

N/A

 Carry out weekly site inspection to check the implementation status and the effectiveness of the proposed mitigation measures 	√	√
andscape and Visual – Recommended Mitigation Measures		
Landscape and Visual Mitigation Measures during construction	Impleme Stat	
	KTSP	H/O
Construction Lighting Control	✓	N/A
- All security floodlights for construction sites should be equipped with adjustable shields, frosted diffusers and reflective covers, and be controlled to minimize light pollution and night-time glare to the visual sensitive receivers (VSRs).		
Temporary Landscape Treatments	✓	N/A
- Including vertical greening, pot planting and application of green roofing to site offices, Hydroseeding of site formation areas and short term greening of site boundaries and land not immediately developed.		
Decoration of Hoarding	✓	✓
- Erection of screen hoardings should be designed appropriately to be compatible with the existing urban context, either brightly and imaginatively or with visually unobtrusive design and colours where more appropriate.		
 All security floodlights for construction sites shall be equipped with adjustable shield, frosted diffusers and reflective covers, and be carefully controlled to minimize light pollution and night-time glare to nearby receivers 	✓	N/A
Site inspection should be undertaken once every two weeks.	✓	✓

Other - Recommended Mitigation Measures

relevant government department's approval in accordance with DEVB TC No.7/2015.

• Relevant environmental permits/licences should be posted at all vehicle entrances/exits.

- A new parkland area is created in the project development to be used for the implementation of compensatory tree planting to offset the net loss of key landscape resources. It is recommended that 340 trees be planted in this regard and a compensatory tree planting proposal outlining the locations of tree compensation will be submitted separately in seeking

Legend:

Implemented Not implemented Partially implemented

Compensatory Tree Planting

N/A Not applicable

Appendix J. Statistics on Environmental Complaints, Notification of Summons and Successful Prosecutions

Table J.1: Statistics on Environmental Complaints, Notifications of Summons and Successful Prosecutions

Reporting Period	Complaints	Notifications of Summons	Successful Prosecutions
This reporting period (Jul to Sep 2023)	2	0	0
From commencement date of construction to end of reporting month	31	0	0

Appendix K. Calibration Certificate

ALS Technichem (HK) Pty Ltd

ALS Laboratory Group

ANALYTICAL CHEMISTRY & TESTING SERVICES



SUB-CONTRACTING REPORT

CONTACT

: MR K.W. FAN

WORK ORDER

HK2247804

CLIENT

: ENVIROTECH SERVICES CO.

SUB-BATCH

: 1

ADDRESS

: RM 712, 7/F, MY LOFT 9 HOI WING ROAD,

DATE RECEIVED: 30-NOV-2022

TUEN MUN, N.T., HK

DATE OF ISSUE : 9-DEC-2022

PROJECT

NO. OF SAMPLES : 1

CLIENT ORDER

General Comments

- Sample(s) was/ were submitted by client. Sample(s) arrived laboratory in ambient condition. The result(s) related only to the
- Sample information (Project name, Sample ID, Sampling date/time, etc.) is provided by client.
- Result(s) of sample(s) is/are reported on as received basis, unless otherwise specified.
- Calibration was subcontracted to and analysed by Action-United Environmental Services & Consulting.

Signatories

This document has been signed by those names that appear on this report and are the authorised signatories

Signatories

Position

Richard Fung

Managing Director

This report supersedes any previous report(s) with the same work order number.

All pages of this report have been checked and approved for release.

ALS Technichem (HK) Pty Ltd Part of the ALS Laboratory Group WORK ORDER

: HK2247804

SUB-BATCH

CLIENT

: 1 : ENVIROTECH SERVICES CO.

: ---PROJECT



ALS Lab	Client's Sample ID	Sample Type	Sample Date	External Lab Report No.	
HK2247804-001	S/N: 235780	Equipments	30-Nov-2022	S/N: 235780	

Equipment Verification Report (TSP)

Equipment Calibrated:

Type:

Laser Dust monitor

Manufacturer:

Sibata LD - 3B

Serial No.

235780

Equipment Ref:

NA

Job Order

HK2247804

Standard Equipment:

Standard Equipment:

Higher Volume Sampler (TSP)

Location & Location ID:

AUES office (calibration room)

Equipment Ref:

HVS 018

Last Calibration Date:

13 September 2022

Equipment Verification Results:

Verification Date:

6 December 2022

Hour	Time	Mean Temp °C	Mean Pressure (hPa)	Concentration in ug/m³ (Standard Equipment)	Total Count (Calibrated Equipment)	Count/Minute (Total Count/min)
2hr01mins	09:37 ~ 11:38	17.1	1019.7	18.8	1451	12.0
2hr01mins	11:42 ~ 13:43	17.1	1019.7	20.7	1543	12.8
2hr01mins	13:48 ~ 15:49	17.1	1019.7	28.0	1605	13.3

Linear Regression of Y or X

Slope (K-factor):

1.8054 (µg/m³)/CPM

Correlation Coefficient (R)

0.9651

Date of Issue

7 December 2022

Remarks:

- 1. Strong Correlation (R>0.8)
- Factor 1.8054 (µg/m³)/CPM should be applied for TSP monitoring

*If R<0.5, repair or re-verification is required for the equipment

Operator :

Fai So

Signature:

Date:

7 December 2022

10

y = 1.8054x - 0.3341

 $R^2 = 0.9315$

15

OC Reviewer

Ben Tam

Signature

Date

30 25

20

15

10

0 .

Date: 7 December 2022

ALS Technichem (HK) Pty Ltd

ALS Laboratory Group

ANALYTICAL CHEMISTRY & TESTING SERVICES



SUB-CONTRACTING REPORT

CONTACT

: MR MAGNUM FAN

WORK ORDER

SUB-BATCH

HK2312358

CLIENT

: ENVIROTECH SERVICES CO.

ADDRESS

: RM 712, 7/F, MY LOFT 9 HOI WING ROAD,

DATE RECEIVED: 31-MAR-2023

TUEN MUN, N.T., HK

DATE OF ISSUE : 11-APR-2023

NO. OF SAMPLES : 1

PROJECT

CLIENT ORDER

General Comments

- Sample(s) was/ were submitted by client. Sample(s) arrived laboratory in ambient condition. The result(s) related only to the
- Sample information (Project name, Sample ID, Sampling date/time, etc.) is provided by client.
- Result(s) of sample(s) is/are reported on as received basis, unless otherwise specified.
- Calibration was subcontracted to and analysed by Envirotech Services Company

Signatories

This document has been signed by those names that appear on this report and are the authorised signatories

Signatories

Position

Richard Fung

Managing Director

WORK ORDER

: HK2312358

SUB-BATCH

CLIENT

: 1 : ENVIROTECH SERVICES CO.

PROJECT



ALS Lab	Client's Sample ID	Sample Type	Sample Date	External Lab Report No.	
HK2312358-001	Sibata (326285)	Equipments	18-Mar-2023	S/N: 326285	



Envirotech Services Co.

Rm. 712, 7/F My Loft, 9 Hoi Wing Road, Yuan Mun, H.K. Tel : 2560 8450 Fax : 2560 6553

Equipment Verification Report (TSP)

Equipment Calibrated:

Type:

Laser Dust Monitor

Manufacturer:

Sibata LD-3B

Serial No.:

326285

Equipment Ref.:

Job Order:

N/A

HK2311344

Standard Equipment

Standard Equipment:

High Volume Sampler (TSP)

Location & Location ID:

Envirotech Room (Calibration Room)

Equipment Ref.:

HVS 8162

Last Calibration Date:

28-Feb-2023

Equipment Verification Results:

Verification Date:

17 & 18 March 2023

Hour	Time	Mean Temp°C	Mean Pressure (hpa)	Concentration in µg/m ³ (Standard Equipment)	Total Count (Calibrated Equipment)	Count / Minute (Total Count/min)
1hr 00mins	1410-1510	24.2	1018.2	100	3910	65
1hr 00mins	0810-0910	22.2	1021.5	67	2218	37
1hr 00mins	1510-1610	25.0	1022.4	68	2350	39

Linear Regression of Y or X

Slope (K-factor):

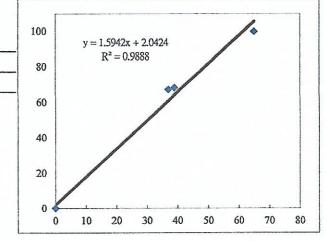
 $1.5942(\mu g/m^3)/CPM$

Correlation Coefficient (R):

0.9944

Date of Issue:

29-Mar-2023



Remarks:

- 1. Strong Correlation (>0.8)
- 2. Factor 1.5942 (µg/m³)/CPM should be applied for TSP monitoring

Operator:

P.F.Yeung

Signature

Date: 29 March 2023

QC Reviewer:

K.F.Ho

Signature

Date: 29 March 2023

^{*}If R<0.5, repair or verification is required for the equipment

ALS Technichem (HK) Pty Ltd

ALS Laboratory Group

ANALYTICAL CHEMISTRY & TESTING SERVICES



SUB-CONTRACTING REPORT

CONTACT

: MR K.W. FAN

WORK ORDER

HK2241670

CLIENT

: ENVIROTECH SERVICES CO.

TUEN MUN, N.T., HK

ADDRESS

PROJECT

: RM 712, 7/F, MY LOFT 9 HOI WING ROAD,

SUB-BATCH

DATE RECEIVED : 21-OCT-2022

DATE OF ISSUE : 1-NOV-2022

NO. OF SAMPLES : 1

CLIENT ORDER

General Comments

- Sample(s) was/ were submitted by client. Sample(s) arrived laboratory in ambient condition. The result(s) related only to the item(s) tested.
- Sample information (Project name, Sample ID, Sampling date/time, etc.) is provided by client.
- Result(s) of sample(s) is/are reported on as received basis, unless otherwise specified.
- Calibration was subcontracted to and analysed by Action-United Environmental Services & Consulting.

Signatories

This document has been signed by those names that appear on this report and are the authorised signatories

Signatories

Position

Richard Fung

Managing Director

This is the Final Report and supersedes any preliminary report with this batch number.

All pages of this report have been checked and approved for release

ALS Technichem (HK) Pty Ltd Part of the ALS Laboratory Group WORK ORDER SUB-BATCH

: HK2241670

: 1

CLIENT

: ENVIROTECH SERVICES CO.

PROJECT



ALS Lab	Client's Sample ID	Sample Type	Sample Date	External Lab Report No.	
HK2241670-001	S/N: 436553	Equipments	21-Oct-2022	S/N: 436553	

Equipment Verification Report (TSP)

Equipment Calibrated:

Type:

Laser Dust monitor

Manufacturer:

Sibata LD - 3B

Serial No.

436553

Equipment Ref:

NA

Job Order

HK2241670

Standard Equipment:

Standard Equipment:

Higher Volume Sampler (TSP)

Location & Location ID:

AUES office (calibration room)

Equipment Ref:

HVS 018

Last Calibration Date:

13 September 2022

Equipment Verification Results:

Verification Date:

25 October 2022

Hour	Time	Mean Temp °C	Mean Pressure (hPa)	Concentration in ug/m³ (Standard Equipment)	Total Count (Calibrated Equipment)	Count/Minute (Total Count/min)
2hr01mins	09:20 ~ 11:21	23.8	1018.2	33.7	2401	19.9
2hr02mins	11:23 ~ 13:25	23.8	1018.2	27.9	2303	18.9
2hr04mins	13:27 ~ 15:31	23.8	1018.2	43.6	2703	21.9

50

40 35

30

25 20

15

10

0

y = 1.7854x - 0.7811

 $R^2 = 0.9466$

20

Linear Regression of Y or X

Slope (K-factor):

1.7854 (µg/m³)/CPM

Correlation Coefficient (R)

0.9729

Date of Issue

26 October 2022

Remarks:

- 1. Strong Correlation (R>0.8)
- 2. Factor 1.7854 (µg/m³)/CPM should be applied for TSP monitoring

*If R<0.5, repair or re-verification is required for the equipment

QC Reviewer : Ben Tam Signature : Date : 26 October 2022



Sun Creation Engineering Limited

Calibration & Testing Laboratory

Certificate of Calibration 校正證書

Certificate No.: C230386

證書編號

Date of Receipt / 收件日期: 27 January 2023

ITEM TESTED / 送檢項目 (Job No. / 序引編號: IC23-0164)

Description / 儀器名稱

Precision Acoustic Calibrator

Manufacturer / 製造商

LARSON DAVIS

Model No. / 型號

CAL200

Serial No. / 編號

10227

Supplied By / 委託者

Envirotech Services Co.

Room 712, 7/F, My Loft, 9 Hoi Wing Road, Tuen Mun,

New Territories, Hong Kong

TEST CONDITIONS / 測試條件

Temperature / 溫度

 $(23 \pm 2)^{\circ}$ C

Relative Humidity / 相對濕度 :

 $(50 \pm 25)\%$

Line Voltage / 電壓 :

TEST SPECIFICATIONS / 測試規範

Calibration check

DATE OF TEST / 測試日期

28 January 2023

TEST RESULTS / 測試結果

The results apply to the particular unit-under-test only.

The results are detailed in the subsequent page(s).

The test equipment used for calibration are traceable to National Standards via:

- The Government of The Hong Kong Special Administrative Region Standard & Calibration Laboratory
- Agilent Technologies / Keysight Technologies
- Fluke Everett Service Center, USA

Tested By 測試

HT Wong

Assistant Engineer

Certified By

K C Lee Engineer Date of Issue

30 January 2023

核證

簽發日期

written approval of this laboratory. 本證書所載校正用之測試器材均可溯源至國際標準。局部複印本證書需先獲本實驗所書面批准。

Sun Creation Engineering Limited - Calibration & Testing Laboratory c/o 4/F, 1 Hing On Lane, Tuen Mun, New Territories, Hong Kong 輝創工程有限公司 - 校正及檢測實驗所

c/o 香港新界屯門興安里 -號四樓 Tel/電話: (852) 2927 2606

Fax/傳真: (852) 2744 8986

E-mail/電郵: callab(a) suncreation.com

The test equipment used for calibration is traceable to the National Standards as specified in this certificate. This certificate shall not be reproduced except in full, without the prior

Page 1 of 2 Website/細址-www.suncreation.com



Sun Creation Engineering Limited

Calibration & Testing Laboratory

Certificate of Calibration

校正證書

Certificate No.: C230386

證書編號

1. The unit-under-test (UUT) was allowed to stabilize in the laboratory for over 12 hours before the commencement of the test.

2. The results presented are the mean of 3 measurements at each calibration point.

3. Test equipment:

Equipment ID CL130 CL281 TST150A

<u>Description</u>

Universal Counter

Multifunction Acoustic Calibrator Measuring Amplifier Certificate No.

C223647 AV210017 C221750

4. Test procedure: MA100N.

Results:

5.1 Sound Level Accuracy

UUT	Measured Value	Uncertainty of Measured Value
Nominal Value	(dB)	(dB)
94 dB, 1 kHz	93.9	± 0.2
114 dB, 1 kHz	113.9	

5.2 Frequency Accuracy

deficy recuracy		
UUT Nominal Value	Measured Value	Uncertainty of Measured Value
(kHz)	(kHz)	(Hz)
1	1.000	± 1

Remark: The uncertainties are for a confidence probability of not less than 95 %.

Note:

Only the original copy or the laboratory's certified true copy is valid.

The values given in this Certificate only relate to the values measured at the time of the test and any uncertainties quoted will not include allowance for the equipment long term drift, variations with environment changes, vibration and shock during transportation, overloading, mis-handling, or the capability of any other laboratory to repeat the measurement. Sun Creation Engineering Limited shall not be liable for any loss or damage resulting from the use of the equipment.

The test equipment used for calibration is traceable to the National Standards as specified in this certificate. This certificate shall not be reproduced except in full, without the prior written approval of this laboratory.

本證書所載校正用之測試器材均可溯源至國際標準。局部複印本證書需先獲本實驗所書面批准。

Sun Creation Engineering Limited – Calibration & Testing Laboratory
c/o 4F, 1 Hing On Lane, Tuen Mun, New Territories, Hong Kong
輝創工程有限公司 - 校正及檢測實驗所
c/o 香港新界屯門與安里一號四樓
Tel/電話: (852) 2927 2606 Fax/傳真: (852) 2744 8986 E-mail/電郵: callab@suncreation.com



Sun Creation Engineering Limited

Calibration & Testing Laboratory

Certificate of Calibration 校正證書

Certificate No.:

C224774

證書編號

ITEM TESTED / 送檢項目 (Job No. / 序引編號: IC22-1518)

Date of Receipt / 收件日期: 1 August 2022

Description / 儀器名稱

Precision Acoustic Calibrator

Manufacturer / 製造商

LARSON DAVIS

Model No. / 型號

CAL200

Serial No. / 編號

16878

Supplied By / 委託者

Envirotech Services Co.

Room 712, 7/F, My Loft, 9 Hoi Wing Road, Tuen Mun,

New Territories, Hong Kong

TEST CONDITIONS / 測試條件

Temperature / 溫度 :

 $(23 \pm 2)^{\circ}$ C

Relative Humidity / 相對濕度 :

 $(50 \pm 25)\%$

Line Voltage / 電壓 :

TEST SPECIFICATIONS / 測試規範

Calibration check

DATE OF TEST / 測試日期

20 August 2022

TEST RESULTS / 測試結果

The results apply to the particular unit-under-test only.

The results do not exceed manufacturer's specification.

The results are detailed in the subsequent page(s).

The test equipment used for calibration are traceable to National Standards via:

- The Government of The Hong Kong Special Administrative Region Standard & Calibration Laboratory
- Agilent Technologies / Keysight Technologies
- Fluke Everett Service Center, USA

Tested By 測試

HT Wong

Assistant Engineer

Certified By

Engineer

Date of Issue 簽發日期

23 August 2022

核證

The test equipment used for calibration is traceable to the National Standards as specified in this certificate. This certificate shall not be reproduced except in full, without the prior written approval of this laboratory



Sun Creation Engineering Limited

Calibration & Testing Laboratory

Certificate of Calibration

Certificate No.:

C224774

Certificate No.

證書編號

校正證書

- The unit-under-test (UUT) was allowed to stabilize in the laboratory for over 12 hours before the commencement of the test.
- 2. The results presented are the mean of 3 measurements at each calibration point.
- 3. Test equipment:

Equipment ID CL130 CL281 TST150A

Description Universal Counter

Multifunction Acoustic Calibrator

C223647 AV210017 C221705 Measuring Amplifier

4. Test procedure: MA100N.

5. Results:

5.1 Sound Level Accuracy

UUT Nominal Value	Measured Value (dB)	Mfr's Spec. (dB)	Uncertainty of Measured Value (dB)
94 dB, 1 kHz	93.9	± 0.2	± 0.2
114 dB, 1 kHz	113.9		

Frequency Accuracy

UUT Nominal Value	Measured Value	Mfr's	Uncertainty of Measured Value	
(kHz)	(kHz)	Spec.	(Hz)	
1	1 000	1 kHz ± 1 %	± 1	

Remark: The uncertainties are for a confidence probability of not less than 95 %.

Note:

Only the original copy or the laboratory's certified true copy is valid.

The values given in this Certificate only relate to the values measured at the time of the test and any uncertainties quoted will not include allowance for the equipment long term drift, variations with environment changes, vibration and shock during transportation, overloading, mis-handling, or the capability of any other laboratory to repeat the measurement. Sun Creation Engineering Limited shall not be liable for any loss or damage resulting from the use of the equipment.

The test equipment used for calibration is traceable to the National Standards as specified in this certificate. This certificate shall not be reproduced except in full, without the prior written approval of this laboratory

本證書所載校正用之測試器材均可溯源至國際標準。局部複印本證書需先獲本實驗所書面批准。

Sun Creation Engineering Limited - Calibration & Testing Laboratory c/o 4/F, 1 Hing On Lane, Tuen Mun, New Territories, Hong Kong 輝創工程有限公司 - 校正及檢測實驗所 c/o 香港新界屯門與安里一號四樓 Tel/電話: (852) 2927 2606 Fax/傳真: (852) 2744 8986 E-mail/電郵: callab@suncreation.com

Certificate of Calibration

for

Description:

Sound Level Meter

Manufacturer:

RION

Type No.:

NL-52 (Serial No.: 00131627)

Microphone:

UC-59 (Serial No.: 04870)

Preamplifier:

NH-25 (Serial No.: 10403)

Submitted by:

Customer:

Envirotech Services Co.

Address:

Rm.113, 1/F., My Loft, 9 Hoi Wing Road,

Tuen Mun, Hong Kong

Upon receipt for calibration, the instrument was found to be:

☑ Within (31.5Hz – 8kHz)

☐ Outside

the allowable tolerance.

The test equipment used for calibration are traceable to National Standards via:

- The Government of The Hong Kong Special Administrative Region Standard & Calibration Laboratory

Date of receipt: 07 June 2023

Date of calibration: 08 June 2023

Date of NEXT calibration: 07 June 2024

Calibrated by:

Calibration Technician

Certified by:

Mr. Ng Yan Wa Laboratory Manager

Date of issue: 08 June 2023

Certificate No.: APJ23-029-CC001

(A+A) *L)? Page 1 of 4



1. Calibration Precaution:

- The unit-under-test (UUT) was allowed to stabilize in the laboratory for over 24 hours, and switched on to warm up for over 10 minutes before the commencement of the test.
- The results presented are the mean of 3 measurements at each calibration point.

2. Calibration Conditions:

Air Temperature:

22.5°C

Air Pressure:

1006 hPa

Relative Humidity:

64.5 %

3. Calibration Equipment:

Type

Serial No.

Calibration Report Number

Traceable to

Multifunction Calibrator

B&K 4226

2288467

AV220061

HOKLAS

4. Calibration Results

Sound Pressure Level

Reference Sound Pressure Level

Setting of Unit-under-test (UUT)		Applied value		UUT Reading,	IEC 61672 Class 1		
Range, dB	Freq. Wo	eighting	Time Weighting	Level, dB	Frequency, Hz	dB	Specification, dB
30-130	dBA	SPL	Fast	94	1000	94.0	±0.4

Linearity

Setting of Unit-under-test (UUT)			Applied value		UUT Reading,	IEC 61672 Class 1	
Range, dB	Freq. W	eighting	Time Weighting	Level, dB	Frequency, Hz	dB	Specification, dB
				94		94.0	Ref
30-130	dBA	SPL	Fast	104	1000	104.0	±0.3
				114		114.0	±0.3

Time Weighting

Setting of Unit-under-test (UUT)			Appl	ied value	UUT Reading,	IEC 61672 Class 1	
Range, dB	Freq. W	eighting	Time Weighting	Level, dB	Frequency, Hz	dB	Specification, dB
		an.	Fast	0.4	1000	94.0	Ref
30-130	dBA SPL	Slow	94	1000	94.0	±0.3	

Certificate No.: APJ23-029-CC001



E-mail: inquiry@aa-lab.com

Page 2 of 4

Homenage: http://www.aa-lab.com

Frequency Response

Linear Response

Setting of Unit-under-test (UUT)			Applied value		UUT Reading,	IEC 61672 Class 1
Range, dB	Freq. Weighting	Time Weighting	Level, dB	Frequency, Hz	dB	Specification, dB
				31.5	93.9	±2.0
				63	93.9	±1.5
				125	94.0	±1.5
				250	94.0	±1.4
30-130	dB SPL	Fast	94	500	94.0	±1.4
				1000	94.0	Ref.
				2000	93.9	±1.6
				4000	94.0	±1.6
				8000	92.2	+2.1; -3.1

A-weighting

Setting of Unit-under-test (UUT)			Applied value		UUT Reading,	IEC 61672 Class 1	
Range, dB	Freq. W	eighting	Time Weighting	Level, dB	Frequency, Hz	dB	Specification, dB
					31.5	54.4	-39.4 ±2.0
					63	67.7	-26.2 ±1.5
					125	77.9	-16.1 ±1.5
					250	85.3	-8.6 ± 1.4
30-130	dBA	SPL	Fast	94	500	90.7	-3.2 ±1.4
					1000	94.0	Ref
					2000	95.1	+1.2 ±1.6
					4000	95.0	+1.0 ±1.6
1, ", ", 1					8000	91.2	-1.1+2.1; -3.1

C-weighting

Setting of Unit-under-test (UUT)			Applied value		UUT Reading,	IEC 61672 Class 1	
Range, dB	Freq. W	eighting	Time Weighting	Level, dB	Frequency, Hz	dB	Specification, dB
					31.5	90.8	-3.0 ±2.0
					63	93.1	-0.8 ±1.5
					125	93.8	-0.2 ±1.5
					250	93.9	-0.0 ±1.4
30-130	dBC	SPL	Fast	94	500	94.0	-0.0 ± 1.4
					1000	94.0	Ref
= = =					2000	93.7	-0.2 ±1.6
					4000	93.2	-0.8 ± 1.6
					8000	89.3	-3.0 +2.1: -3.1

Certificate No.: APJ23-029-CC001



Page 3 of 4

Homepage: http://www.aa-lab.com



5. Calibration Results Applied

The results apply to the particular unit-under-test only. All calibration points are within manufacture's specification as IEC 61672 Class 1.

Uncertainties of Applied Value:

94 dB	31.5 Hz	± 0.05
	63 Hz	± 0.05
	125 Hz	± 0.05
	250 Hz	± 0.05
- 5	500 Hz	± 0.05
	1000 Hz	± 0.05
- 114	2000 Hz	± 0.05
	4000 Hz	± 0.05
	8000 Hz	± 0.10
104 dB	1000 Hz	± 0.05
114 dB	1000 Hz	± 0.05

The uncertainties are evaluated for a 95% confidence level.

Note:

The values given in this certification only related to the values measured at the time of the calibration and any uncertainties quoted will not allow for the equipment long-term drift, variations with environmental changes, vibration and shock during transportation, overloading, mis-handling, or the capability of any other laboratory to repeat the calibration. (A+A)*L shall not be liable for any loss or damage resulting from the use of the equipment.

TO AR TESTING LABORATION (A+A) *L

E-mail: inquiry@aa-lab.com

Page 4 of 4

Homenage: http://www.aa-lab.com

Appendix L. Complaint Investigation Report



Complaint Investigation Report

RECEIPT OF COMPLAINT Ref: COM_0030 Date: 18 July 2023 Time: 14:40 From: public complaint referred by EPD (EPD Ref.: K19/RE/00016718-23) Via: email by contractor representative Contact no.: COMPLAINANT Name: Address: Contact no.: DETAILS OF COMPLAINT Date:

12 July 2023

Time:

Parameter:* Dust Water Other (specify):

Description:

- Complaint of construction dust arising from ground breaking work in the construction site of the Sports Park.
- Please ensure the work fulfil the relevant environmental legislations and their subsidiary regulations.
- Please take necessary environmental measures to minimize the environmental nuisance arising from the construction site.

INVESTIGATION RESULT & RESPONSE

ET, IEC and SOR notified on: 18 July 2023 Investigation conducted on: 18 July 2023

Result of investigation:

Complaint investigation was carried out with the contractor on 19 July 2023, the results of investigation were summarized as following:

According to the contractor information, ground breaking was found in the area near N4 gate. Dust suppression measures had been properly implemented during ground breaking works. (Photo 1). Further enhancement had been carried out to prevent possible environmental nuisance included:

- Water truck had been working continuously around all haul road within the site (Photo 2)
- Water misting cannon had been installed to wet the area which water trucks cannot reach (Photo 3)

ET and contractor carried out regular site inspections at Kai Tak Sports Park on 19 July 2023. (Photo 4) Construction dust mitigation measures recommended in EIA's Environmental Mitigation Implementation Schedule were generally implemented during the time of inspection.

In conclusion, construction dust mitigation measures at the Kai Tak Sports Park have been implemented and maintained. All construction works carried out have been fulfilling the relevant environmental legislations and their subsidiary regulations during the concerned period.



RECOMMENDATIONS / MITIGATION MEASURES / ACTIONS

Environmental mitigation measures have been maintained as follow:

- 1. Dust suppression measures (i.e. Water spraying) had been implemented during ground breaking works (Photo 1).
- 2. Water truck had been working continuously around all haul road within the site (Photo 2).
- 3. Water misting cannon had been installed to wet the area which water trucks cannot reach (Photo 3).
- 4. Implementation of construction dust mitigation measures recommended in EIA's Environmental Mitigation Implementation Schedule.

Selle dale.			
Prepared by:	Sunny Chan	Title:	Environmental Team Leader
Signature:	Sumy Chan	Date:	21 July 2023

Attachment:	
1. Photo Records of Environmental Measure Implemented	

Environmental Measure Implemented:



Photo 1: Water spraying had been implemented during ground breaking works.



Photo 2: Water truck had been working continuously around all haul road within the site.



Photo 3: Water misting cannon had been installed to wet the area which water trucks cannot reach.




Photo 4: Water spraying was observed during regular site inspection on 19 July 2023. (site area at POS N(E))

Complaint Investigation Report

RECEIPT OF COMPLAINT Ref: COM 0031 Date: 22 August 2023 16:58 Time: From: Public complaint referred by District Officer (Kowloon City) Via: email by CSTB Contact no .: COMPLAINANT Name: Property Management of Grand Waterfront Address: 2262 2068 Contact no.: DETAILS OF COMPLAINT Date: 20 July 2023 (date of complaint letter) Time: Parameter:* **Dust** Noise Water Other (specify):

Description:

- Complaint of nearby construction noise during night time and public holiday arising from Kai Tak Sports Park, with continuous noise nuisance.
- To arrange the construction works in daytime and avoid night time and holiday time to avoid noise nuisance to nearby residents.

INVESTIGATION RESULT & RESPONSE

ET, IEC and SOR notified on: 22 August 2023 Investigation conducted on: 29 August 2023

Result of investigation:

Complaint investigation was carried out with the contractor and CSTB on 29 August 2023, the results of investigation were summarized as following:

According to the contractor and CSTB information, there are other nearby construction sites which also have night time construction activities. Contractor and CSTB had contacted the Manager of Grand Waterfront on 23 and 29 Aug 2023 to identify the location, time and date of the noise source, however, the complainant were unable to provide more details for investigation.

In order to address the Complainant's concern, contractor had clarified to the Complainant that their construction works are fully complying with the latest requirement in Construction Noise Permit and the last night works, delivery of Truss, on 2 July 2023 was well informed to Grand Waterfront Management Office before carrying out. (Photo 4)

The CNP for the construction works at southern site (site area closest to the Grand Waterfront) effective in July 2023 is attached for information. (Photos 5a and 5b)

Further enhancement had been carried out to prevent possible environmental nuisance included:

- 1. Permit to work system is implemented to ensure all works during restricted hours are under control and complied with Construction Noise Permit. (Photo 3)
- 2. To prevent noise nuisance to the public in the future, contractor will schedule their construction works away from night time and holiday time as far as possible.

In conclusion, construction noise mitigation measures at the Kai Tak Sports Park have been implemented and maintained. All construction works carried out have been fulfilling the relevant environmental legislations and their subsidiary regulations during the concerned period.



RECOMMENDATIONS / MITIGATION MEASURES / ACTIONS

Environmental mitigation measures have been maintained as follow:

- 1. All subcontractors are reminded to read and follow the latest Construction Noise Permit Requirement. (Photo 1).
- 2. The latest Construction Noise Permit has been provided to subcontractor for their perusal. (Photo 2).
- 3. Permit to work system is implemented to ensure all works during restricted hours are under control and complied with Construction Noise Permit. (Photo 3).
- 4. The last Truss Delivery works during night time had been completed on 2 July 2023, and email has been issued to Grand Waterfront Management Office in advance to notify our upcoming night works. (Photo 4)
- 5. Implementation of construction noise mitigation measures recommended in EIA's Environmental Mitigation Implementation Schedule.

	1						
Prepared by:	Sunny Chan	Title:	Environmental Team Leader				
Signature:	Sumy Chan	Date:	1 September 2023				

Attachment:	
1. Photo Records of Environmental Measure Implemented	

Environmental Measure Implemented:



Photo 1: All subcontractors are reminded to read and follow the latest Construction Noise Permit Requirement..



備忘錄

致 : 各分判商 日 期 : 08/08/2023

由 : 錘展煒 工程編號: KT201901

地 盤: 啟德體育園項目 檔案編號: S26212/KT201901-Y03/CWC/SYY

有關南區建築噪音許可證更新事宜

環境保護署已於 2023 年 08 月 08 日更新南區建築噪音許可證,並於 2023 年 08 月 24 日 晚上 7 時正起生效,有效至 2023 年 11 月 23 日晚上 12 時正。現特意提醒 貴司必須嚴格遵 守有關要求,尤其注意必須遵守機動設備之組合以及許可建築工程所包括之範圍。

為確保 貴司遵守相關要求,如 貴司當於假日工作,請於星期三或前向 我司工地總管提交假日工作許可證,於假日工作許可證當填寫施工日期、公司名稱、當天工作之員工姓名及職位、負責人姓名及電話、施工位置及工作、施工時使用之機械及其數量。在遞交申請表後,需前往環保部參加噪音許可證專題訓練,且簽署表示遵守許可證內條款。 我司工地總管、環保部及管理層會檢查當日施工活動有否抵觸建築噪音許可證內的條款及按工地實際需要作出審批,而已審批假日工作許可證會存放於工地出入口更亭內,於施工當日只容許已獲批分判商員工進入工地,未獲批准之員工將禁止進入工地。

請 責司務必提醒所有工地人員切實遵守《噪音管制條例》,並確保進行的工序、所使 用機動設備類形、數量及其使用位置符合建築噪音許可證內的條款。根據分判合約附錄《分

Photo 2: The latest Construction Noise Permit has been provided to subcontractor for their perusal.

		H-T-ILDI -31	證 - 員工名單	
工地名稱:	政德燈	育園	工地編號	KT201901
假日施工日期:	2023年7	月ン日		
公司名稱	員工姓名	職	位	施工理由、工程性質及施工位置(例如:樓層或座數
TTE	葉浩文	工人		趕工,MS 場内
	徐景慈	工人		趕工,MS 場内
	楊文輝	工人		趕工,MS 場内
	曾昭君	工人		趕工,MS 場内
	享的光年加生	工人		趋工,MS 場内
	蘇志豪	工人		趕工,MS 場内
	郝民	工人		趕工,MS 場内
	房國華	工人		趕工,MS 場內
	林志雄	工人		趕工,MS 場内
	何曉冬	工人		煌工,MS 場内
	符偉	工人		趕工,MS 場內
-	梁亞錦	工人		煌工,MS 場内
	梁家聲	工人		趕工,MS 場内
	郭冬波	工人		趕工,MS 場内
	鐘海倫	工人		煙工,MS 場内
	- 吳亞澤	工人		趕工,MS 場内
	李偉倫	工人		趕工,MS 場內
	陳添雄	工人		趋工,MS 場內
	王炳有	工人		趕工,MS 場內
	吳貴賢	工人		趕工,MS 場内
	方俊勤	人工		趋工,MS 場内
	李亞銓	人工		趕工,MS 場內
	陳金喜	人工		趣工,MS 場內
200	辛凱文	工人		趕工,MS 場内

Photo 3: Permit to work system is implemented to ensure all works during restricted hours are under control and complied with Construction Noise Permit.

From: Billy C Ko/Environmental/Sites/Hiphing

To: Grandwaterfront@wb.com.hk,

Cc: Chris ML Poon/Site Agent/Sites/Hiphing@HIPHING.

HH KT201901 Environmental@Hiphing

Date: 29/06/2023 17:48

Subject: KTSP - Advance Notification of Night Time Works (Truss Delivery)

Archive: This message is being viewed in an archive.

Dear Sir/Madam,

Please be informed that there will be a shipment of Truss Elements at our port on coming Sunday 2/7/2023, detail is as follows:

Date: 2/7/2023 Time: 00:00 - 07:00

We apologize for the potential inconvenience incurred in advance. We will ensure that the work to be carried out and finished as quickly as possible and we will adopt noise mitigation measures to minimize the noise nuisance from the works.

Please do not hesitate to contact the undersigned or our site agent Mr. Poon at 90459178 if there is any concern.

Thanks and regards,

Billy Ko

Senior Environmental Engineer

Hip Hing Construction Co., Ltd.

Tel: (852) 6378 6068

➤ The last Truss Delivery works during night time had been completed on 2 Jul 2023, and we have emailed Grand Waterfront Management Office in advance to notify our upcoming night works.

Photo 4: The last Truss Delivery works during night time had been completed on 2 Jul 2023, and email has been issued to Grand Waterfront Management Office in advance to notify our upcoming night works.



FORM 3 NOISE CONTROL ORDINANCE (Chapter 400) SECTION 8(9)

[reg.5(a)]

CONSTRUCTION NOISE PERMIT FOR THE USE OF POWERED MECHANICAL EQUIPMENT FOR THE PURPOSE OF CARRYING OUT CONSTRUCTION WORK OTHER THAN PERCUSSIVE PILING AND/OR THE CARRYING OUT OF PRESCRIBED CONSTRUCTION WORK

ON	ST	RUCTION NOISE PERMIT	NO. GW-RE0425-23		
o :	н	P HING ENGINEERING COMP	ANY LIMITED		
owere rescri	ed r	nechanical equipment for the purpo construction work, subject to the c	coordance with section 8 of the Noise Cose of carrying out construction work conditions set out below. The carrying ing cancelled and in a prosecution for an	other than percussive piling and/or out of construction work otherwise	the carrying out of
			CONDITIONS		
			nanical equipment and/or prescribed con Tak Sports Park (South), Kai Tak, K		
				Lot No.:	
C	onst	ruction work may be carried out is d	f the area within which the powered med elineated on the attached plan which for		
. *	PA	RT/WHOLE of the site falls * WITH	IN/OUTSIDE a designated area.		
. P	owe	ered Mechanical Equipment			
a.		Items of powered mechanical equipm	nent which may be used inside the site be	oundary:	
		Identification code of item of powered mechanical equipment (if applicable)		n of item of mical equipment	No. of units
			Refer to attached sheet		
b.	. '	Validity of the construction noise per	mit for the use of the powered mechanic	al equipment:	
		Date and time of commencement:	24 May 2023	at 0000 hours	
			s on general holiday (including Sunday)		
		being a general holiday [but not powered mechanical equipment is a	e condition 3.d.1. below for the opera llowed].	ating hours within which the us	e of the above listed
1		This part of the permit expires on :	23 August 2023	at 2400 hours	
c			Authority, of each item of powered meconstruction site and made available for		is construction noise
d	1.	Other conditions imposed on the use	of the powered mechanical equipment:		360
		Refer to attached sheet.			
				. E	
			W 10		
EPI	076	A(s)	-1-		
			8		



